5KP-HRA Series











Agency Approvals

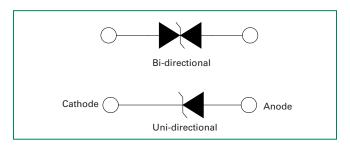
AGENCY	AGENCY FILE NUMBER
71 2	E230531

Maximum Ratings and Thermal Characteristics (T_a=25°C unless otherwise noted)

Parameter	Symbol	Value	Unit
Peak Pulse Power Dissipation by 10/1000µs Test Waveform (Fig.2) (Note 1)	P _{PPM}	5000	W
Steady State Power Dissipation on Infinite Heat Sink at T _L =75°C	P _D	8.0	W
Peak Forward Surge Current, 8.3ms Single Half Sine Wave Unidirectional Only (Note 2)	I _{FSM}	400	А
Maximum Instantaneous Forward Voltage at 100A for Unidirectional Only (Note 3)	V _F	3.5/5.0	V
Operating Junction and Storage Temperature Range	T _J , T _{STG}	-55 to 175	°C
Typical Thermal Resistance Junction to Lead	R _{uJL}	8.0	°C/W
Typical Thermal Resistance Junction to Ambient	R _{uJA}	40	°C/W

- 1. Non-repetitive current pulse, per Fig. 4 and derated above T, (initial) =25°C per Fig. 3.
- 2. Measured on 8.3ms single half sine wave or equivalent square wave, duty cycle=4 per minute maximum
- 3. $V_{\rm F}$ < 3.5V for single die parts and $V_{\rm F}$ < 5.0V for stacked-die parts

Functional Diagram



© 2016 Littelfuse, Inc. Specifications are subject to change without notice Revised: 09/10/16

Description

The 5KP-HRA High Reliability Series is designed specifically to protect sensitive electronic equipment from voltage transients induced by lightning and other transient voltage events.

Features

- 5000W peak pulse capability at 10/1000µs waveform, repetition rate (duty cycles):0.01%
- Glass passivated chip junction in P600 package
- Fast response time: typically less than 1.0ps from 0 Volts to BV min
- Excellent clamping capability
- Typical failure mode is short from over-specified voltage or current
- Whisker test is conducted based on JEDEC JESD201A per its table 4a and 4c
- IEC-61000-4-2 ESD 30kV(Air), 30kV (Contact)
- ESD protection of data lines in accordance with IEC 61000-4-2
- EFT protection of data lines in accordance with IEC 61000-4-4
- Low incremental surge resistance

- ulletTypical I_R less than 2 μ A when V_{BR} min>12V
- High temperature to reflow soldering guaranteed: 260°C/10sec / 0.375", (9.5mm) lead length, 5 lbs., (2.3kg) tension
- V_{BR} @ T_J= V_{BR}@25°C x (1+ αT x (T, - 25)) (a T:Temperature Coefficient, typical value is 0.1%)
- Plastic package is flammability rated V-0 per Underwriters Laboratories
- Lead-free matte tin plated package
- Halogen free and RoHS compliant
- Pb-free E3 means 2nd level interconnect is Pb-free and the terminal finish material is tin(Sn) (IPC/JEDEC J-STD-609A.01)

Applications

TVS devices are ideal for the protection of I/O interfaces, V_{cc} bus and other vulnerable circuits used in telecom, computer, industrial and consumer electronic applications.

TVS Diodes Axial Leaded – 5000W > 5KP-HRA series

Electrical Characteristics (T_A=25°C unless otherwise noted)

Part Number (Uni)	Part Number (Bi)	Reverse Stand off Voltage V _R (Volts)	Breakdown Voltage V _{BR} (Volts) @ I _T		Test Current I _T (mA)	Maximum Clamping Voltage V _C @ I _{PP}	Maximum Peak Pulse Current I _{PP}	Maximum Reverse Leakage I _R @ V _R	Agency Approval
		(10110)	MIN	MAX	(ITIA)	ິ(V) ^{' '}	(A)	(µ A)	
5KP5.0A-HRA	5KP5.0CA-HRA	5.0	6.40	7.00	50	9.2	554.3	5000	X
5KP6.0A-HRA	5KP6.0CA-HRA	6.0	6.67	7.37	50	10.3	495.1	5000	X
5KP6.5A-HRA	5KP6.5CA-HRA	6.5	7.22	7.98	50	11.2	455.4	2000	X
5KP7.0A-HRA	5KP7.0CA-HRA	7.0	7.78	8.60	50	12.0	425.0	1000	X
5KP7.5A-HRA	5KP7.5CA-HRA	7.5	8.33	9.21	5	12.9	395.3	250	X
5KP8.0A-HRA	5KP8.0CA-HRA	8.0	8.89	9.83	5	13.6	375.0	150	X
5KP8.5A-HRA	5KP8.5CA-HRA	8.5	9.44	10.40	5	14.4	354.2	50	X
5KP9.0A-HRA	5KP9.0CA-HRA	9.0	10.00	11.10	5	15.4	331.2	20	X
5KP10A-HRA	5KP10CA-HRA	10.0	11.10	12.30	5	17.0	300.0	15	X
5KP11A-HRA	5KP11CA-HRA	11.0	12.20	13.50	5	18.2	280.2	2	X
5KP12A-HRA	5KP12CA-HRA	12.0	13.30	14.70	5	19.9	256.3	2	X
5KP13A-HRA	5KP13CA-HRA	13.0	14.40	15.90	5	21.5	237.2	2	X
5KP14A-HRA	5KP14CA-HRA	14.0	15.60	17.20	5	23.2	219.8	2	X
5KP15A-HRA	5KP15CA-HRA	15.0	16.70	18.50	5	24.4	209.0	2	X
5KP16A-HRA	5KP16CA-HRA	16.0	17.80	19.70	5	26.0	196.2	2	X
5KP17A-HRA	5KP17CA-HRA	17.0	18.90	20.90	5	27.6	184.8	2	X
5KP18A-HRA	5KP18CA-HRA	18.0	20.00	22.10	5	29.2	174.7	2	X
5KP20A-HRA	5KP20CA-HRA	20.0	22.20	24.50	5	32.4	157.4	2	X
5KP22A-HRA	5KP22CA-HRA	22.0	24.00	26.90	5	35.5	143.7	2	X
5KP24A-HRA	5KP24CA-HRA	24.0	26.70	29.50	5	38.9	131.1	2	X
5KP26A-HRA	5KP26CA-HRA	26.0	28.90	31.90	5	42.1	121.1	2	X
5KP28A-HRA	5KP28CA-HRA	28.0	31.10	34.40	5	45.4	112.3	2	X
5KP30A-HRA	5KP30CA-HRA	30.0	33.30	36.80	5	48.4	105.4	2	X
5KP33A-HRA	5KP33CA-HRA	33.0	36.70	40.60	5	53.3	95.7	2	X
5KP36A-HRA	5KP36CA-HRA	36.0	40.00	44.20	5	58.1	87.8	2	X
5KP40A-HRA	5KP40CA-HRA	40.0	44.40	49.10			79.1	2	X
5KP43A-HRA	5KP43CA-HRA	43.0	47.80	52.80	5	69.4	73.5	2	X
5KP45A-HRA	5KP45CA-HRA	45.0	50.00	55.30	5	72.7	70.2	2	X
5KP48A-HRA	5KP48CA-HRA	48.0	53.30	58.90	5	77.4	65.9	2	X
5KP51A-HRA	5KP51CA-HRA	51.0	56.70	62.70	5	82.4	61.9	2	X
5KP54A-HRA	5KP54CA-HRA	54.0	60.00	66.30	5	87.1	58.6	2	X
5KP58A-HRA	5KP58CA-HRA	58.0	64.40	71.20	5	93.6	54.5	2	X
5KP60A-HRA	5KP60CA-HRA	60.0	66.70	73.70	5	96.8	52.7	2	X
5KP64A-HRA	5KP64CA-HRA	64.0	71.10	78.60	5	103.0	49.5	2	X
5KP70A-HRA	5KP70CA-HRA	70.0	77.80	86.00	5	113.0	45.1	2	X
5KP75A-HRA 5KP78A-HRA	5KP75CA-HRA	75.0	83.30	92.10	5	121.0	42.1	2	X
	5KP78CA-HRA	78.0	86.70	95.80	5	126.0	40.5		1
5KP85A-HRA	5KP85CA-HRA	85.0	94.40	104.00	5	137.0	37.2	2	X
5KP90A-HRA 5KP100A-HRA	5KP90CA-HRA	90.0	100.00	111.00		146.0	34.9		+
5KP100A-HRA	5KP100CA-HRA 5KP110CA-HRA	100.0	122.00	123.00 135.00	5	162.0 177.0	31.5 28.8	2	X
			133.00	i					+
5KP120A-HRA		120.0		147.00	5	193.0	26.4	2	X
5KP130A-HRA		130.0	144.00	159.00	5	209.0	24.4	2	X
5KP150A-HRA		150.0	167.00	185.00	5	243.0	21.0	2	X
5KP160A-HRA		160.0	178.00	197.00	†	259.0	19.7		†
5KP170A-HRA 5KP180A-HRA		170.0 180.0	189.00 200.00	209.00	5	275.0 292.0	18.5 17.5	2	X
		i		i	 		<u> </u>		
5KP190A-HRA 5KP200A-HRA		190.0	211.00 222.00	233.00	5	310.0 329.2	16.5 15.5	2	X
5KP200A-HRA 5KP210A-HRA		210.0	233.00	258.00	5	349.5	14.6	2	X
JINI Z IVA-HINA	JAN ZIOCA-HINA	Z 1U.U	200.00	200.00	į :	J47.U	14.0		^

Note:

^{1.} For bidirectional type having $V_{\rm R}$ of 10 volts and less, the $I_{\rm R}$ limit is double.

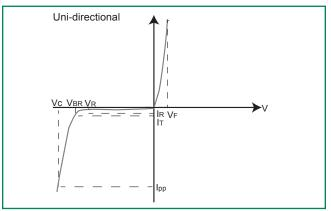


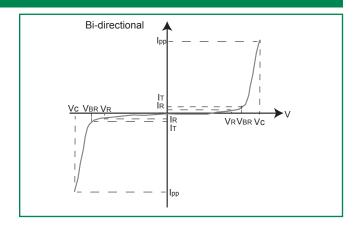
Screen Process

100% Vision Inspection	MIL-STD-750 method 2074
100% High Temperature Storage Life (168hrs,175°C)	MIL-STD-750 method 1031
100% Temperature Cycle Test (-55 to 150°C, 20 cycles, dwell time 15 min)	MIL-STD-750 method 1051
100% Surge Test (2x)	MIL-STD-750 method 4066
100% HTRB 150°C Bias=VR(80% breakdown voltage, 96hrs, and each direction at 96 hrs for Bi-directional products)	MIL-STD-750 method 1038
Final Electrical Test(100% 3 sigma limit, 100% dynamic test and PAT limit)	MIL-STD-750 method 4016.4021.4011

Note: Up-screen program can be specified by customer's request via contacting Littelfuse service

I-V Curve Characteristics





- $\mathbf{P}_{_{\mathbf{PPM}}}$ Peak Pulse Power Dissipation Max power dissipation
- **V**_s **Stand-off Voltage** Maximum voltage that can be applied to the TVS without operation
- Vs. Breakdown Voltage Maximum voltage that flows though the TVS at a specified test current (I,)
- V_c Clamping Voltage Peak voltage measured across the TVS at a specified Ippm (peak impulse current)
- I, Reverse Leakage Current -- Current measured at V,
- **V**_F Forward Voltage Drop for Uni-directional

Ratings and Characteristic Curves (T_A=25°C unless otherwise noted)

Figure 1 - TVS Transients Clamping Waveform

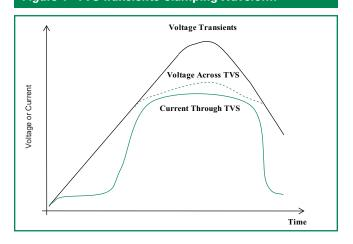


Figure 2 - Peak Pulse Power Rating Curve

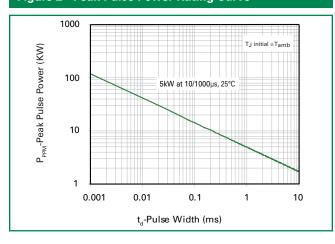




Figure 3 - Peak Pulse Power Derating Curve

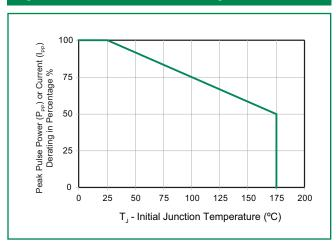


Figure 4 - Pulse Waveform

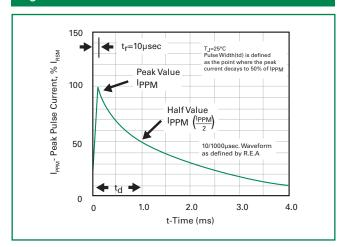


Figure 5 - Typical Junction Capacitance

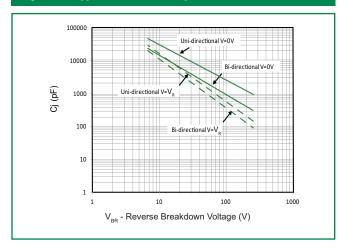


Figure 6 - Typical Transient Thermal Impedance

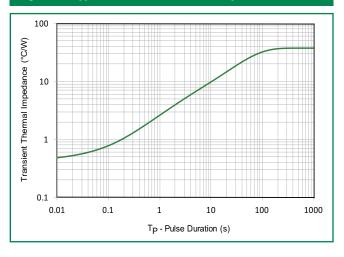


Figure 7 - Maximum Non-Repetitive Peak Forward Surge Current Uni-Directional Only

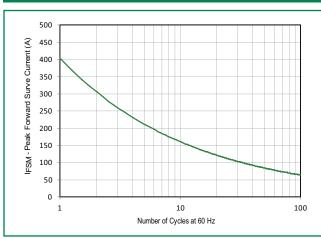
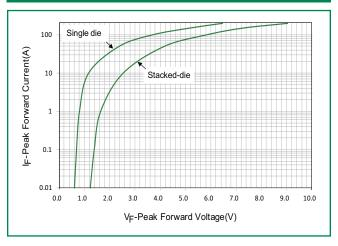


Figure 8 - Peak Forward Voltage Drop vs Peak Forward Current (Typical Values)





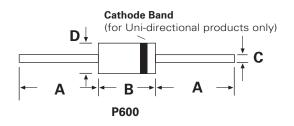
Physical Specifications

Weight	0.07oz., 2.1g
Case	P600 molded plastic body over passivated junction.
Polarity	Color band denotes the cathode except Bipolar.
Terminal	Matte Tin axial leads, solderable per JESD22-B102.

Environmental Specifications


High Temp. Storage	JESD22-A103
HTRB	JESD22-A108
Temperature Cycling	JESD22-A104
H3TRB	JESD22-A101
RSH	JESD22-B106

Dimensions

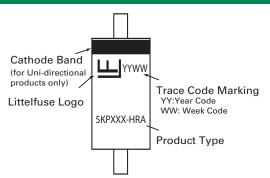


Dimensions	Inc	hes	Millimeters						
Dimensions	Min	Max	Min	Max					
А	1.000	-	25.40	-					
В	0.340	0.360	8.60	9.10					
С	0.048	0.052	1.22	1.32					
D	0.340	0.360	8.60	9.10					

Part Numbering System



Part Marking System

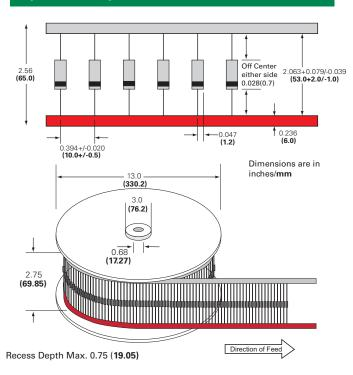


Packing Options

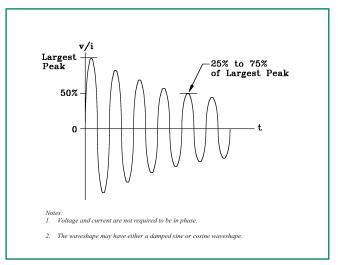
Part Number	Component Package	Quantity	Packaging Option	Packaging Specification				
5KPxxxXX-HRA	P600	800	Tape & Reel	EIA STD RS-296				



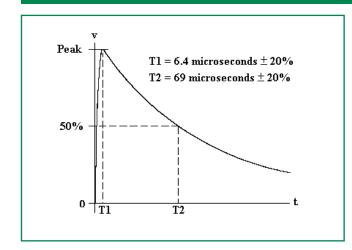
Tape and Reel Specification

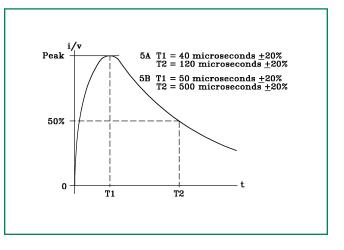


RTCA/DO-160G Wave 3



RTCA/DO-160G Wave 4 and Wave 5





TVS Diodes Axial Leaded – 5000W > 5KP-HRA series



Pin Injection	Protection Per	RTCA/DO-160G
I III IIIIGGUIOII	I I O LEGGLIO II I EI	

					25C				70C							120C						
Part	Part	Wave			Wave §		Wave		Wave 4	1	Wav		Wave			Wave 5a						
Number	Number	3		5.4/69u			40/120		3		3.4/69u	·		20us)	3		.4/69u			20us)		
(Uni)	(Bi)	L5	L3	L4	L5	L3	L4	L5	L5	L3	L4	L5	L3	L4	L5	L3	L4	L5	L3	L4		
		128A	60A	150A	320A	300A	750A	1600A	128A	60A	150A	320A	300A	750A	128A	60A	150A	320A	300A	750A		
5KP5.0A-HRA	5KP5.0CA-HRA	pass	pass	pass	pass	pass	pass	pass	pass	pass	pass	pass	pass	pass	pass	pass	pass	pass	pass	pass		
5KP6.0A-HRA	5KP6.0CA-HRA	pass	pass	pass	pass	pass	pass	pass	pass	pass	pass	pass	pass	pass	pass	pass	pass	pass	pass	pass		
5KP6.5A-HRA	5KP6.5CA-HRA	pass	pass	pass	pass	pass	pass	pass	pass	pass	pass	pass	pass	pass	pass	pass	pass	pass	pass	pass		
5KP7.0A-HRA	5KP7.0CA-HRA	pass	pass	pass	pass	pass	pass	pass	pass	pass	pass	pass	pass	pass	pass	pass	pass	pass	pass	pass		
5KP7.5A-HRA	5KP7.5CA-HRA	pass	pass	pass	pass	pass	pass	-	pass	pass	pass	pass	pass	pass	pass	pass	pass	pass	pass	pass		
5KP8.0A-HRA	5KP8.0CA-HRA	pass	pass	pass	pass	pass	pass	-	pass	pass	pass	pass	pass	pass	pass	pass	pass	pass	pass	pass		
5KP8.5A-HRA	5KP8.5CA-HRA	pass	pass	pass	pass	pass	pass	-	pass	pass	pass	pass	pass	pass	pass	pass	pass	pass	pass	pass		
5KP9.0A-HRA	5KP9.0CA-HRA	pass	pass	pass	pass	pass	pass	-	pass	pass	pass	pass	pass	pass	pass	pass	pass	pass	pass	pass		
5KP10A-HRA	5KP10CA-HRA	pass	pass	pass	pass	pass	pass	-	pass	pass	pass	pass	pass	pass	pass	pass	pass	pass	pass	pass		
5KP11A-HRA	5KP11CA-HRA	pass	pass	pass	pass	pass	pass	-	pass	pass	pass	pass	pass	pass	pass	pass	pass	pass	pass	pass		
5KP12A-HRA	5KP12CA-HRA	pass	pass	pass	pass	pass	pass	-	pass	pass	pass	pass	pass	pass	pass	pass	pass	pass	pass	-		
5KP13A-HRA	5KP13CA-HRA	pass	pass	pass	pass	pass	pass	-	pass	pass	pass	pass	pass	pass	pass	pass	pass	pass	pass	-		
5KP14A-HRA	5KP14CA-HRA	pass	pass	pass	pass	pass	pass	-	pass	pass	pass	pass	pass	pass	pass	pass	pass	pass	pass	-		
5KP15A-HRA	5KP15CA-HRA	pass	pass	pass	pass	pass	pass	_	pass	pass	pass	pass	pass	pass	pass	pass	pass	pass	pass	-		
5KP16A-HRA	5KP16CA-HRA	pass	pass	pass	pass	pass	_	-	pass	pass	pass	pass	pass	_	pass	pass	pass	pass	pass	-		
5KP17A-HRA 5KP18A-HRA	5KP17CA-HRA	pass	pass	pass	pass	pass	_	_	pass	pass	pass	pass	pass	_	pass	pass	pass	pass	pass	-		
	5KP18CA-HRA	pass	pass	pass	pass	pass	_	_	pass	pass	pass	pass	pass	_	pass	pass	pass	pass	pass	_		
5KP20A-HRA	5KP20CA-HRA	pass	pass	pass	pass	pass	_	_	pass	pass	pass	pass	pass	-	pass	pass	pass	pass	-	-		
5KP22A-HRA	5KP22CA-HRA	pass	pass	pass	pass	pass			pass	pass	pass	pass	-	-	pass	pass	pass	pass	-	-		
5KP24A-HRA	5KP24CA-HRA	pass	pass	pass	pass	pass	-	-	pass	pass	pass	pass	-	-	pass	pass	pass	pass	-	-		
5KP26A-HRA	5KP26CA-HRA	pass	pass	pass	pass	pass	-	-	pass	pass	pass	pass	-	-	pass	pass	pass	pass	-	-		
5KP28A-HRA	5KP28CA-HRA	pass	pass	pass	pass	pass	-	-	pass	pass	pass	pass	-	-	pass	pass	pass	pass	-	-		
5KP30A-HRA	5KP30CA-HRA	pass	pass	pass	pass	pass	-	-	pass	pass	pass	pass	-	-	pass	pass	pass	pass	-	-		
5KP33A-HRA	5KP33CA-HRA	pass	pass	pass	pass	-	-	-	pass	pass	pass	pass	-	-	pass	pass	pass	-	-	-		
5KP36A-HRA	5KP36CA-HRA	pass	pass	pass	pass	-	-	-	pass	pass	pass	pass	-	-	pass	pass	pass	-	-	-		
5KP40A-HRA	5KP40CA-HRA	pass	pass	pass	pass	-	_		pass	pass	pass	pass	_	_	pass	pass	pass	_	_	-		
5KP43A-HRA	5KP43CA-HRA	pass	pass	pass	pass	_	-	-	pass	pass	pass	pass	_	_	pass	pass	pass	- -		-		
5KP45A-HRA 5KP48A-HRA	5KP45CA-HRA	pass	pass	pass	pass	-	_	-	pass	pass	pass	_	-	_	pass	pass	pass	_	_	-		
5KP51A-HRA	5KP48CA-HRA	pass	pass	pass	pass	_	_	- -	pass	pass	pass	-		_	pass	pass	pass	- -	_	-		
	5KP51CA-HRA	pass	pass	pass	pass				pass	pass					pass	pass						
5KP54A-HRA	5KP54CA-HRA	pass	pass	pass	pass	-	-	-	pass	pass	-	-	-	-	pass	pass	-	-	-	-		
5KP58A-HRA	5KP58CA-HRA	pass	pass	pass	pass	-	-	-	pass	pass				-	pass	pass	-			-		
5KP60A-HRA 5KP64A-HRA	5KP60CA-HRA 5KP64CA-HRA	pass	pass	pass	pass	-	_	-	pass	pass	-	-	-	-	pass	pass	-	-	-	-		
5KP70A-HRA	5KP70CA-HRA	pass	pass	pass	pass	-	_	-	pass	pass	_	-	-	-	pass	pass	_	_		-		
5KP75A-HRA	5KP75CA-HRA	pass	pass	pass	pass	_	_	_	pass	pass	_	-	-	_	pass	pass	_	_		_		
	5KP78CA-HRA	pass	pass	pass	-	_	_		pass	pass	_	_	_	_	pass	pass	_	_	_	_		
5KP78A-HRA	5KP85CA-HRA	pass	pass	pass	-	_		-	pass	pass		_	_	_	pass	pass	-	-	_	-		
5KP85A-HRA 5KP90A-HRA	5KP90CA-HRA	pass	pass	pass		-	-	-	pass	pass	-	_	_	-	pass	pass	-	-	-	-		
5KP100A-HRA	5KP100CA-HRA	pass	pass	pass	-	_	_	-	pass	pass	_	_	_	_	pass	pass	-	_	_	_		
		pass	pass	pass	-			_	pass	pass	_	-	_	_	pass	pass		_		_		
5KP110A-HRA	5KP110CA-HRA	pass	pass	-	_	-	-		pass	-	-	_	_	-	pass	-		_	-	-		
	5KP120CA-HRA	pass	pass	-		-		-	pass	-	-			-	pass		-					
	5KP130CA-HRA	pass	pass	-	-	-	-	-	pass	-	-	-	-	-	pass	-	-	-	-	-		
5KP150A-HRA	5KP150CA-HRA	pass	pass	-	-	-	-	-	pass	-	-	-	-	-	pass	-	-	-	-	-		
5KP160A-HRA	5KP160CA-HRA	pass	pass	-	-	-	-	-	pass	-	-	-	-	-	pass	-	-	-	-	-		
5KP170A-HRA	5KP170CA-HRA	pass	pass	-	-	-	-	-	pass	-	-	-	-	-	pass	-	-	-	-	-		
5KP180A-HRA	5KP180CA-HRA	pass	pass	-	-	-	-	-	pass	-	-	-	-	-	pass	-	-	-	-	-		
	5KP190CA-HRA	pass	pass	-	-	-	-	-	pass	-	-	-	-	-	pass	-	-	-	-	-		
		-		_		_	_	_		_	_	_	_	_		_	_	_		_		
	5KP200CA-HRA	pass	pass					 	pass					 	pass							
	5KP210CA-HRA	pass	pass	-	-	-	-	-	pass	-	-	-	-	-	pass	-	-	-	-	-		
5KP220A-HRA	5KP220CA-HRA	pass	pass	-	-	-	-	-	pass	-	-	-	-	-	pass	-	-	-	-	-		