
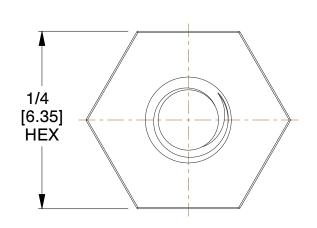
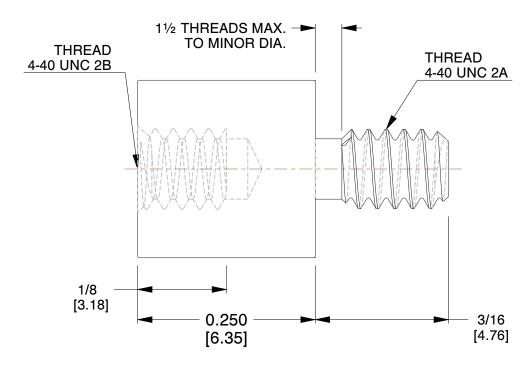
REV	CHANGE	DATE	DRN	снк
	Drawn	02/08/17	SJ	Т







NOTES:

- 1. Material: Brass 2. Finish: No Plate
- 3. ASME Y14.5M 2009
- 4. All Drawing Dimensions are in Inches [mm]
- 5. Unless otherwise specified; Edge Breaks, Radii or Countersinks 0.005-0.015



95 Silvermine Rd., Seymour CT 06483 Tel: 203-888-2133, Fax: 203-888-9860

This Drawing is the Property of RAF. It contains confidential, proprietary information that is RAF property. Do not disclose to or duplicate for others except as authorized by RAF.

TOLERANCES
ALL DIMENSIONS ARE INCHES (UNLESS OTHERWISE SPECIFIED) METALLIC
LENGTHS </=: 6 INCHES ± 0.010
DIAMETERS: ± 0.005

NON-METALLIC LENGTH: ±0.010 DIAMETERS: ± 0.010 INTERNAL THREADS: MINIMUM THREAD DEPTH

4530-440-B

COMPONENT

1/4 HEX MALE FEMALE STANDOFFS

STANDOFFS SCALE N.T.S. SHEET 1 of 1