

Multilayer Ceramic Chip Capacitors

CGA9P3X7T2E225M250KE



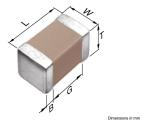






TDK item description CGA9P3X7T2E225MT***S

Applications	Automotive Grade	
	Mid Wild Voltage (100 to 630V)	
Feature	Soft Termination	
	AEC-Q200 AEC-Q200	
Series	CGA9(5750) [EIA 2220]	
Status	Production	



Size		
Length(L)	5.70mm +0.50,-0.40mm	
Width(W)	5.00mm ±0.40mm	
Thickness(T)	2.50mm ±0.30mm	
Terminal Width(B)	0.20mm Min.	
Terminal Spacing(G)		
Recommended Land Pattern (PA)	4.10mm to 4.80mm	
Recommended Land Pattern (PB)	1.20mm to 1.40mm	
Recommended Land Pattern (PC)	4.00mm to 5.00mm	

Electrical Characteristics		
Capacitance	2.2μF ±20%	
Rated Voltage	250VDC	
Temperature Characteristic	X7T(+22,-33%)	
Dissipation Factor (Max.)	2.5%	
Insulation Resistance (Min.)	227ΜΩ	

Other		
Soldering Method	Reflow	
AEC-Q200	Yes	
Packing	Blister (Plastic)Taping [180mm Reel]	
Package Quantity	500pcs	

[!] Images are for reference only and show exemplary products. ! This PDF document was created based on the data listed on the TDK Corporation website.

[!] All specifications are subject to change without notice.

CGA9P3X7T2E225M250KE

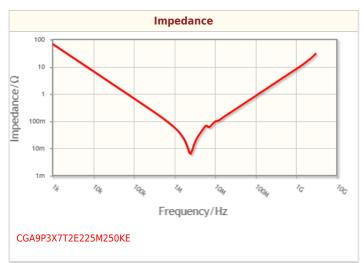


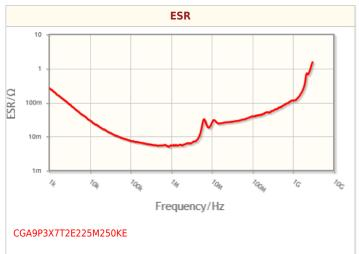


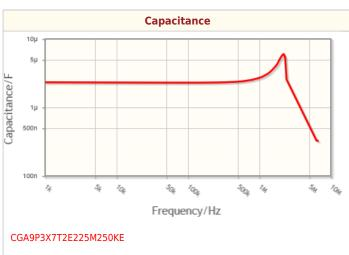


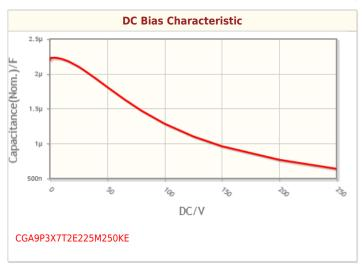


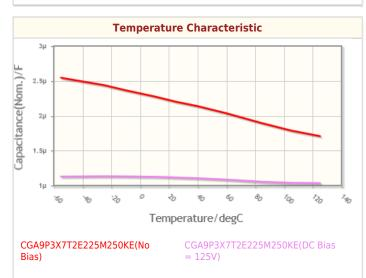
Characteristic Graphs(This is reference data, and does not guarantee the products characteristics.)

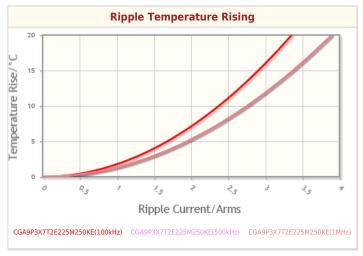












[!] Images are for reference only and show exemplary products.

[!] This PDF document was created based on the data listed on the TDK Corporation website.

[!] All specifications are subject to change without notice.

CGA9P3X7T2E225M250KE

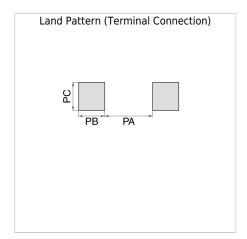








Associated Images



[!] Images are for reference only and show exemplary products. ! This PDF document was created based on the data listed on the TDK Corporation website.

[!] All specifications are subject to change without notice.