

LED-50W Series- Fixed Output and Dimmable

Switch Mode LED Drivers Constant Current & Constant Voltage with Isolation Black Magic Thermal Advantage™ Plastic Housing

Electrical Specifications

Input Voltage Range: 100-277 Vac Nom. (90-305 V Min/Max)

Can endure 320Vac for 48 Hrs, 350Vac for 2 Hrs Input Over-Voltage:

50/60 Hz Nom. (47-63 Hz Min/Max) Frequency: Power Factor: >0.90 @ full load, 100V through 277V Inrush Current: <20.0 Amps max @ 230 Vac, cold start 25°C

Input Current: 0.50 Amps max

Maximum Power:

Current Accuracy: ± 1% Over input line variation

Load Regulation:

THD: ≤ 20% @ Full Load Leakage Current: 400 µA Typical Hold Up Time: **Half Cycle**

Protection: Output Over-Voltage, Output Over-Current, and **Output Short Circuit Protection with Auto Recovery**

Environmental Specifications

Minimum Starting Temp:

Maximum Case Temp. 90°C (3330mA and 15V, 88°C)

(4200mA and 12V, 78°C)

Storage Temperature: -40°C to +85°C **Humidity:** 5% to 95% Coolina: Convection

Vibration Frequency: 5 to 55 Hz/2g, 30 minutes

Sound Rating:

MTBF: 474,000 Hours at full load and 40°C ambient conditions per MIL-217F Notice 2

FCC 47CFR Part 15 Class B compliant EMC:



 Input Voltage: 100-277 Vac Nom. • UL Dry & Damp Location Rated

· High Power Factor

UL8750

• UL Sign Components Manual (S.A.M. Models)

Constant Current - Product Specifications					
Model Number	Output Current (mA ±3%)	Output Voltage Range (Vdc)	Max. Output Power (W)	Typical Efficiency	
LED50W-142-C0350-XX	350	47-142	49.7	89%	
LED50W-111-C0450-XX	450	37-111	49.9	89%	
LED50W-072-C0530-XX	530	24-72	38.1	88%	
LED50W-072-C0700-XX	700	24-72	50	88%	
LED50W-060-C0830-XX	830	20-60	49.8	88%	
LED50W-048-C1050-XX	1050	16-48	50	88%	
LED50W-042-C1190-XX	1190	14-42	50	87%	
LED50W-040-C1250-XX	1250	13-40	50	87%	
LED50W-036-C1400-XX	1400	12-36	50	87%	
LED50W-029-C1750-XX	1750	9-29	50	87%	
LED50W-024-C2100-XX	2100	8-24	50	87%	
LED50W-020-C2500-XX	2500	7-20	50	87%	
LED50W-018-C2800-XX	2800	6-18	50	86%	
LED50W-015-C3330-XX	3330	5-15	49.9	85%	
LED50W-012-C4200-XX	4200	4-12	50	84%	

-XX indicates dimming options are available. See options at left. Blank = fixed current output

Ordering Options:

0-10V & Resistance dimmable version comes with an extra two wires +Purple/-Gray on the output side. -D 0-10V Dimming is compatible with most quality 0-10V wall dimmers. See page 3 for additional specifications.



LED drivers are designed and intended to operate LED loads only. Non-LED loading may be outside the specified design limits of our LED drivers, and therefore cannot be covered by any warranty. If you desire to use our LED drivers to operate non-LED loads please contact us to discuss compatibility.

Specifications subject to change without notice.

Constant Voltage - Product Specifications						
Model Number	Output Voltage (Vdc ±5%)	Output Current Range (mA)	Max. Output Power (W)	Typical Efficiency		
LED50W-012 •	12	1050-4200	50	84%		
LED50W-015	15	833-3330	49.9	85%		
LED50W-018	18	700-2800	50	86%		
LED50W-020	20	625-2500	50	87%		
LED50W-024 •	24	525-2100	50	87%		
LED50W-029	29	438-1750	50	87%		
LED50W-036	36	350-1400	50	87%		
LED50W-040	40	313-1250	50	87%		
LED50W-042	42	298-1190	50	87%		
LED50W-048	48	263-1050	50	88%		
LED50W-060	60	208-830	49.8	88%		
LED50W-072	72	175-700	50	88%		
LED50W-111	111	113-450	49.9	89%		
LED50W-142	142	88-350	49.7	89%		

Indicates S.A.M.

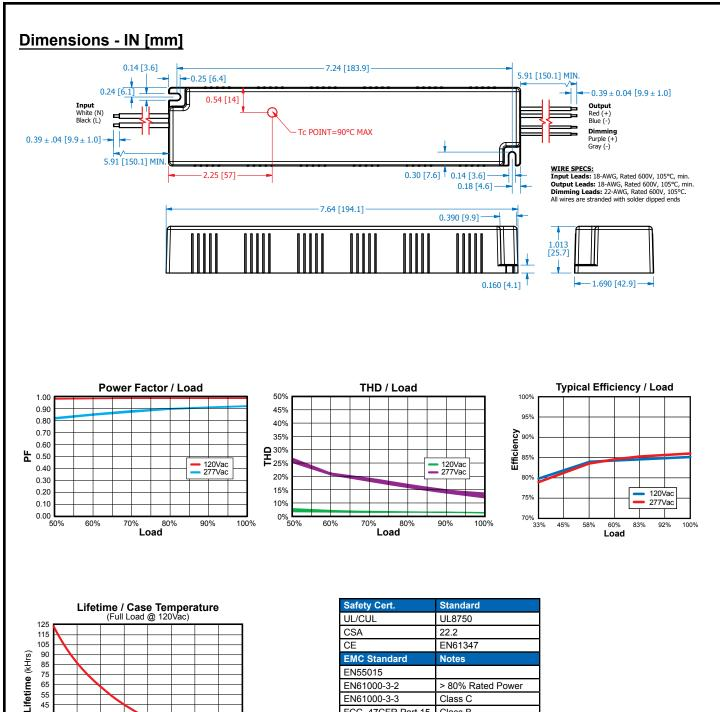
Class 2: US/Canada

Rev 10-13-16



Pg 2 of 3





0 50

The area under the life-temperature curve represents where the driver has highly reliable operation within specification. Driver performance may drift out of published specifications as the hours of operation exceed the curve at a given temperature. Higher operating temperatures increase the chances of a failure to function. Other electrical, mechanical and environmental factors affect driver lifetime but are not represented in this calculation.

Case Hotspot Temperature (°C)

Safety Cert.	Standard		
UL/CUL	UL8750		
CSA	22.2		
CE	EN61347		
EMC Standard	Notes		
EN55015			
EN61000-3-2	> 80% Rated Power		
EN61000-3-3	Class C		
FCC, 47CFR Part 15	Class B		
EN6100-4-5	2KV L-N, 8/20 µsec Surge Protection		

UL Conditions of Acceptability

See website for additional information

Pg 3 of 3




SSL Solutions Faster Than The Speed Of Light®

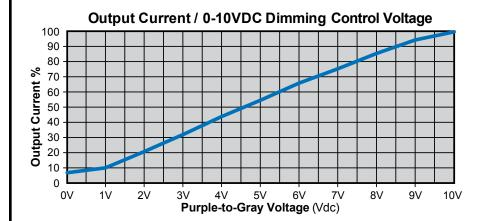
"-D" Option: 0-10VDC and Resistance Dimming

Parameters	Minimum	Typical	Maximum
Source Current out of 0-10V Purple Wire	0 mA		2 mA
Absolute Voltage Range on 0-10V (+) Purple Wire	-2.0 V	_	+15 V

Typical Dimming Circuit



(Dimmer must be current-sink type control)



Notes:

- 1. 0-10V dimmable version comes with an extra two wires +Purple/-Gray on the output side.
- 2. Compatible with most 0-10V dimmers. Recommended dimmer is Leviton IP710 or equivalent
- 3. 0-10V dimmable version is not intended to dim below about 5% @ 0V or 10% @ 1.0V
- 4. 0-10V dimmable version output will be 100% with Purple/Gray open and minimum with Purple/Gray Shorted.