

DATA SHEET:

SpiceLED™

InGaN S-Spice: SSx-ULD

SpiceLED™

Like spice, its diminutive size is a stark contrast to its standout performance in terms of brightness, durability and reliability. Despite being the smallest in size yet the SpiceLED™ packs a powerful performance and is a highly reliable design device. Its versality enables its application in automotive applicances, key-pad illumination, hand-held devices such as PDAs, notebooks, compact back-lighting applications, consumer appliances, office equipment, audio and video equipment.



Features:

- > High brightness surface mount LED.
- > Super wide viewing angle of 160°.
- > Equivalent to 0603 package outline. Copper lead-frame construction.
- > Qualified according to JEDEC moisture sensitivity Level 2.
- > Compatible to IR reflow soldering.
- > Environmental friendly; RoHS compliance.
- > Compliance to automotive standard, AEC-Q101.

Applications:

- > Automotive: interior applications, eg: switches, telematics, climate control system, dashboard, etc.
- > Consumer Appliances: LCD illumination as in PDAs, LCD TV.
- > Communication: indicator and backlight in mobilephone.
- > Display: full color display video notice board.
- > Industrial: white goods (eg: Oven, microwave, etc.).





26/10/2015 V7.0



Optical Characteristics at Tj=25°C

Part Ordering Number	Color	Viewing Angle°	Luminous Int Min.	ensity @ IF = 2 Typ.	20mA IV (mcd) Max.
SST-ULD-ST1-1	True Green, 525 nm	160	180.0	224.0	355.0
SSB-ULD-PQ1-1	Blue, 470 nm	160	45.0	56.0	90.0

NOTE

- 1. All part number above comes in a quantity of 3000 units per reel.
- 2. Other luminious intensity groups are also available upon request
- 3. Luminous intensity is measured with an accuracy of \pm 11%.
- 4. Wavelength binning is carried for all units as per the wavelength-binning table. Only one wavelength group is allowed for each reel.

Electrical Characteristics at Tj=25°C

	Vf @ If	= 20mA	Vr @ Ir = 10uA
Part Number	Typ. (V)	Max. (V)	Min. (V)
SSx-ULD	3.2	3.8	5

Forward voltage, Vf is measured with an accuracy of \pm 0.1 V.

Absolute Maximum Ratings

	Maximum Value	Unit
DC forward current	20	mA
Peak pulse current; (tp ≤ 10µs, Duty cycle = 0.1)	250	mA
Reverse voltage; Ir _{max} = 10μA	5	V
ESD threshold (HBM)	2000	V
LED junction temperature	110	°C
Operating temperature	-40 +100	°C
Storage temperature	-40 +100	°C
Power dissipation (at room temperature)	80	mW



Wavelength Grouping at Tj=25°C

Color	Group	Wavelength distribution (nm)
SST; True Green	Full	520 - 536
331, 1143 313311	W	520 - 524
	X	524 - 528
	Υ	528 - 532
	Z	532 - 536
SSB; Blue	Full	464 - 476
305, Blub	W	464 - 468
	Χ	468 - 472
	Υ	472 - 476

Dominant wavelength is measured with an accuracy of \pm 1nm .

Luminous Intensity Group at Tj=25°C

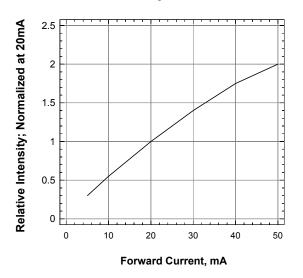
Brightness Group	Luminous Intensity IV (mcd)
P1	45.056.0
P2	56.071.5
Q1	71.590.0
S1	180.0224.0
S2	224.0285.0
T1	285.0355.0

Luminous intensity is measured with an accuracy of \pm 11%.

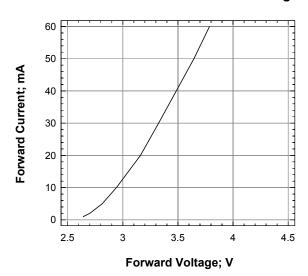




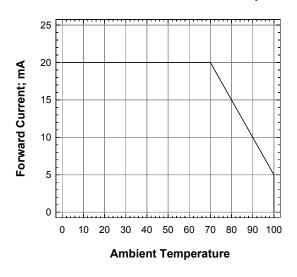
Relative Intensity Vs Forward Current



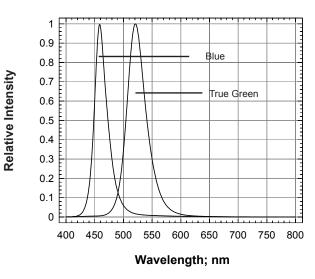
Forward Current Vs Forward Voltage



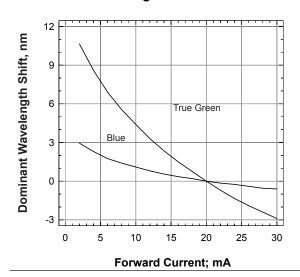
Maximum Current vs Ambient Temperature



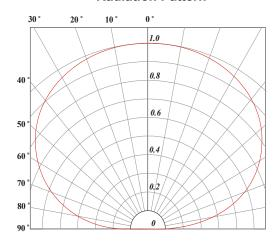
Relative Intensity Vs Wavelength



Dominant Wavelength Shift Vs Forward Current

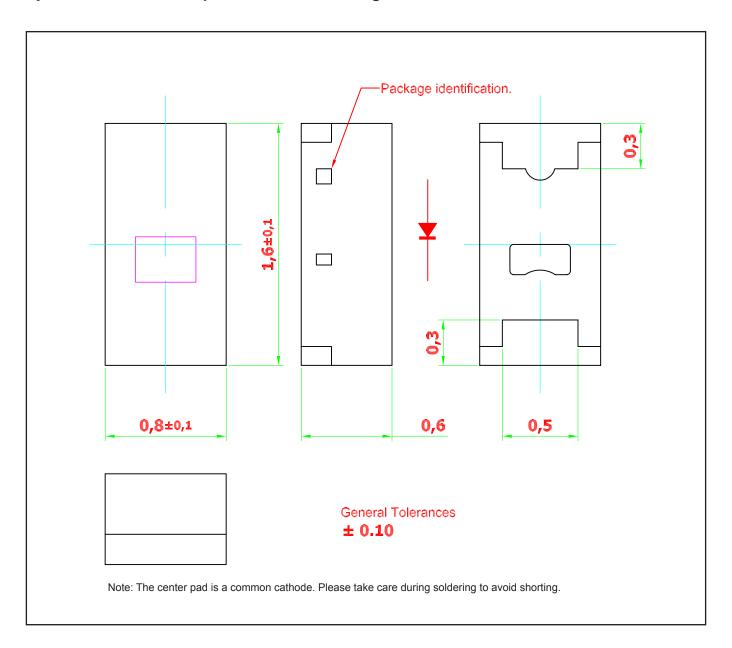


Radiation Pattern





SpiceLED™ • InGaN S-Spice : SSx-ULD Package Outlines



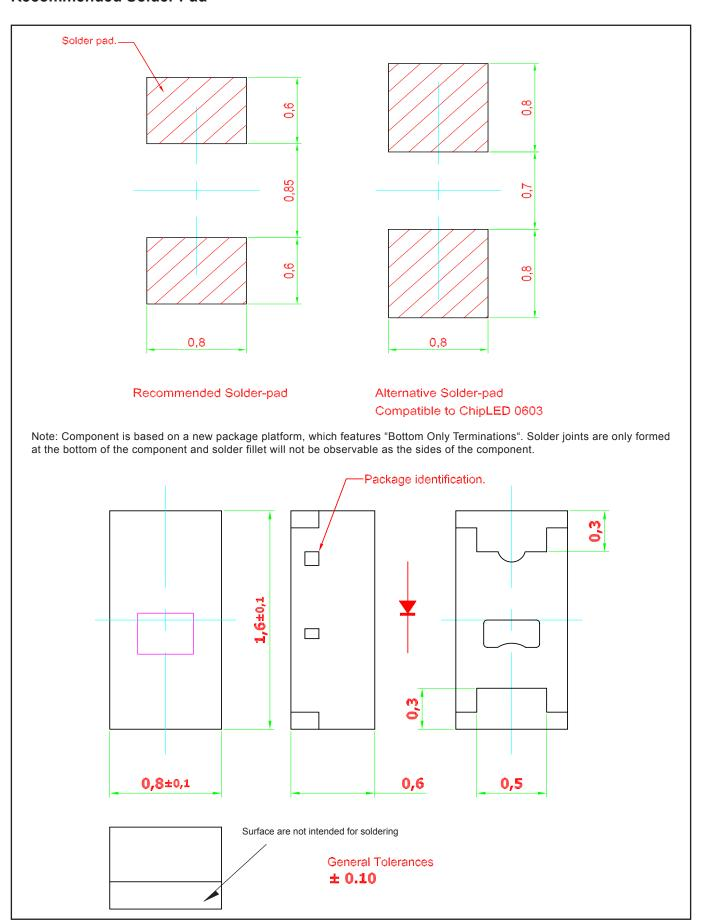
Material

	Material Material		
Lead-frame	Cu Alloy With NiPdAu Plating		
Package	High Temperature Resistant Epoxy Resin		

Note: product is Pb free



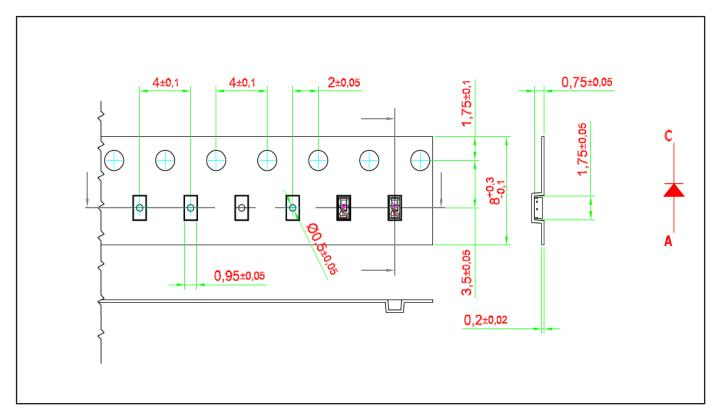
Recommended Solder Pad





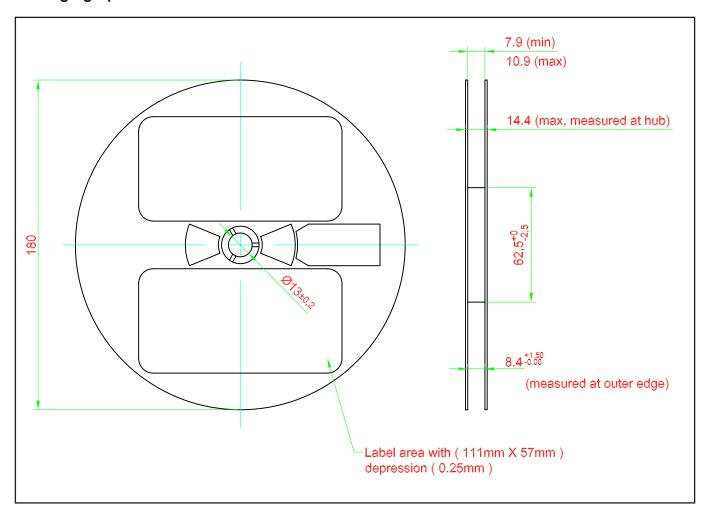
Taping and orientation

- Reels come in quantity of 3000 units.
- Reel diameter is 180 mm.



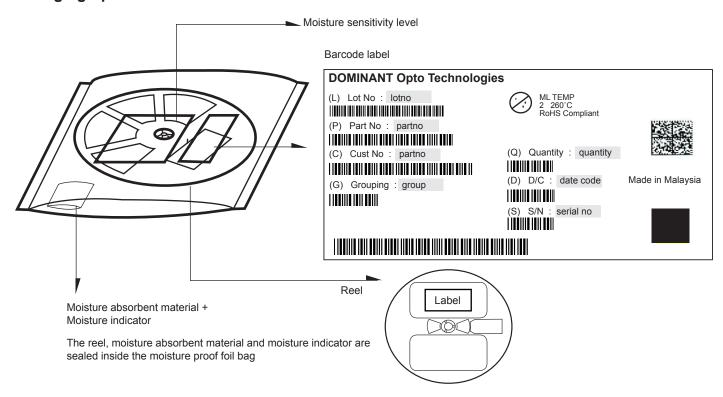


Packaging Specification

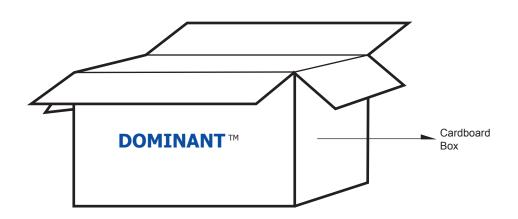




Packaging Specification



	Average 1pc SpiceLED	1 completed bag (3000pcs)
Weight (gram)	0.001	140 ± 10



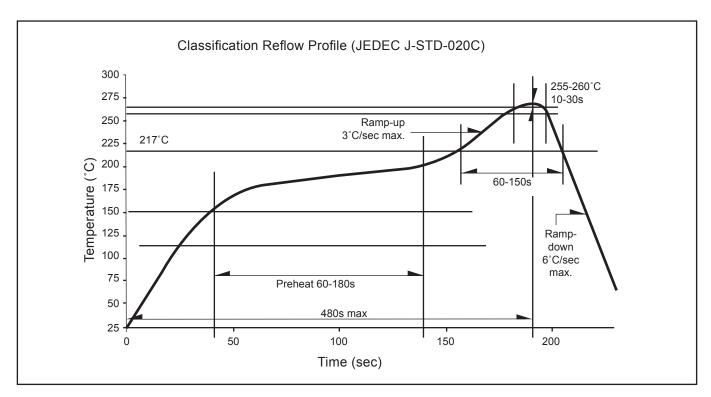
For **SpiceLED**™

Cardboard Box Size	Dimensions (mm)	Empty Box Weight (kg)	Reel / Box
Super Small	325 x 225 x 190	0.38	9 reels MAX
Small	325 x 225 x 280	0.54	15 reels MAX
Medium	570 x 440 x 230	1.46	60 reels MAX
Large	570 x 440 x 460	1.92	120 reels MAX

26/10/2015 V7.0



Recommended Pb-free Soldering Profile





Revision History

Page	Subjects	Date of Modification
-	New Format	23 Feb 2006
3	Convert VF limits (Max) from 3.5V to 3.8V	24 Nov 2008
2	Add new partno: SSC-ULD-Q2S1-1	10 Apr 2009
-	Update company name	29 Mar 2010
2	Remove partno: SSC-ULD-Q2S1-1	02 Jul 2013
7	Update Carrier Tape	13 Feb 2014
1, 9	Add Features Update Packaging Specification	26 Oct 2015

NOTE

All the information contained in this document is considered to be reliable at the time of publishing. However, DOMINANT Opto Technologies does not assume any liability arising out of the application or use of any product described herein.

DOMINANT Opto Technologies reserves the right to make changes to any products in order to improve reliability, function or design.

DOMINANT Opto Technologies products are not authorized for use as critical components in life support devices or systems without the express written approval from the Managing Director of DOMINANT Opto Technologies.



About Us

DOMINANT Opto Technologies is a dynamic Malaysian Corporation that is among the world's leading SMT LED Manufacturers. An excellence – driven organization, it offers a comprehensive product range for diverse industries and applications. Featuring an internationally certified quality assurance acclaim, DOMINANT's extra bright LEDs are perfectly suited for various lighting applications in the automotive, consumer and communications as well as industrial sectors. With extensive industry experience and relentless pursuit of innovation, DOMINANT's state-of-art manufacturing, research and testing capabilities have become a trusted and reliable brand across the globe. More information about DOMINANT Opto Technologies can be found on the Internet at http://www.dominant-semi.com.

Please contact us for more information:

DOMINANT Opto Technologies Sdn. Bhd. Lot 6, Batu Berendam, FTZ Phase III, 75350 Melaka, Malaysia Tel: (606) 283 3566 Fax: (606) 283 0566

E-mail: sales@dominant-semi.com

