### **DESCRIPTION**

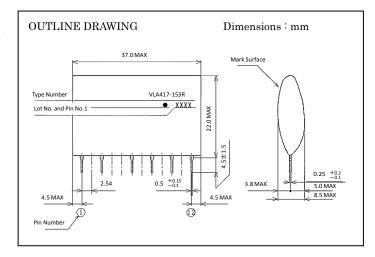
VLA417-153R is a non-isolated type DC-DC converter designed for direct input of rectified voltage from 100/200V AC. This hybrid IC provides +15V,200mA with fewer external components such as electrolytic capacitors and choke coils only

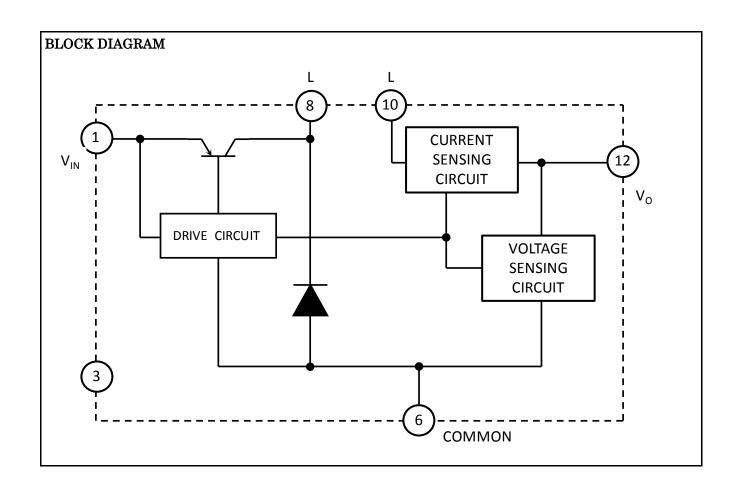
### **FEATURES**

- $\bullet$  Output · · · · · · 15V±5%, 200mA

### **APPLICATIONS**

Controlled equipment etc





# **VLA417-153R**

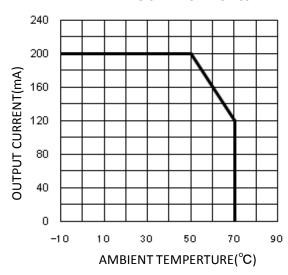
# NON ISOLATED DC-DC CONVERTER

# **MAXIMUM RATINGS** (unless otherwise noted, Ta = $25^{\circ}$ C)

Symbol	Parameter	Conditions	Ratings	Units	
$V_{\mathrm{IN}}$	Input voltage	_	450	V	
IL	Output current	_	200	mA	
Topr	Operating temperature	No condensation *1	-10~+70	$^{\circ}$ C	
Tstg	Storage temperature	No condensation	-20 <b>~</b> +85	$^{\circ}$	

<sup>\*1)</sup> Please refer to de-rating characteristics

### **DERATING CHARACTERISTICS**

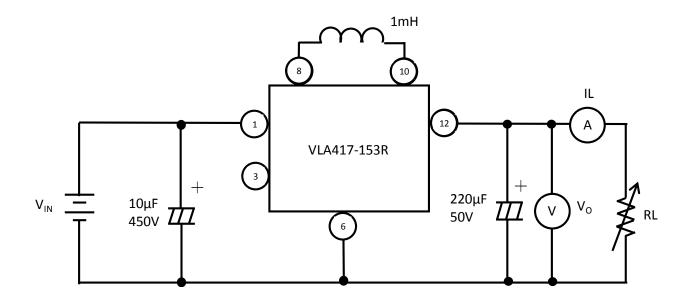


# $\textbf{ELECTRICAL CHARACTERISTICS} \hspace{0.1cm} \text{(unless otherwise noted, Ta} \hspace{0.1cm} = 25^{\circ}\!\!\text{C}, \hspace{0.1cm} V_{IN} = 280V, \hspace{0.1cm} Ta = 25^{\circ}\!\!\text{C})$

Symbol	Parameter	Test conditions	Limit			Units
			Min	Typ	Max	Units
$V_{\mathrm{IN}}$	Input voltage	Recommended range	113	1	410	V
Vo	Output current	IL=0~200mA	14.3	15.0	15.7	V
Reg-I	Input regulation	V <sub>IN</sub> =113~410V, IL=200mA	-	-	300	mV
Reg-L	Load regulation	IL=0~200mA	-	1	450	mV
η	Efficiency	IL=200mA	-	72	-	%
Vp-p	Output ripple	IL=200mA *2	-	-	150	mVp-p

<sup>\*2)</sup> Not contain the spike noise

# TEST CIRCUIT

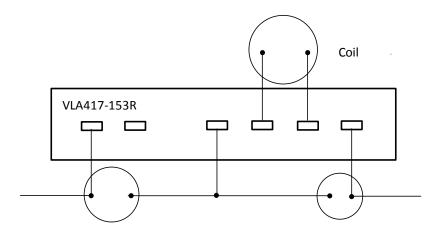


### A PRECAUTION FOR USE

- 1. About overcurrent and load short.
  - This product is provided with overcurrent protection. But please use the fuse for safety using.
- 2. About design of parts

Please place electrolytic capacitor of input and output side close to product.

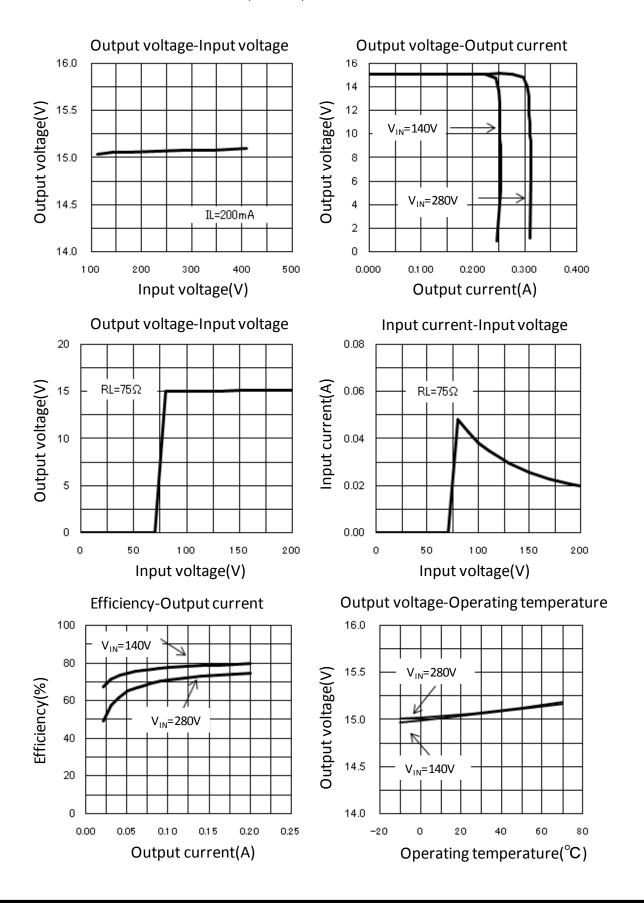
And please place coil opposite side to electrolytic capacitor as below diagram.



Electrolytic capacitor of input side

Electrolytic capacitor of output side

### TYPICAL CHARACTERISTIC CURVES (Ta=25°C)



### **FOR SAFETY USING**

Great detail and careful attention are given to the production activity of products, such as the development, the quality of production, and in it's reliability. However the reliability of products depends not only on their own factors but also in their condition of usage. When handling products, please note the following cautions.

CAUTIONS				
Packing	The materials used in packing products can only withstand normal external conditions.  When exposed to outside shocks, rain and certain environmental contaminators, the packing materials will deteriorates. Please take care in handling.			
Carrying	<ol> <li>Don't stack boxes too high. Avoid placing heavy materials on boxes.</li> <li>Boxes must be positioned correctly during transportation to avoid breakage.</li> <li>Don't throw or drop boxes.</li> <li>Keep boxes dry. Avoid rain or snow.</li> <li>Minimal vibration and shock during transportation is desirable.</li> </ol>			
Š	<ul> <li>When storing products, please observe the following notices or possible deterioration of their electrical characteristics, risk of solderability, and external damage may occur.</li> <li>1) Devices must be stored where fluctuation of temperature and humidity is minimal, and must not be exposed to direct sunlight. Store at the normal temperature of 5 to 30 degrees Celsius with humidity at 40 to 60%.</li> <li>2) Avoid locations where corrosive gasses are generated or where much dust accumulates.</li> <li>3) Storage cases must be static proof.</li> </ul>			
Extended storage  Maximum ratings	4) Avoid putting weight on boxes. When extended storage is necessary, products must be kept non-processed. When using products which have been stored for more than one year or under severe conditions, be sure to check that the			
Polarity	exterior is free from flaw and other damages.  To prevent any electrical damages, use products within the maximum ratings. The temperature, current, voltage, etc. must not exceed these conditions.			
	To protect products from destruction and deterioration due to wrong insertion, make sure of polarity in inserting leads into the board holes, conforming to the external view for the terminal arrangement.			

#### Keep safety first in your circuit designs!

- ISAHAYA Electronics Corporation puts the maximum effort into making semiconductor products better and more reliable, but there is always the possibility that trouble may occur with them. Trouble with semiconductors may lead to personal injury, fire or property damage. Remember to give due consideration to safety when making your circuit designs, with appropriate measures such as (1)placement of substitutive, auxiliary circuits, (2)use of non-flammable material or (3)prevention against any malfunction or mishap.

#### Notes regarding these materials

- These materials are intended as a reference to our customers in the selection of the ISAHAYA products best suited to the customer's application; they don't convey any license under any intellectual property rights, or any other rights, belonging to ISAHAYA Electronics Corporation or a third party.
- ISAHAYA Electronics Corporation assumes no responsibility for any damage, or infringement of any third party's rights, originating in the use of any product data, diagrams, charts or circuit application examples contained in these materials.
- All information contained in these materials, including product data, diagrams and charts, represent information on products
  at the time of publication of these materials, and are subject to change by ISAHAYA Electronics Corporation without notice
  due to product improvements or other reasons. It is therefore recommended that customers contact ISAHAYA Electronics
  Corporation or an authorized ISAHAYA products distributor for the latest product information before purchasing a product
  listed herein.
- ISAHAYA Electronics Corporation products are not designed or manufactured for use in a device or system that is used under circumstances in which human life is potentially at stake. Please contact ISAHAYA Electronics Corporation or an authorized ISAHAYA products distributor when considering the use of a product contained herein for any specific purposes, such as apparatus or systems for transportation, vehicular, medical, aerospace, nuclear, or undersea repeater use.
- The prior written approval of ISAHAYA Electronics Corporation is necessary to reprint or reproduce in whole or in part these
- If these products or technologies are subject to the Japanese export control restrictions, they must be exported under a
  license from the Japanese government and cannot be imported into a country other than the approved destination.
   Any diversion or reexport contrary to the export control laws and regulations of Japan and/or the country of destination is
  prohibited.
- Please contact ISAHAYA Electronics Corporation or an authorized ISAHAYA products distributor for further details on these materials or the products contained therein.



Power Module Division

6-41 Tsukuba, Isahaya, Nagasaki, 854-0065 Japan