# **Silicon Tuning Diode**

This device is designed for 900 MHz frequency control and tuning applications. It provides solid–state reliability in replacement of mechanical tuning methods.

- Controlled and Uniform Tuning Ratio
- Surface Mount Package
- Available in 8 mm Tape and Reel
- Device Marking: 5K



## ON Semiconductor<sup>™</sup>

http://onsemi.com

## 4.5 – 6.1 pF VOLTAGE VARIABLE CAPACITANCE DIODE

#### MAXIMUM RATINGS

Symbol	Rating	Value	Unit
VR	Continuous Reverse Voltage	20	Vdc
١F	Peak Forward Current	20	mAdc

#### THERMAL CHARACTERISTICS

Symbol	Characteristic	Max	Unit
PD	Total Device Dissipation FR–5 Board,* T <sub>A</sub> = 25°C Derate above 25°C	200 1.57	mW mW/°C
$R_{\theta J A}$	Thermal Resistance Junction to Ambient	635	°C/W
TJ, Tstg	Junction and Storage Temperature	150	°C

\*FR–4 Minimum Pad



PLASTIC SOD-323 CASE 477



#### **ORDERING INFORMATION**

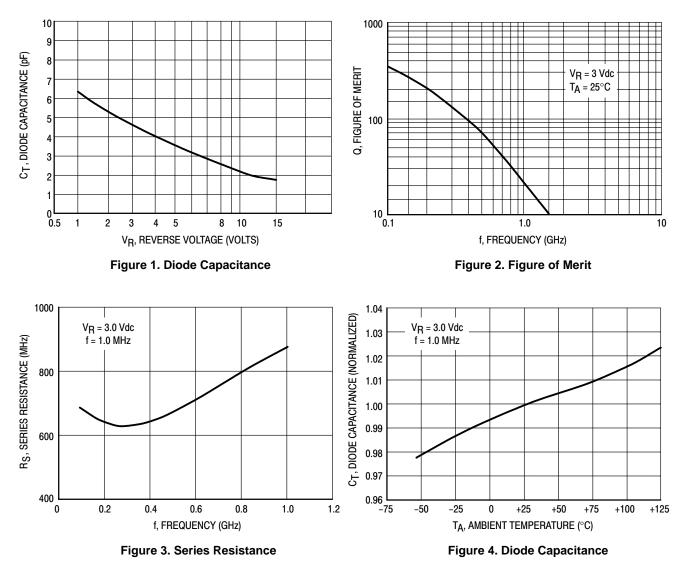
Device	Package	Shipping		
MMVL809T1	SOD-323	3000 / Tape & Reel		

#### **ELECTRICAL CHARACTERISTICS** (T<sub>A</sub> = 25°C unless otherwise noted)

Characteristic – All Types	Symbol	Min	Тур	Max	Unit
Reverse Breakdown Voltage (I <sub>R</sub> = 10 μAdc)	V <sub>(BR)</sub> R	20	_	_	Vdc
Reverse Voltage Leakage Current (V <sub>R</sub> = 15 Vdc)	I <sub>R</sub>	_	_	50	nAdc

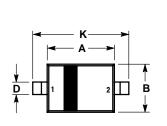
	•	C <sub>t</sub> , Diode Capacitance / <sub>R</sub> = 2.0 Vdc, f = 1.0 MHz pF		Q, Figure of Merit V <sub>R</sub> = 3.0 Vdc f = 500 MHz	C <sub>R</sub> , Capacitance Ratio C <sub>2</sub> /C <sub>8</sub> f = 1.0 MHz <sup>(1)</sup>	
Device	Min	Тур	Max	Тур	Min	Max
MMVL809T1	4.5	5.3	6.1	75	1.8	2.6

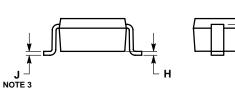
1. CR is the ratio of Ct measured at 2.0 Vdc divided by Ct measured at 8.0 Vdc.



### **TYPICAL CHARACTERISTICS**

## PACKAGE DIMENSIONS





SOD-323 PLASTIC PACKAGE CASE 477-02 **ISSUE A** 

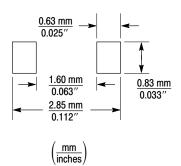
ΓE

ċ

NOTES: 1. DIMENSIONING AND TOLERANCING PER ANSI Y14.5M, 1982. 2. CONTROLLING DIMENSION: MILLIMETERS. 3. LEAD THICKNESS SPECIFIED PER L/F DRAWING WITH SOLDER PLATING.

	MILLIN	IETERS	INCHES		
DIM	MIN	MAX	MIN	MAX	
Α	1.60	1.80	0.063	0.071	
В	1.15	1.35	0.045	0.053	
С	0.80	1.00	0.031	0.039	
D	0.25	0.40	0.010	0.016	
Е	0.15 REF		0.006 REF		
Η	0.00	0.10	0.000	0.004	
J	0.089	0.177	0.0035	0.0070	
K	2.30	2.70	0.091	0.106	

STYLE 1: PIN 1. CATHODE 2. ANODE



SOD-323

Soldering Footprint

Thermal Clad is a trademark of the Bergquist Company.

**ON Semiconductor** and without further notice to any products herein. SCILLC makes no warranty, representation or guarantee regarding the suitability of its products for any particular purpose, nor does SCILLC assume any liability arising out of the application or use of any product or circuit, and specifically disclaims any and all liability, including without limitation special, consequential or incidental damages. "Typical" parameters which may be provided in SCILLC data sheets and/or specifications can and do vary in different applications and actual performance may vary over time. All operating parameters, including "Typicals" must be validated for each customer application by customer's technical experts. SCILLC does not convey any license under its patent rights on the rights of others. SCILLC products are not designed, intended, or authorized for use as components in systems intended for surgical implant into the body, or other applications intended to support or sustain life, or for any other application in which the failure of the SCILLC product could create a situation where personal injury or death may occur. Should Buyer purchase or use SCILLC products for any such unintended or unauthorized application, Buyer shall indemnify and hold SCILLC and its officers, employees, subsidiaries, affiliates, and distributors harmless against all claims, costs, damages, and expenses, and reasonable attorney fees arising out of, directly or indirectly, any claim of personal injury or death associated with such unintended or unauthorized use, even if such claim alleges that SCILLC was negligent regarding the design or manufacture of the part. SCILLC is an Equal Opportunity/Affirmative Action Employer.

#### PUBLICATION ORDERING INFORMATION

#### Literature Fulfillment:

Literature Distribution Center for ON Semiconductor P.O. Box 5163, Denver, Colorado 80217 USA Phone: 303–675–2175 or 800–344–3860 Toll Free USA/Canada Fax: 303–675–2176 or 800–344–3867 Toll Free USA/Canada Email: ONlit@hibbertco.com

N. American Technical Support: 800-282-9855 Toll Free USA/Canada

JAPAN: ON Semiconductor, Japan Customer Focus Center 4–32–1 Nishi–Gotanda, Shinagawa–ku, Tokyo, Japan 141–0031 Phone: 81–3–5740–2700 Email: r14525@onsemi.com

ON Semiconductor Website: http://onsemi.com

For additional information, please contact your local Sales Representative.