

# RJK0652DPB

60V, 35A, 7.0m $\Omega$  max. Silicon N Channel Power MOS FET Power Switching

R07DS0077EJ0200 Rev.2.00 Apr 09, 2013

#### **Features**

- High speed switching
- Capable of 4.5 V gate drive
- Low drive current
- High density mounting

Low on-resistance

 $R_{DS(on)} = 5.5 \text{ m}\Omega \text{ typ. (at } V_{GS} = 10 \text{ V})$ 

- Pb-free
- Halogen-free

#### **Outline**

RENESAS Package code: PTZZ0005DA-A (Package name: LFPAK)

5
D
4
G
7
1, 2, 3 Source
4 Gate
5 Drain

## **Application**

• Switching Mode Power Supply

### **Absolute Maximum Ratings**

 $(Ta = 25^{\circ}C)$ 

Item	Symbol	Ratings	Unit
Drain to source voltage	V <sub>DSS</sub>	60	V
Gate to source voltage	$V_{GSS}$	±20	V
Drain current	I <sub>D</sub>	35	Α
Drain peak current	I <sub>D(pulse)</sub> Note1	140	Α
Body-drain diode reverse drain current	I <sub>DR</sub>	35	Α
Avalanche current	I <sub>AP</sub> Note 2	17.5	Α
Avalanche energy	E <sub>AS</sub> Note 2	23	mJ
Channel dissipation	Pch Note3	55	W
Channel to Case Thermal Resistance	θch-C	2.27	°C/W
Channel temperature	Tch	150	°C
Storage temperature	Tstg	-55 to +150	°C

Notes: 1. PW  $\leq$  10  $\mu$ s, duty cycle  $\leq$  1%

2. Value at Tch = 25°C, Rg  $\geq$  50  $\Omega$ 

3. Tc = 25°C

This product is for the low voltage drive ( $\leq 10V$ ).

If the driving voltage is over 10 V under normal conditions, please use the product for high gate to source cutoff voltage  $(V_{GS(off)})$  which characteristics has been improved.

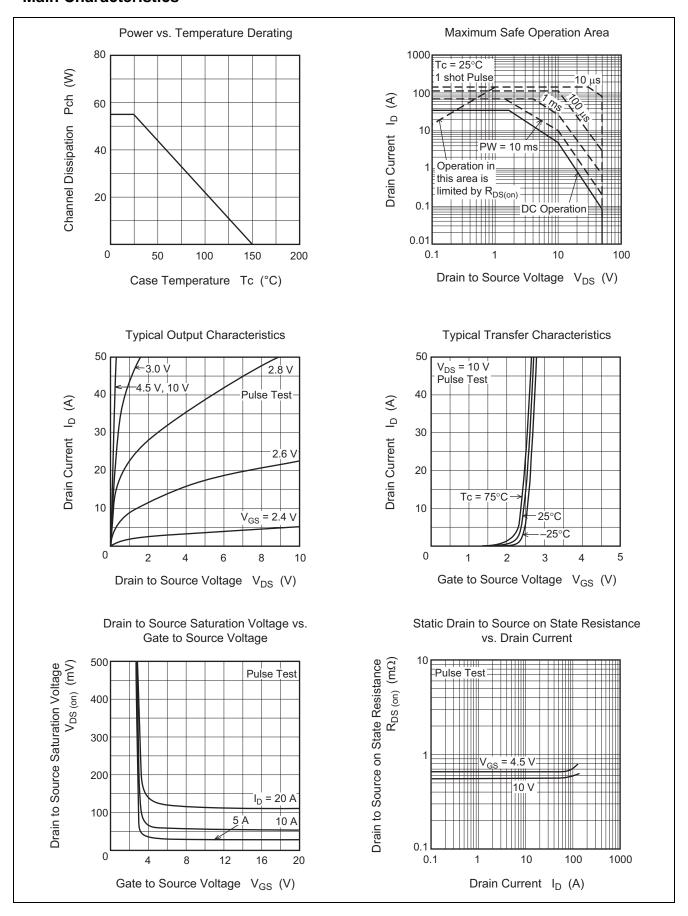
## **Electrical Characteristics**

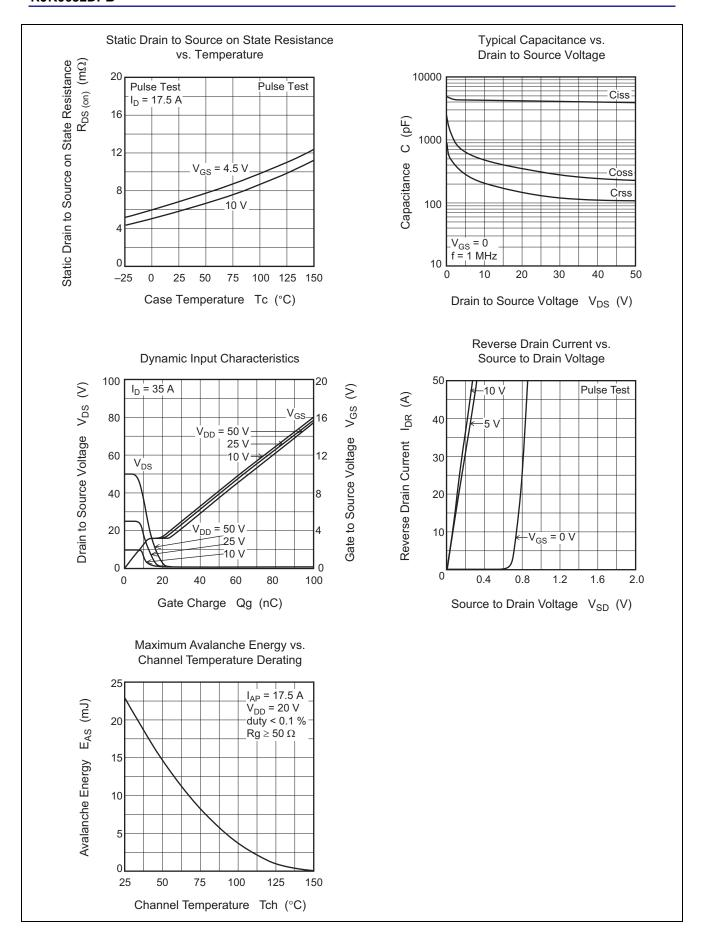
 $(Ta = 25^{\circ}C)$ 

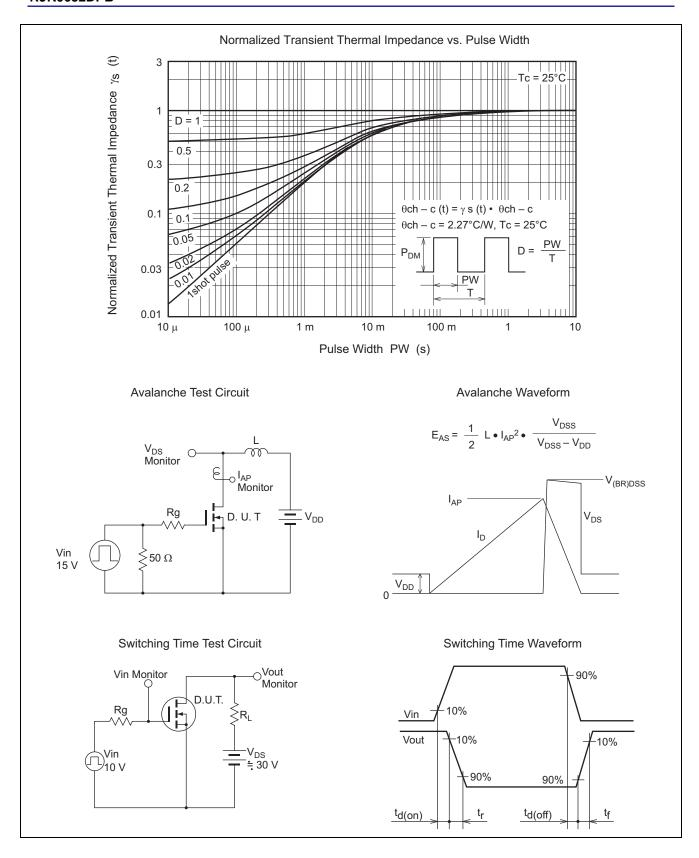
Item	Symbol	Min	Тур	Max	Unit	Test Conditions
Drain to source breakdown voltage	$V_{(BR)DSS}$	60	_		V	$I_D = 10 \text{ mA}, V_{GS} = 0 \text{ V}$
Gate to source leak current	$I_{GSS}$	_	_	±0.1	μΑ	$V_{GS} = \pm 20 \text{ V}, V_{DS} = 0 \text{ V}$
Zero gate voltage drain current	I <sub>DSS</sub>	_	_	1	μΑ	$V_{DS} = 60 \text{ V}, V_{GS} = 0 \text{ V}$
Gate to source cutoff voltage	$V_{GS(off)}$	1.2	_	2.5	V	$V_{DS} = 10 \text{ V}, I_{D} = 1 \text{ mA}$
Static drain to source on state	R <sub>DS(on)</sub>	_	5.5	7.0	mΩ	$I_D = 17.5 \text{ A}, V_{GS} = 10 \text{ V}^{\text{Note4}}$
resistance	R <sub>DS(on)</sub>	_	6.5	9.0	mΩ	$I_D = 17.5 \text{ A}, V_{GS} = 4.5 \text{ V}^{\text{Note4}}$
Forward transfer admittance	y <sub>fs</sub>	_	54	_	S	$I_D = 17.5 \text{ A}, V_{DS} = 10 \text{ V}^{\text{Note4}}$
Input capacitance	Ciss	_	4100	_	pF	$V_{DS} = 10 \text{ V}, V_{GS} = 0 \text{ V},$
Output capacitance	Coss	_	485	_	pF	f = 1 MHz
Reverse transfer capacitance	Crss	_	200	_	pF	
Gate Resistance	Rg	_	0.4	_	Ω	
Total gate charge	Qg	_	29	_	nC	$V_{DD} = 25 \text{ V}, V_{GS} = 4.5 \text{ V},$ $I_{D} = 35 \text{ A}$
Gate to source charge	Qgs	_	13	_	nC	
Gate to drain charge	Qgd	_	8.8	_	nC	
Turn-on delay time	t <sub>d(on)</sub>	_	11	_	ns	$\begin{aligned} V_{GS} &= 10 \text{ V}, \text{ I}_D = 17.5 \text{ A}, \\ V_{DD} &\cong 30 \text{ V}, \text{ R}_L = 1.71 \Omega, \\ Rg &= 4.7 \Omega \end{aligned}$
Rise time	t <sub>r</sub>	_	7.0	_	ns	
Turn-off delay time	t <sub>d(off)</sub>	_	54	_	ns	
Fall time	t <sub>f</sub>	_	10	_	ns	
Body-drain diode forward voltage	$V_{DF}$	_	0.83	1.1	V	$I_F = 35 \text{ A}, V_{GS} = 0 \text{ V}^{\text{Note4}}$
Body-drain diode reverse recovery	t <sub>rr</sub>	_	35	_	ns	I <sub>F</sub> = 35 A, V <sub>GS</sub> = 0 V
time						$di_F/dt = 100 \text{ A}/ \mu\text{s}$

Notes: 4. Pulse test

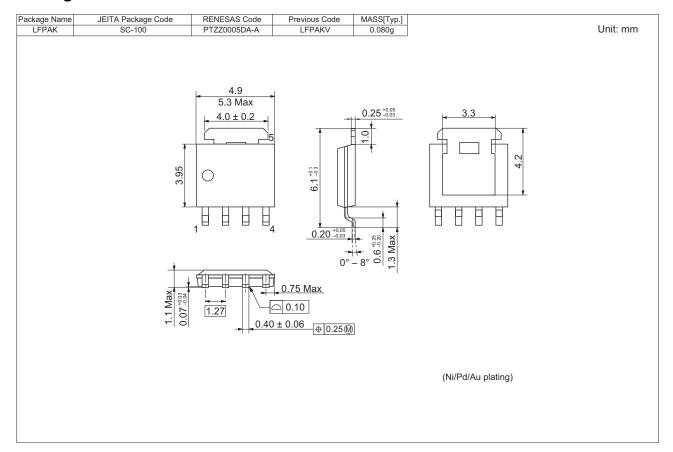
#### **Main Characteristics**







## **Package Dimensions**



## **Ordering Information**

Part No.	Quantity	Shipping Container
RJK0652DPB-00-J5	2500 pcs	Taping

#### Notice

- 1. Descriptions of circuits, software and other related information in this document are provided only to illustrate the operation of semiconductor products and application examples. You are fully responsible for the incorporation of these circuits, software, and information in the design of your equipment. Renesas Electronics assumes no responsibility for any losses incurred by you or third parties arising from the use of these circuits, software, or information,
- 2. Renesas Electronics has used reasonable care in preparing the information included in this document, but Renesas Electronics does not warrant that such information is error free. Renesas Electronics assumes no liability whatsoever for any damages incurred by you resulting from errors in or omissions from the information included herein.
- 3. Renesas Electronics does not assume any liability for infringement of patents, copyrights, or other intellectual property rights of third parties by or arising from the use of Renesas Electronics products or technical information described in this document. No license, express, implied or otherwise, is granted hereby under any patents, copyrights or other intellectual property rights of Renesas Electronics or
- 4. You should not alter, modify, copy, or otherwise misappropriate any Renesas Electronics product, whether in whole or in part. Renesas Electronics assumes no responsibility for any losses incurred by you or third parties arising from such alteration, modification, copy or otherwise misappropriation of Renesas Electronics product.
- 5. Renesas Electronics products are classified according to the following two quality grades: "Standard" and "High Quality". The recommended applications for each Renesas Electronics product depends on the product's quality grade, as indicated below

"Standard": Computers; office equipment; communications equipment; test and measurement equipment; audio and visual equipment; home electronic appliances; machine tools; personal electronic equipment; and industrial robots etc.

"High Quality": Transportation equipment (automobiles, trains, ships, etc.); traffic control systems; anti-disaster systems; anti-crime systems; and safety equipment etc.

Renesas Electronics products are neither intended nor authorized for use in products or systems that may pose a direct threat to human life or bodily injury (artificial life support devices or systems, surgical implantations etc.), or may cause serious property damages (nuclear reactor control systems, military equipment etc.). You must check the quality grade of each Renesas Electronics product before using it in a particular application. You may not use any Renesas Electronics product for any application for which it is not intended. Renesas Electronics shall not be in any way liable for any damages or losses incurred by you or third parties arising from the use of any Renesas Electronics product for which the product is not intended by Renesas Electronics

- 6. You should use the Renesas Electronics products described in this document within the range specified by Renesas Electronics, especially with respect to the maximum rating, operating supply voltage range, movement power voltage range, heat radiation characteristics, installation and other product characteristics. Renesas Electronics shall have no liability for malfunctions or damages arising out of the use of Renesas Electronics products beyond such specified ranges.
- 7. Although Renesas Electronics endeavors to improve the quality and reliability of its products, semiconductor products have specific characteristics such as the occurrence of failure at a certain rate and malfunctions under certain use conditions. Further, Renesas Electronics products are not subject to radiation resistance design. Please be sure to implement safety measures to guard them against the possibility of physical injury, and injury or damage caused by fire in the event of the failure of a Renesas Electronics product, such as safety design for hardware and software including but not limited to redundancy, fire control and malfunction prevention, appropriate treatment for aging degradation or any other appropriate measures. Because the evaluation of microcomputer software alone is very difficult, please evaluate the safety of the final products or systems manufactured by you.
- 8. Please contact a Renesas Electronics sales office for details as to environmental matters such as the environmental compatibility of each Renesas Electronics product. Please use Renesas Electronics products in compliance with all applicable laws and regulations that regulate the inclusion or use of controlled substances, including without limitation, the EU RoHS Directive. Renesas Electronics assumes no liability for damages or losses occurring as a result of your noncompliance with applicable laws and regulations.
- 9. Renesas Electronics products and technology may not be used for or incorporated into any products or systems whose manufacture, use, or sale is prohibited under any applicable domestic or foreign laws or regulations. You should not use Renesas Electronics products or technology described in this document for any purpose relating to military applications or use by the military, including but not limited to the development of weapons of mass destruction. When exporting the Renesas Electronics products or technology described in this document, you should comply with the applicable export control laws and regulations and follow the procedures required by such laws and regulations.
- 10. It is the responsibility of the buyer or distributor of Renesas Electronics products, who distributes, disposes of, or otherwise places the product with a third party, to notify such third party in advance of the contents and conditions set forth in this document. Renesas Electronics assumes no responsibility for any losses incurred by you or third parties as a result of unauthorized use of Renesas Electronics products.
- 11. This document may not be reproduced or duplicated in any form, in whole or in part, without prior written consent of Renesas Electronics
- 12. Please contact a Renesas Electronics sales office if you have any questions regarding the information contained in this document or Renesas Electronics products, or if you have any other inquiries, (Note 1) "Renesas Electronics" as used in this document means Renesas Electronics Corporation and also includes its majority-owned subsidiaries.
- (Note 2) "Renesas Electronics product(s)" means any product developed or manufactured by or for Renesas Electronics



#### SALES OFFICES

#### Renesas Electronics Corporation

http://www.renesas.com

Refer to "http://www.renesas.com/" for the latest and detailed information

Renesas Electronics America Inc. 2880 Scott Boulevard Santa Clara, CA 95050-2554, U.S.A. Tel: +1-408-588-6000, Fax: +1-408-588-6130

Renesas Electronics Canada Limited 1101 Nicholson Road, Newmarket, Ontario L3Y 9C3, Canada Tel: +1-905-898-5441, Fax: +1-905-898-3220

Renesas Electronics Europe Limited
Dukes Meadow, Milliboard Road, Bourne End, Buckinghamshire, SL8 5FH, U.K
Tel: +44-1628-651-700, Fax: +44-1628-651-804

Renesas Electronics Europe GmbH

Arcadiastrasse 10, 40472 Düsseldorf, Germany Tel: +49-211-65030, Fax: +49-211-6503-1327

Renesas Electronics (China) Co., Ltd. 7th Floor, Quantum Plaza, No.27 ZhiChunLu Ha Tel: +86-10-8235-1155, Fax: +86-10-8235-7679 i. nunLu Haidian District. Beiiing 100083. P.R.China

Renesas Electronics (Shanghai) Co., Ltd.
Unit 204, 205, AZIA Center, No.1233 Lujiazui Ring Rd., Pudong District, Shanghai 200120, China Tel: +86-21-5877-1818, Fax: +86-21-6887-7858 / -7898

Renesas Electronics Hong Kong Limited
Unit 1601-1613, 16/F., Tower 2, Grand Century Place, 193 Prince Edward Road West, Mongkok, Kowloon, Hong Kong
Tel: +852-2868-9318, Fax: +852 2869-9022/9044

Renesas Electronics Taiwan Co., Ltd. 13F, No. 363, Fu Shing North Road, Taipei, Taiwan Tel: +886-2-8175-9600, Fax: +886 2-8175-9670

Renesas Electronics Singapore Pte. Ltd. 80 Bendemeer Road, Unit #06-02 Hyflux Innovation Centre Singapore 339949 Tel: +65-6213-0200, Fax: +65-6213-0300

Renesas Electronics Malaysia Sdn.Bhd.

Unit 906, Block B, Menara Amcorp, Amcorp Trade Centre, No. 18, Jln Persiaran Barat, 46050 Petaling Jaya, Selangor Darul Ehsan, Malaysia Tel: +60-3-7955-9390, Fax: +60-3-7955-9510

Renesas Electronics Korea Co., Ltd. 11F., Samik Lavied' or Bldg., 720-2 Yeoksam-Dong, Kangnam-Ku, Seoul 135-080, Korea Tel: 482-2558-3737, Fax: 482-2558-5141

© 2013 Renesas Electronics Corporation. All rights reserved.