

## Microminiature Signal Relay

# PC303



### FEATURES

- Microminiature design
- .200 inch DIL spacing
- 7.5 millimeter width
- Meets FCC part 68 voltage surge
- Bifurcated contacts for high sensitivity
- Single coil latching available
- Sealed, immersion cleanable
- Lead Free & RoHS Compliant

**c Fus** File # E86876

#### CONTACT DATA

Material		AgPd + Au (Silver Palladium + Gold Plate)	
Initial Contact	t Resistance	70 mOhm max @ 1mA, 20mV	
Mechanical		1 X 10 <sup>5</sup> Operations	
Service Life	Electrical	1 X 10 <sup>8</sup> Operations	

# UL/CSA RATINGS

Contact Form	DPDT (bifurcated contacts)
Rated Load	2A at 30 VDC
Max. Operating Voltage	220 VDC
Max. Switching Power	60 W
Minimum Permissible Load	10 micro A, 10 mVDC

### COIL DATA

Туре	Coil Voltage	Resistance ohms <u>+</u> 10%	Must Operate Voltage Max. (VDC)	Release Voltage Or Reset Voltage	Maximum Voltage	Coil Power Consumption mW
	3	64.3	2.25	0.3	4.5	140
Single	5	178	3.75	0.5	7.5	140
Side	6	257	4.50	0.6	9.0	140
Stable	9	579	6.75	0.9	13.5	140
.140 W	12	1028	9.00	1.2	18.0	140
	24	2880	18.0	2.4	36.0	200
	3	90	2.25	-2.25	4.5	100
Single	5	250	3.75	-3.75	7.5	100
Coil	6	360	4.50	-4.5	9.0	100
Latching	9	810	6.75	-6.75	13.5	100
.100 W	12	1440	9.00	-9.00	18.0	100
	24	3840	18.0	-18.0	36.0	150

Note: Custom coil voltages within the ranges shown are available on special order.

2 Form C

### **ORDERING INFORMATION**

Example:	PC303	-12	-L1	-x	
Model					
Coil Voltage					
Type of Operation Nil: Single Side Stable L1: Single Coil Latching					
RoHS Compliant Nil: Not Rohs, -X: RoHS Compliant					



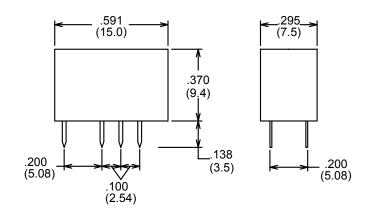
3220 Commander Drive, Suite 102, Carrollton, Texas 75006


Sales: (888)997-3933 Fax: (818) 342-5296 email: sales@pickercomponents.com URL: pickercomponents.com

#### **CHARACTERISTICS**

Туре	Single Side stable	Single Coil Latching	
Operate Time	Less than 4 ms at nominal coil voltage	N/A	
Set Time	N/A	Less than 4 ms at nominal coil voltage	
Release Time	Less than 4 ms at nominal coil voltage	N/A	
Reset Time	N/A	Less than 4 ms at nominal coil voltage.	
Insulation Resistance	1000 Mmegohms min. at 500 VDC, 50% RH		
Dielectric Strength	2000 V rms, 1 min. between coil and contacts and between adjacent parts 1000 V rms, 1 min. between open contacts		
Surge Strength	2500 V, between coil and contacts (FCC Part 68)		
Capacitance	0.4 pf max. between contacts; 0.2 pf max. between adjacent poles; 0.9 pf max. between coil and contacts		
Shock Resistance	Min 750 m/s <sup>2</sup> (75 G)		
Vibration Resistance	10 - 55 Hz; 3.3 mm DA		
Allowable Max. Power Consumption at 20 C	0.4 W		
Ambient Temperature	-40 degrees C to 85 degrees C		
Power Consumption	0.1 to 0.14 W		
Weight	2 grams approx.		

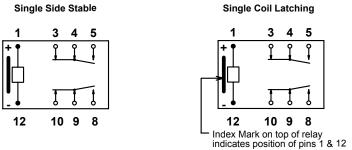
### **Dimensions in Inches (millimeters)** Drawings are 2X actual size





0.1 (2.54) Grid Pattern 8 Holes .032 (0.81)

Single Side Stable



Pin Functions Bottom Views Shown

Notes:

Tolerances + .010 unless otherwise noted On single coil latching set polarity shown



3220 Commander Drive, Suite 102, Carrollton, Texas 75006

Sales: (888)997-3933 Fax: (818) 342-5296 email: sales@pickercomponents.com URL: pickercomponents.com