MORNSUN®

20W, AC-DC converter



FEATURES

- Universal input range:85~264VAC/120~370VDC
- AC and DC all in one (input from the same terminal)
- Meet UL60950,EN60950
- High efficiency, low power consumption, meet energy star standards
- low ripple & noise
- Urtal-slim SIP package
- Protection of output short circuit, over-current, over-voltage
- Three years product warranty
- PCB mounting, Chassis mounting, DIN-Rail mounting



RoHS

LD20 series —— a 20W compact size power converter offered by MORNSUN, small volume. It features universal input voltage, taking both DC and AC input voltage, low power consumption, low ripple& noise, high efficiency, high reliability, 3000VAC safer isolation. It offers good EMC performance, meet IEC/EN61000-4, CISPR22/EN55022, UL60950 and EN60950 standards, and widely used in industrial, electricity, instruments, telecommunication and civil applications. For harsh EMC environment, the application circuit in the datasheet is strongly recommended.

Selection	Guide				
Certification	Model	Output Power	Nominal Output Voltage and Current(Vo/lo)	Efficiency (230VAC,%/Typ.)	Max. Capacitive Load (µF)
	LD20-10B03	11.88W	3.3V/3600mA	74	10000
	LD20-10B05	18W	5V/3600mA	78	10000
UL/CE	LD20-10B12		12V/1660mA	82	5400
	LD20-10B15	20W	15V/1330mA	83	2700
	LD20-10B24		24V/833mA	83	1500

Input Specifications						
Item	Operating Conditions	Min.	Тур.	Max.	Unit	
Innut Voltago Dango	AC input	85		264	VAC	
Input Voltage Range	DC input	120		370	VDC	
Input frequency		47		440	Hz	
h	110VAC		370	-	mA	
Input current	230VAC		240	-		
	110VAC		20	-		
Inrush current	230VAC		40	-	A	
Recommended External Input Fuse (Special package series include fuse)			3.15A/250V,	slow fusing		

Output Specification	S				
Item	Operating Conditions	Min.	Тур.	Max.	Unit
Output Voltage Accuracy	0%-100%		±2(3.3V is ±3)		
Line Regulation	Full load		±0.5		%
Load Regulation	10%-100% load		±1		
Output Ripple & Noise*	20MHz bandwidth (peak-peak value)		50	120	mV
Temperature Drift Coefficient			±0.02		%/°C

MORNSUN®

AC/DC Converter

LD20 Series



Stand-by Power Consumption				0.3	W	
Short Circuit Protection			Continuous,	self-recovery		
Over-current Protection			≥110%lo se	elf-recovery		
Over-voltage Protection			Zener cla	mp diode		
Min. Load		0			%	
	115VAC input	-	15			
Hold-up Time	230VAC input		70		ms	
Note: *Parallel line test method is ac	dopted to test the ripple and noise, pleas	se see AC-DC Converter A	A <i>pplication Notes</i> fo	r specific operation	methods.	

General Spe	cifications						
ltem		Operating Conditions	Min.	Тур.	Max.	Unit	
Isolation Voltage	Input-output	Test time: 1min	3000			VAC	
Operating Tempera	ature		-25		+70		
Storage Temperatu	ire		-25		+105	°C	
Storage Humidity			-		95	%RH	
Malalina Tanana ayadı		Wave-soldering		260±5 ℃;1	time:5~10s	e:5~10s	
Welding Temperatu	ıre	Manual-welding		360±10℃;	360±10°C; time:3~5s		
Switching Frequenc	су			100	_	kHz	
D D .!!		+40℃~+70℃	2.5		_		
Power Derating		-25°C~0°C	1.0		_	%/℃	
Safety Standard		IEC60950/EN60950/UL60950					
Safety-regulated C	ertification	EN60950/UL60950					
Safety Class		CLASSII					
Hot Plug		Unavailable					
MTBF		MIL-HDBK-217F@25°C > 300,000 h					

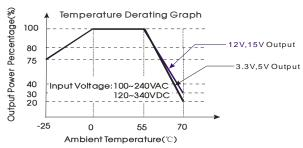
Physical Specific	cations cations	
Casing Material		Black flame-retardant and heat-resistant plastic (UL94-V0)
	Horizontal package	53.80*28.80*23.50 mm
	A2 wiring package	96.10*54.00*32.00 mm
Package Dimensions	A4 rail package	96.10*54.00*36.60 mm
	A2S wiring package	76.00*31.50*32.30 mm
	A4S rail package	76.00*31.50*36.90 mm
Weight	Horizontal package/ A2 wiring package/ A4 rail package/ A2S wiring package/ A4S rail package	60g/110g/150g/80g/100g(Typ.)
Cooling method		Free air convection

EMC Sp	pecifications		
EMI	Conducted Disturbance	CISPR22/EN55022, CLASS B (Without External Circuit)	
CIVII	Radiated Emission	CISPR22/EN55022, CLASS B (Without External Circuit)	
	Electrostatic Discharge	IEC/EN61000-4-2 ±6KV / ±8KV	Perf. Criteria B
	Radiation Immunity	IEC/EN61000-4-3 10V/m	perf. Criteria A
	EFT	IEC/EN61000-4-4 ±4KV (Without External Circuit)	perf. Criteria B
	Course Inspection that	IEC/EN61000-4-5 ±2KV (Without External Circuit)	perf. Criteria B
EMS	Surge Immunity	IEC/EN61000-4-5 ±4KV/6KV (See Fig. 2 for recommended circuit)	perf. Criteria B
	Conducted Disturbance immunity	IEC/EN61000-4-6 10 Vr.m.s	perf. Criteria A
	Immunity for Power frequency magnetic field	IEC/EN61000-4-8 10A/m	perf. Criteria A
	Immunities of voltage dip, drop and short interruption	IEC/EN61000-4-11 0%-70%	perf. Criteria B

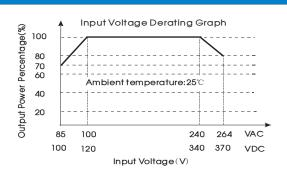
MORNSUN®

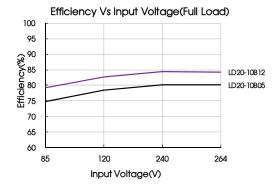
MORNSUN®

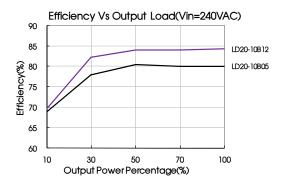
Product Characteristic Curve



Note: Input voltage should be derated based on temperature derating when it is 85~100VAC/240~264VAC/100~120VDC/340~370VDC.







Design Reference

1. Typical application circuit

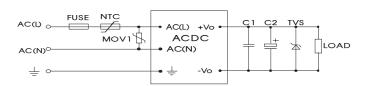


Fig. 1: Typical application circuit

Model	C1	C2	TVS
LD20-10B03		220µF/10V	SMBJ7.0A
LD20-10B05		220µF/10V	SMBJ7.0A
LD20-10B12	1µF/50V	120µF/25V	SMBJ20A
LD20-10B15		120µF/25V	SMBJ20A
LD20-10B24		68µF/35V	SMBJ30A

Note:

Output filtering capacitor C2 is electrolytic capacitor, it is recommended to apply electrolytic capacitor with high frequency and low resistance. For capacitance and current of capacitor please refer to manufacture's datasheet. Capacitance withstand voltage derating should be 80% or above. C1 is ceramic capacitor, which is used to filter high-frequency noise. TVS is a recommended component to protect post-circuits if converter fails.

2. EMC solution-recommended circuit

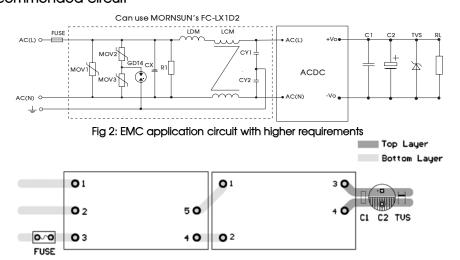


Fig 3: Recommended EMC circuit-PCB layout

Suggestions for safety regulation and wiring width: wire width ≥3mm, distance between wires ≥6mm, and distance between wire and ground ≥6mm

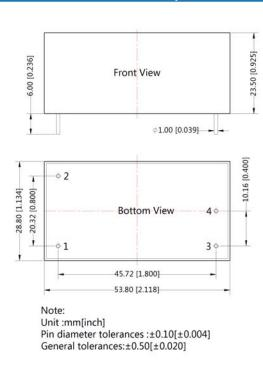
MORNSUN®




Element model	Recommended value	Element model	Recommended value
MOV1	S20K350	LDM	5uH
MOV2	S10K300	LCM	10mH, recommended to use MORNSUN's FL2D-Z5-103
MOV3	S10K300	GDT4	EM3600XS
CX	0.15µF/300VAC	FUSE	3.15A/250V, slow fusing,
CY1, CY2	2.2nF/400VAC	FC-LX1D2	4KV/6KV EMC filter
R1	1MΩ/2W	-	

3. For more information Please find application notes on www.mornsun-power.com

Dimensions and Recommended Layout

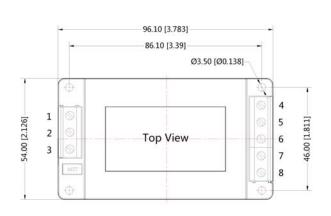




Note:Grid 2.54*2.54mm


Pin-Out		
Pin	Function	
1	AC(N)	
2	AC(L) +Vo	
3	+Vo	
4	-Vo	

LD20-10BXXA2 Dimensions



Pin	Function
1	NC
2	AC(N)
3	AC(L)
4	+Vo
5	NC
6	-Vo
7	NC
8	NC

THIRD ANGLE PROJECTION (

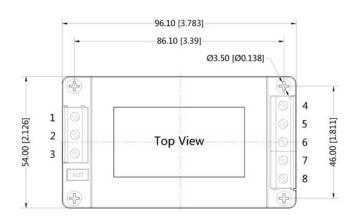


Note: Unit:mm[inch] Wire range : 24~12 AWG General tolerances:±0.50[±0.020]

MORNSUN®

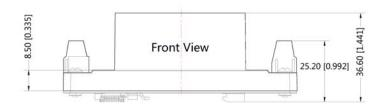
MORNSUN®

LD20-10BXXA4 Dimensions



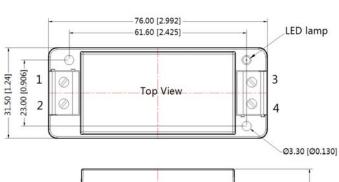
Pin	Function
1	NC
2	AC(N)
3	AC(L)
4	+Vo
5	NC
6	-Vo
7	NC
8	NC

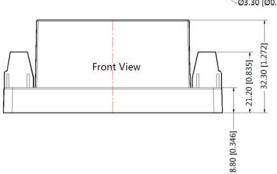
THIRD ANGLE PROJECTION ()



Note: Unit:mm[inch] Wire range : 24~12 AWG General tolerances:±0.50[±0.020]

LD20-10BXXA2S Dimensions







Pin-Out	
Pin	Function
1	AC(N)
2	AC(L)
3	+Vo
4	-Vo

Note:

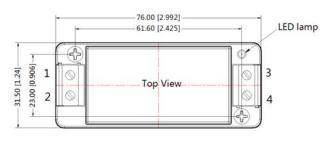
Unit:mm[inch]

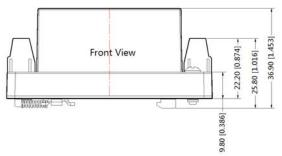
Wire range: 24~12 AWG

General tolerances: ±0.50[±0.020]



LD20-10BXXA4S Dimensions







Pin-Out	
Pin	Function
1	AC(N)
2	AC(L)
3	+Vo
4	-Vo

Note:

Unit:mm[inch]

Wire range: 24~12 AWG

General tolerances: ±0.50[±0.020]

Note:

- 1. Packing Information please refer to 'Product Packaging Information'. The Packing bag number of Horizontal package: 58220021, the Packing bag number of A2/A4 package:58220010, the Packing bag number of A2S/ A4S package:58220010;
- 2. Unless otherwise specified, data in this datasheet should be tested under the conditions of Ta=25°C, humidity<75% when inputting nominal voltage and outputting rated load;
- 3. All index testing methods in this datasheet are based on our Company's corporate standards;
- 4. The performance indexes of the product models listed in this manual are as above, but some indexes of non-standard model products will exceed the above-mentioned requirements, and please directly contact our technician for specific information;
- 5. We can provide product customization service;
- 6. Specifications of this product are subject to changes without prior notice.

Mornsun Guangzhou Science & Technology Co., Ltd.

Address: No. 5, Kehui St. 1, Kehui Development Center, Science Ave., Guangzhou Science City, Luogang District, Guangzhou, P. R. China Tel: 86-20-38601850-8801 Fax: 86-20-38601272 E-mail: info@mornsun.cn

MORNSUN®