## Panasonic

### 3.5 mm×2.9 mm SMD Light Touch Switches



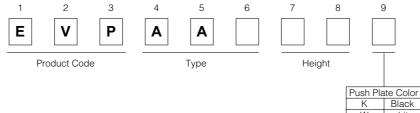
### Features

- External dimensions : 3.5 mm×2.9 mm, Height 1.7 mm
- High operating force available (Operating force : 5.0 N max.)
- Optional ground terminal

### Recommended Applications

- Operation switches for portable electronic equipment (Mobile phones, Digital still cameras, etc.)
- Operating switches for keyless entry systems

### Explanation of Part Numbers



IX	Diack
W	white
Q	gray

### Specifications

Туре		Snap action/Push-on type SPST		
	Rating	10 µA 2 Vdc to 20 mA 15 Vdc (Resistive load)		
Electrical	Contact Resistance	100 m $\Omega$ max.		
	Insulation Resistance	100 M $\Omega$ min. (at 100 Vdc)		
	Dielectric Withstanding Voltage	250 Vac for 1 minute		
	Bouncing	10 ms max. (ON, OFF)		
	Operating Force	1.0 N, 1.6 N, 2.4 N, 3.5 N, 5.0 N		
Mechanical	Travel	0.15 mm±0.1 mm		
Endurance	Operating Life	1000000 cycles min. (1.0 N) 200000 cycles min. (1.6 N, 2.4 N, 3.5 N) 100000 cycles min. (5.0 N)		
Operating Temperature		−40 °C to +85 °C		
Storage Temperature		-40 °C to +85 °C (Bulk) -20 °C to +60 °C (Taping)		
Minimum Quantity/Packing Unit		5000 pcs. Embossed Taping (Reel Pack)		
Quantity/Carton		25000 pcs.		

Design and specifications are each subject to change without notice. Ask factory for the current technical specifications before purchase and/or use. Should a safety concern arise regarding this product, please be sure to contact us immediately.

# Panasonic

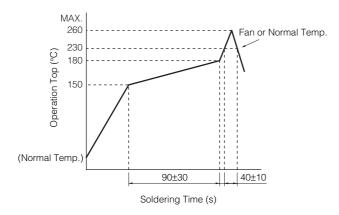
### Dimensions in mm (not to scale)

EVPAA				
(Embossed Taping)				
Thickness : 1.7 mm				
With J-bent terminals				
Part Numbers		nce ±0.2)	Image: Constraint of the second state of the second st	
EVPAA002K	Without	1.0 N	Black	1000000 cycles
EVPAA102K	With	1.0 N	Black	1000000 cycles
EVPAA202K	Without	1.6 N	Black	200000 cycles
EVPAA302K	With	1.6 N	Black	200000 cycles
EVPAA402W	Without	2.4 N	White	200000 cycles
EVPAA502W	With	2.4 N	White	200000 cycles
EVPAA602W	Without	3.5 N	White	200000 cycles
EVPAA702W	With	3.5 N	White	200000 cycles
EVPAA802Q	Without	5.0 N	Grey	100000 cycles
EVPAA902Q	With	5.0 N	Grey	100000 cycles

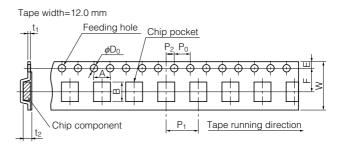
Design and specifications are each subject to change without notice. Ask factory for the current technical specifications before purchase and/or use. Should a safety concern arise regarding this product, please be sure to contact us immediately.

## Panasonic

### Recommended Reflow Soldering Conditions



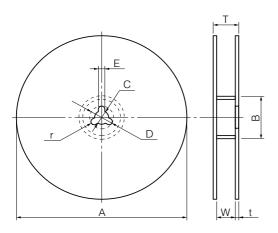
Embossed Carrier Taping



Unit: mm

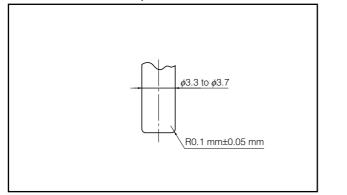
Part No.	Height	А	В	W	F	E	P1	P2	Pº	D0 Dia	t1	t2
EVPAA	1.7	4.5±0.2	3.8±0.2	12.0±0.3	5.5±0.1	1.75±0.10	8.0±0.1	2.0±0.1	4.0±0.1	1.5 <sup>+0.1</sup>	0.3±0.1	1.85±0.20

• Standard Reel Dimensions in mm (not to scale)

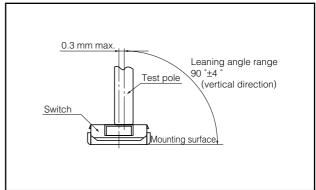


Item	А	В	С	D	E
Rate (mm)	\$\$\$0.0±2.0	\$0.0±1.0	\$\$\phi13.0±0.5	<i>ф</i> 21.0±1.0	2.0±0.5
Item	W	Т	t	r	
Rate (mm)	13.5±1.0	17.5±1.0			

#### Recommended Shape of Test Pole



#### Recommended Operating Conditions



Design and specifications are each subject to change without notice. Ask factory for the current technical specifications before purchase and/or use. Should a safety concern arise regarding this product, please be sure to contact us immediately.