

# PAW3515DB SERIES USB OPTICAL MOUSE SINGLE CHIP

## **General Description**

The PAW3515DB is an ultra low cost CMOS process optical mouse sensor single chip with USB interface that serves as a non-mechanical motion estimation engine for implementing a computer mouse. The PAW3515DB also embedded internal RC function to replace external resonator for BOM cost reduction and supported flexibility function change by programmer for easy and fast production.

#### **Features Key Specification USB** interface Wide operating supply range **Power Supply** 4.25V ~ 5.5V Single power supply Optical motion estimation technology USB Interface **Complete 2-D motion sensor Optical Lens** 1:1 Accurate motion estimation over a wide range of surfaces Speed Up to 30 inches/sec High speed motion detection up to 30 inches/sec Acceleration Up to 8g Power saving mode during times of no movement Supports three buttons (R, M, L) and three axes 400/500/600/800/1000(default)/ Resolution (X, Y, Z) output 1200/1600 □ Z-axis support mechanical input 3300 frames/sec Frame Rate ☐ Internal RC oscillation without external resonator 10mA @Mouse moving (Normal) □ USB spec. **Operating Current** 5mA @Mouse not moving (Sleep) > Complete Universal Serial Bus specs V2.0 480uA @USB suspend (Suspend) compatibility Staggered DIP8 type Package ➤ Compliant to the USB specification version 2.00 > Complete USB HID specs V1.11 compatibility

# **Ordering Information**

serial interface engine

Flexibility function change

> Integrated USB transceiver and 1.5Mbps USB

Sensor Part Number	СРІ	Туре	Interface
PAW3515DB-VJZA	1000	3D3B	U+P
PAW3515DB-VJYA	1000	3D3B	U

# **PAW3515DB Series**

# 1. Pin Configuration

# 1.1 Pin Description

Pin#	Name	Type	Definition
1	MFIO_1 (LED)	I/O	Share pin for LED power/BM
2	VDD5V	PWR	Chip power VDD, 5.0V
3	Z1	I/O	Z axis, support mechanical scroller input
4	Z2	I/O	Z axis, support mechanical scroller input
5	MFIO_2 (SW)	I/O	Share pin for LED control pin/BL/BR
6	VSS	GND	Chip ground
7	D-/DATA	I/O	USB D- or PS/2 mouse data line
8	D+/CLK	I/O	USB D+ or PS/2 mouse clock line

# 1.2 Pin Assignment for Sensor Rotate 0°, +90°, -90°, 180°

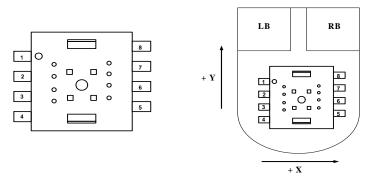


Figure 1. Top View Pinout

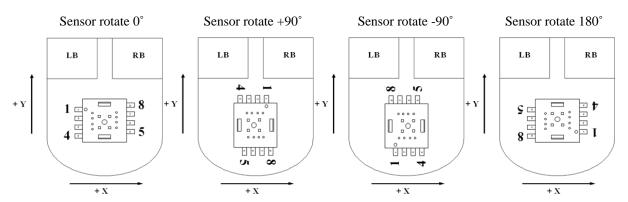


Figure 2. Top View of Mouse

# 2. Block Diagram and Operation

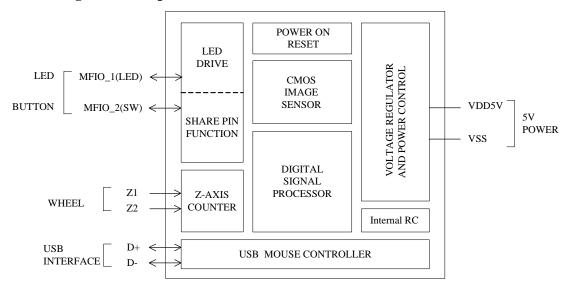


Figure 3. Block Diagram

The PAW3515DB supports X, Y, Z three axes, and L, R, M three buttons under USB mode. It is a CMOS process optical mouse sensor single chip with USB interface that serves as a non-mechanical motion estimation engine for implementing a computer mouse.

The PAW3515DB is in a 8-pin optical package and comes with the resolution of 1000 counts per inch (CPI) and the rate of motion up to 30 inches per second. It includes USB interface so that no mouse controller is needed to interface through USB. The PAW3515DB can receive command and echo status or data format, both complete Universal Serial Bus® spec V2.0 and USB HID spec V1.11 compatibility. It is also a cost effective solution to support USB Mouse.

### **PAW3515DB Series**

# 3. Referencing Application Circuit

# 3.1 3D3B Application Circuit

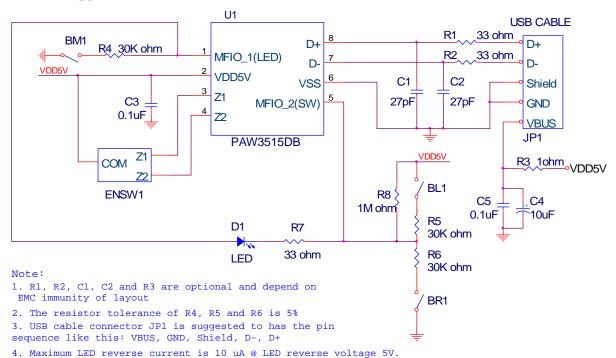


Figure 4. Application Circuit for PAW3515DB