

SPECIFICATION

Part No. : EMPCB.SMAFSTJ.C.HT

Product Name : SMA (F) Jack For Edge PCB Mount

Feature : SMA(F) Jack

Straight Edge Mount PCB Jack

Frequency Range: 12.4GHz

Finish: Nickel

Leg Length: 3.8mm

Total Length: 13.3mm

RoHS Compliant





1. Introduction

The EMPCB.SMAFSTJ.C.HT connector was designed to be mounted on a PCB edge. The edge mount configuration allows the connector to be easily slotted onto a PCB board; the maximum thickness of PCB that the connector can be used with is 0.8mm. The connector pin is directly soldered onto pads on the PCB. The connector is a standard SMA (F) Jack. The SMA connector is the most popular type connector for RF applications. Taoglas connectors are all RoHS compliant.

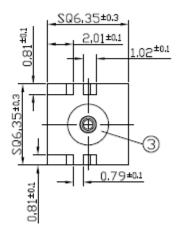
2. Specification

ELECTRICAL					
Impedance	50Ω				
Frequency Range	0∼12.4 GHz				
Working Voltage	Max. 335 Vrms				
Insulation Resistance	Min. 5000M ohms				
MECHANICAL					
Connector Dimension	6.35 X 6.35 X13.3 mm				
Max. Thickness PCB acceptable	0.8 mm				
Connector Pin Diameter	0.76 mm				
Connector Type	SMA (F) to PCB Edge Mounted				
ENVIRONMENTAL					
RoHS compliant					

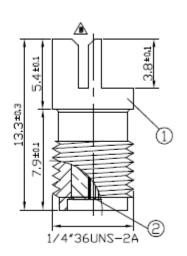


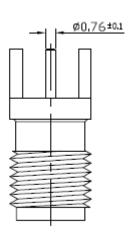
3. Connector Drawing

Front Vlew



Side View





	Name	Material	Finish	QTY
1	Body	Brass	Nickel	1
2	Pin	Brass	Gold	1
3	Insulator	Teflon	White	1

Taoglas makes no warranties based on the accuracy or completeness of the contents of this document and reserves the right to make changes to specifications and product descriptions at any time without notice.

Taoglas reserves all rights to this document and the information contained herein. Reproduction, use or disclosure to third parties without express permission is strictly prohibited. Copyright © 2012, Taoglas Ltd.