

SPECIFICATION

Part No. : **CGGP.18.4.C.02**

Product Name : 18mm Ceramic GPS/GLONASS Patch Antenna,

1575-1610MHz

Features : Wide-band Operation

18mm*18mm*4mm

3dBiC Peak Gain (on 70mm*70mm

ground-plane)

Pin type

Automotive TS16949 Production and Quality

Approved

RoHS compliant







1. Introduction

This 18mm ceramic GPS/Glonass patch antenna, by means of a double resonance design, has unique wide-band operation over the whole operating bands of GPS and Glonass systems from 1575MHz to 1610MHz. The antenna achieves best in class right hand circularly polarized gain with good axial ratio characteristics mitigating multi-path effects which is vital to improved S/N carrier ratio and faster locking times on the device itself. It is mounted via pin and double-sided adhesive.

This antenna has been tuned for a centre position on a 70mm*70mm ground-plane. It is manufactured and tested in a TS16949 first tier automotive approved facility. For further optimization to customer specific device environments where positioning is off centre or on different ground-plane sizes, custom tuned patch antennas can be supplied. For more details please email sales@taoglas.com

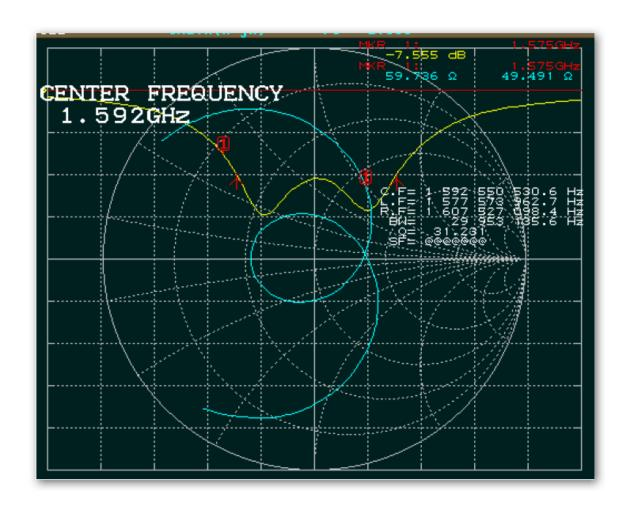
2. Specification

ELECTRICAL							
Range of Receiving Frequency	GPS: 1575.42±1.023MHz GLONASS: 1602±5MHz						
Center Frequency	1592MHz ± 3MHz						
VSWR	2.4 max						
Gain at Zenith	+3.0 dBic typ.						
Polarization	RHCP						
Impedance	50 ohms						
MECHANICAL							
Ceramic Dimension	18mm x 18mm x 4mm						
Pin Diameter	0.9mm						
Pin Length	1.8mm						
ENVIRONMENTAL							
Operation Temperature	-40°C to 85°C						
Humidity Non-condensing 65°C 95%							

^{*} Antenna properties were measurement with the antenna mounted on 70*70mm Ground Plane



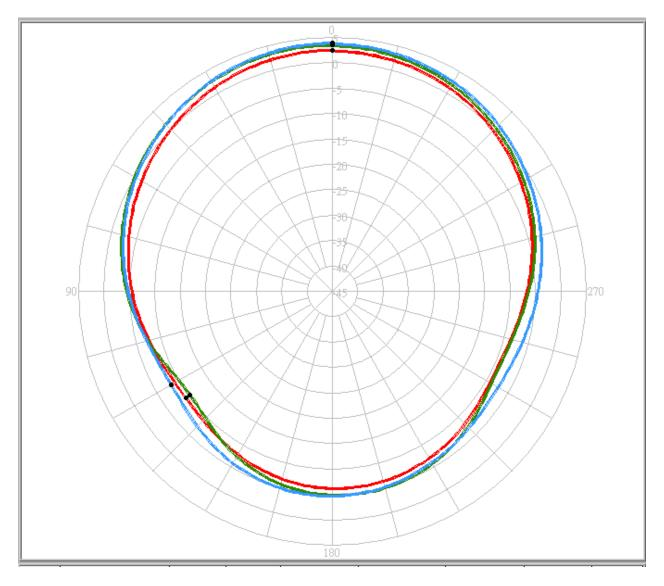
3. Antenna S11 Properties - 1592 MHz Typical Return Loss, SWR, Impedance, measured on the test fixture





4. Antenna Radiation Properties

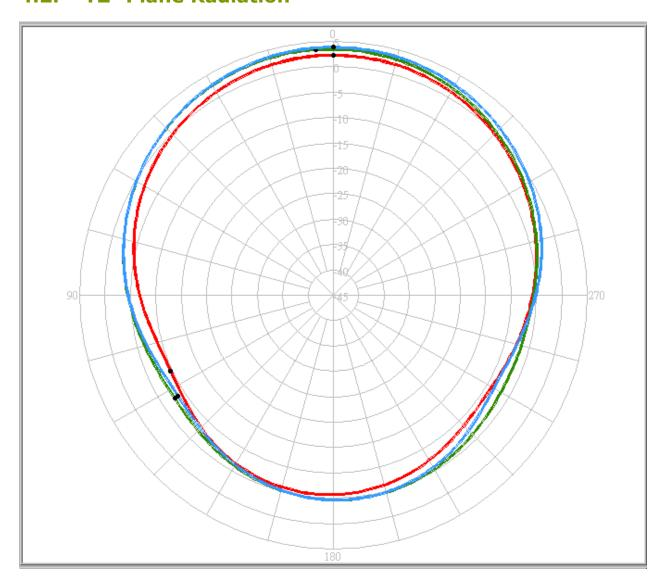
4.1. XZ - Plane Radiation



Item	XZ-plane			
1575 MHz	2.49 dBi			
1592 MHz	3.47 dBi			
1608 MHz	3.85 dBi			



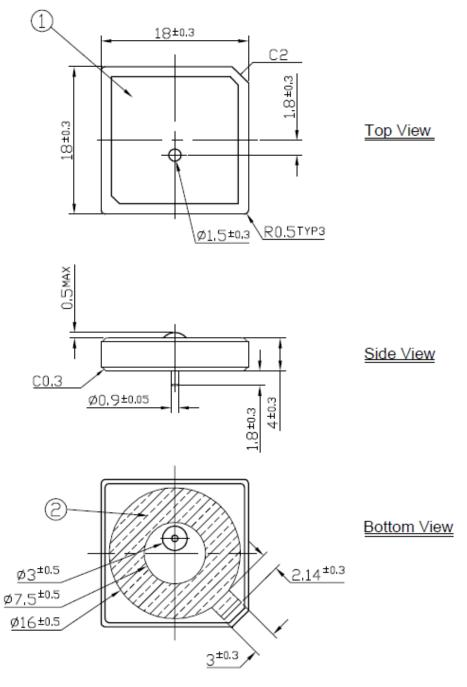
4.2. YZ- Plane Radiation



Item	YZ-plane			
1575 MHz	2.33 dBi			
1592 MHz	3.49 dBi			
1608 MHz	3.88 dBi			



5. Mechanical Drawing



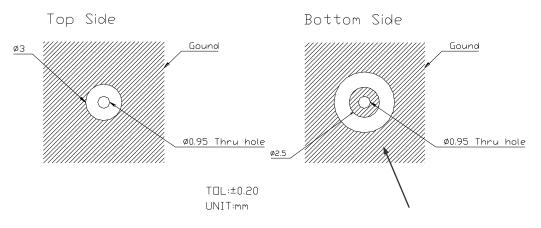
	Name	Material	Finish	QTY	NOTES:
1	CGGP.18 Patch 18x18x4	Ceramic	Clear	1	1.Double sided adhesive area.
2	Double sided Adhesive	NITTO 5015	White Liner	1	

SPE-11-8-098/D/SS

Page 6 of 9



6. PCB Footprint Recommendation

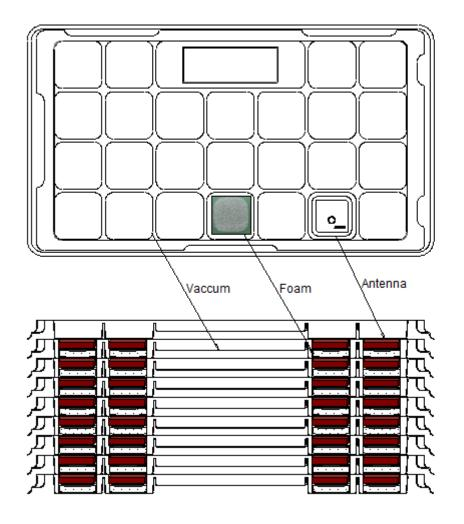


Unit: mm



7. Packaging

7.1. Inner Tray



25 pieces per tray200 pieces per inner carton800 pieces per outer carton



7.2. Carton

