

### features



- Ø6.35mm mounting
- Black anodised aluminium housing, sealed to IP67
- Internal reverse protection diode fitted as standard in all voltage models
- Smoked lens
- · Flying lead terminations available
- · Ideal for high vibration applications
- Pack Quantity = 10 Pieces

## specifications

Typical characteristics ( $Ta = 25^{\circ}C$ )

Part Number	Colour	Voltage Vac/dc	Current DC (mA)	Luminous Intensity (mcd)	Wave Length (nm)	Operating Temp. (°C)	Storage Temp. (°C)	De-rating Graphs
612-301-21	Red	12 Vdc	20	900	660	-40 - +85	-40 - +85	Α
612-325-21	Yellow	12 Vdc	20	3500	590	-40 - +100	-40 - +120	Y
612-324-21	Green	12 Vdc	20	36000	523	-30 - +85	-40 - +100	R
612-934-21	Blue	12 Vdc	20	7485	468	-30 - +85	-40 - +100	R
612-301-23	Red	24-28 Vdc	20	900	660	-40 - +85	-40 - +85	Α
612-325-23	Yellow	24-28 Vdc	20	3500	590	-40 - +100	-40 - +120	Y
612-324-23	Green	24-28 Vdc	20	36000	523	-30 - +85	-40 - +100	R
612-998-23	White	24-28 Vdc	20	12900	* See below	-30 - +85	-40 - +100	Н

998	*Typical emission colour White				
х	0.287	0.283	0.330	0.330	
у	0.295	0.305	0.360	0.339	

<sup>^ =</sup> Voltage for 20mA product is Vf at 20mA, not Vopr

#### to order

to order please contact us on: t: +44 (0)1229 582 430

f: +44 (0)1229 585 155 e: sales@marl.co.uk w: www.leds.co.uk

© marl international limited technical documentation has been designed by marl international limited for the intention of providing information, which must not be copied or released to a third party without prior written consent from marl international limited, the information provided does not constitute part of any order or contract and should not be regarded as a representation relating to either products or service, no responsibility can be assumed for inaccuracies or printing errors, marl international limited reserve the right to alter without notice the specification or any conditions of supply for product or service.





inel lamps

pertormance panel

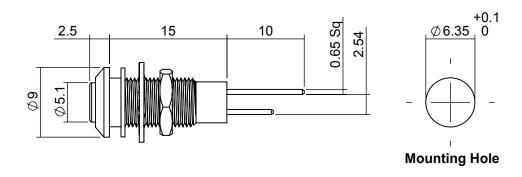
<sup>-</sup> Products must be de-rated according to the de-rating information. Each de-rating graph refers to specific LEDs. Please refer to graphs on page 3.

<sup>-</sup> Luminous intensity is measured at 20mA on a discrete LED unless otherwise stated.

<sup>-</sup> Intensities (Iv) and colour shades of white (x, y co-ordinates) may vary between LEDs within a batch



### technical data



Dimensions in mm (typical) Not to scale Anode termination denoted by red indicator Mounting hole to be clean and burr free

## housing material

push on connectors

Body
Nut
Panel Seal
Fresnel Lens
Encapsulation
Lock Washer
Termination
Header

Black Anodised Aluminium
Bright Nickel Plated Brass
Viton
Polycarbonate
Epoxy
Spring Steel
Tin plated phosphor bronze

\_\_\_\_

11.8

ng Steel 909-000-00 is gold plated, 910-000-00 is plated phosphor bronze tin plated - for use with 612 series lamps.

Dimensions in mm (typical). Not to scale.

## technical characteristics

Series	Max. Power Dissipation	Max. Reverse Voltage	Panel Cutout	Nut Mounting Torque	Min. Mounting Centres	Max. Panel Thickness
612	500	3*/75^	6.35	0.6	11.0	1.5 - 7.0
units	mW	Vdc	mm	Nm	mm	mm

<sup>\* =</sup> Current Version ^ = Voltage Version

## optional flying lead terminations

Order Code Suffix	Supply Voltage	Wire Colour	Wire Length	No/Diameter of Conductor	<u>Diameter</u> Insulation	Comments
19	DC products	Red-anode/ Black-cathode	1000mm	19/0.15mm	1.2mm	Customised lengths available

### to order

to order please contact us on: t: +44 (0)1229 582 430 f: +44 (0)1229 585 155

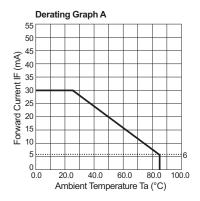
e: sales@marl.co.uk w: www.leds.co.uk

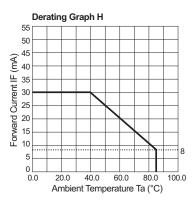


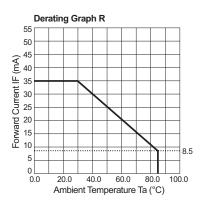


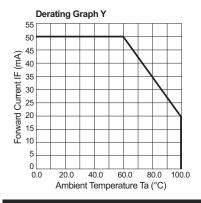


## de-rating information









### also available

## Part numbers also available in the 612 series:

Part	Colour	Voltage Part		Colour	Voltage
Number	Colour	Vopr	Number	Colour	Vopr
612-301-04	Red	20 mA dc	612-309-04-15	Yellow	20 mA dc
612-301-04-15	Red	20 mA dc	612-309-20-15	Yellow	5/6 Vdc
612-301-20	Red	5/6 Vdc	612-309-22	Yellow	24 Vdc
612-301-21-15	Red	12 Vdc	612-309-23	Yellow	28 Vdc
612-301-22	Red	24 Vdc	612-309-24	Yellow	48 Vdc
612-301-22-15	Red	24 Vdc	612-312-04	Green	20 mA dc
612-301-23-19	Red	28 Vdc	612-312-04-15	Green	20 mA dc
612-303-04	Red	20 mA dc	612-312-20	Green	5/6 Vdc
612-303-04-15	Red	20 mA dc	612-312-20-15	Green	5/6 Vdc
612-303-20	Red	5/6 Vdc	612-312-22	Green	24 Vdc
612-303-20-15	Red	5/6 Vdc	612-312-22-51	Green	24 Vdc
612-303-21	Red	12 Vdc	612-312-23	Green	28 Vdc
612-303-23	Red	28 Vdc	612-324-04	Green	20 mA dc
612-303-24	Red	48 Vdc	612-324-04-15	Green	20 mA dc
612-306-22	Orange	24 Vdc	612-324-21-15	Green	12 Vdc
612-309-04	Yellow	20 mA dc	612-324-22	Green	24 Vdc

Part	Colour	Voltage	
Number	Colour	Vopr	
612-325-04	Yellow	20 mA dc	
612-325-04-15	Yellow	20 mA dc	
612-325-21-15	Yellow	12 Vdc	
612-325-22	Yellow	24 Vdc	

The products listed here illustrate all of the options available to order. These products may have custom modifications that alter their operation beyond the generic information contained within this datasheet. Please contact sales for further information.

\* = These products do not contain integral resistors

### to order

to order please contact us on: t: +44 (0)1229 582 430 f: +44 (0)1229 585 155

e: sales@marl.co.uk w: www.leds.co.uk







## also available continued

Part	Colour	Voltage	
Number	Colour	Vopr	
612-330-00-50	Red/Green	3.3 Vdc	
612-330-04-15	Red/Green	20 mA dc	
612-330-20-15	Red/Green	5/6 Vdc	
612-330-20-50	Red/Green	5/6 Vdc	
612-330-22	Red/Green	24 Vdc	
612-330-23	Red/Green	28 Vdc	
612-332-04-15	Green/Yellow	20 mA dc	
612-934-04	Blue	20 mA dc	
612-934-22	Blue	24 Vdc	

### to order

to order please contact us on: t: +44 (0)1229 582 430 f: +44 (0)1229 585 155 e: sales@marl.co.uk w: www.leds.co.uk







## design considerations

#### Electro-Static Discharge (ESD)

Build up of electro-static discharge occurs in many situations involving people moving and handling products. The range of possible situations is very diverse but voltage levels as high as several thousand volts can and do arise in many individual situations. When an operator charged up to these levels handles a static sensitive device, there is a very probable likelihood that the device will be irreversibly damaged. It is essential that precautions are taken at all stages during manufacture and assembly of these products. Although LEDs were never considered to be static sensitive devices, changes in manufacturing technology and materials used to produce higher intensity products over a large range of the wavelength spectrum have changed this. Marl has an approved system of ESD control from goods in, through production and into final packing and despatch. Marl recommend all users of LED based products follow the guidelines of BS 100015.

#### **Power De-Rating**

The forward voltage/ current value of an LED is dependant upon the ambient temperature of the environment in which it is operated. Therefore, care must be taken to operate the LED at the correct voltage/ current values, depending upon the ambient temperature. Consequently, a recommendation regarding operating voltages and currents is given in order to address these temperature effects. This recommendation is termed 'de-rating'. It is usual for forward voltages and currents to be specified for ambient temperature of 25°C. However, because the values of these qualities vary with temperature, please refer to the de-rating graphs for correct operation. Marl accept no liability for any product that is operated higher than the stated voltage.

#### to order

to order please contact us on: t: +44 (0)1229 582 430 f: +44 (0)1229 585 155 e: sales@marl.co.uk w: www.leds.co.uk



