
Fine Pitch SMT Board to Board Connectors



Series 5602



Series 5602 is a two-piece 0.4mm pitch, PCB stacking connector. Offered at a 1.5mm stack height, Series 5602 is ideal for high density packaging applications.

Market applications include mobile PC's, PDA's, DVD, Cell Phones and Digital Cameras.

FEATURES

0.4mm fine pitch and low profile connector, with stacking height of 1.5mm. These features result in the highest density stacking connector in the industry.

The connector design provides for an audible click, which confirms that the contacts are properly mated.

Offered with, and without, metal strain relief and boss.

Designed to prevent solder wicking.

Enclosed SMT contacts, provide for high density routing, by allowing traces to be located under the connector.

Ideal for FPC to PCB connections.

Compatible with high temperature, lead free, soldering processes.

Packaging consists of 2,000 connectors per reel.

SPECIFICATIONS

Series 5602

Mated Height 1.5mm

Pitch 0.4mm

Current 0.4A Max

Voltage 50V Max

D.W. Voltage 250V Max/min.

Mating Cycles 30

Fine Pitch SMT Board to Board Connectors



Series 5602 - 1.5mm Mated Height, without Strain Relief

2 - Ø0.65 +0.10 -0 (0.026 +0.004 -0)

PLUG A ±0.1 (0.004) 0.40 (0.016)-TYP. . 2.66 (0.105) 0.17 (0.007) (0.007) 0.60 (0.024) _0.60 (0.024) 2.00 (0.079) 0.22 (0.009) (0.007) 1.20 (0.047) 0.50 ±0.05 (0.020 ±0.002) 0.60 ±0.08 -(0.024) ±0.031) D ±0.10 (0.004) 0.70 ±0.10 (0.028 ±0.004) A ±0.05 (0.002) 0.60 ±0.05 (0.024 ±0.002) 0.40 ±0.05 (0.016 ±0.002) TYP 0000 0000 4.00 (0.157) REC OUTLINE

_0000

+0.23 ±0.03 (0.009±0.001) D ±0.05 (0.002)

C REC OUTLINE RECOMMENDED P.C. BOARD LAYOUT

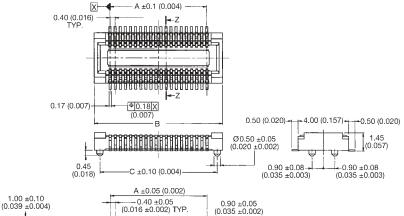
No. of	Dimension			
Pos.	Α	В	С	D
020	3.6	5.1	6.1	4.5
	(0.142)	(0.201)	(0.205)	(0.177)
024	4.4	5.9	6.9	5.3
	(0.173)	(0.232)	(0.272)	(0.209)
030	5.6	7.1	8.1	6.5
	(0.220)	(0.280)	(0.319)	(0.256)
034	6.4	7.9	8.9	7.3
	(0.252)	(0.311)	(0.350)	(0.287)
040	7.6	9.1	10.1	8.5
	(0.705)	(0.358)	(0.571)	(0.335)
050	9.6	11.1	12.1	10.5
	(0.378)	(0.437)	(0.478)	(0.413)
060	11.6	13.1	14.1	12.5
	(0.457)	(0.516)	(0.555)	(0.492)
070	13.6	15.1	16.1	14.5
	(0.535)	(0.594)	(0.634)	(0.571)
080	15.6	17.1	18.1	16.5
	(0.614)	(0.673)	(0.713)	(0.650)

RECEPTACLE

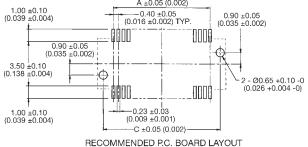
±0.10 ±0.004) 3 ±0.10 3 ±0.004)- Θ

±0.05 —

0.70



No. of	Dimension				
Pos.	Α	В	С		
020	3.6	6.1	5.2		
	(0.142)	(0.240)	(0.20)		
024	4.4	6.9	6.0		
	(0.173)	(0.272)	(0.236)		
030	5.6	8.1	7.2		
	(0.220)	(0.319)	(0.283)		
034	6.6	8.9	8.0		
	(0.260)	(0.350)	(0.315)		
040	7.6	10.1	9.2		
	(0.705)	(0.571)	(0.709)		
050	9.6	12.1	11.2		
	(0.378)	(0.476)	(0.441)		
060	11.6	14.1	13.2		
	(0.457)	(0.555)	(0.520)		
070	13.6	16.1	15.2		
	(0.535)	(0.634)	(0.598)		
080	15.6	18.1	17.2		
	(0.614)	(0.713)	(0.677)		



HOW TO ORDER X4 5602 **Prefix Series** Number 14 = Plug

XXX Number of

030

034 040 050

060

070 080

Variation Code

00X

829 **Finish**

Code

24 = Receptacle

Positions 0 = Without Strain Relief 020 024

and without Boss = Without Strain Relief and with Boss

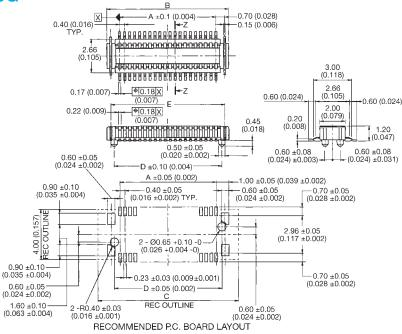
Parts are supplied in tape and reel packaging with 2000 pieces per reel.

Fine Pitch SMT **Board to Board Connectors**



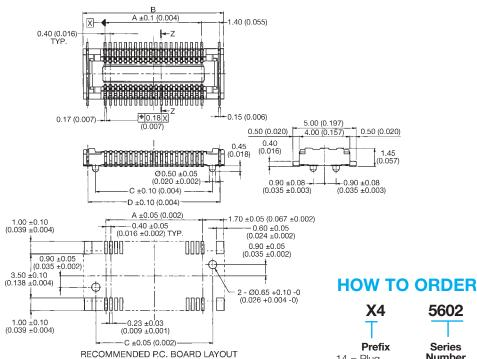
Series 5602 - 1.5mm Mated Height, with Strain Relief

PLUG



No. of	Dimension				
Pos.	Α	В	С	D	E
020	3.6	5.6	7.1	4.5	5.0
	(0.142)	(0.220)	(0.280)	(0.177)	(0.197)
024	4.4	6.4	7.9	5.3	5.8
	(0.173)	(0.252)	(0.3112)	(0.209)	(0.228)
030	5.6	7.6	9.1	6.5	7.0
	(0.220)	(0.299)	(0.358)	(0.256)	(0.276)
034	6.4	8.4	9.9	7.3	7.8
	(0.252)	(0.331)	(0.390)	(0.287)	(0.307)
040	7.6	9.6	11.1	8.5	9.0
	(0.705)	(0.378)	(0.437)	(0.335)	(0.354)
050	9.6	11.6	13.1	10.5	11.0
	(0.378)	(0.457)	(0.516)	(0.413)	(0.433)
060	11.6	13.6	15.1	12.5	13.0
	(0.457)	(0.535)	(0.594)	(0.492)	(0.512)
070	13.6	15.6	17.1	14.5	15.0
	(0.535)	(0.614)	(0.673)	(0.571)	(0.591)
080	15.6	17.6	19.1	16.5	17.0
	(0.614)	(0.693)	(0.752)	(0.650)	(0.669)

RECEPTACLE



No. of	Dimension				Dimension		
Pos.	Α	В	С	D			
020	3.6	7.1	5.2	6.4			
	(0.142)	(0.280)	(0.205)	(0.252)			
024	4.4	7.9	6.0	7.2			
	(0.173)	(0.311)	(0.236)	(0.283)			
030	5.6	9.1	7.2	8.4			
	(0.220)	(0.358)	(0.283)	(0.331)			
034	6.4	9.9	8.0	9.2			
	(0.2520)	(0.390)	(0.315)	(0.362)			
040	7.6	11.1	9.2	10.4			
	(0.705)	(0.437)	(0.709)	(0.409)			
050	9.6	13.1	11.2	12.4			
	(0.378)	(0.476)	(0.441)	(0.488)			
060	11.6	15.1	13.2	14.4			
	(0.457)	(0.594)	(0.520)	(0.567)			
070	13.6	17.1	15.2	16.4			
	(0.535)	(0.673)	(0.598)	(0.646)			
080	15.6	19.1	17.2	18.4			
	(0.614)	(0.752)	(0.677)	(0.724)			



/\T	OOOL		
Prefix 14 = Plug 24 = Receptacle	Series Number		

/ W W					
Number of Positions					
020)				
00.4					

050

060

070 080

XXX

Variation Code 2 = With Strain Relief and without Boss 3 = With Strain Relief 024 030 and with Boss 034 040

00X



Parts are supplied in tape and reel packaging with 2000 pieces per reel.

Fine Pitch SMT Board to Board Connectors

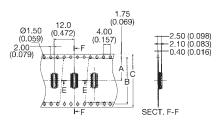


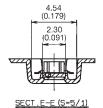
Series 5602

Tape and Reel Package for Mated Height 1.5mm

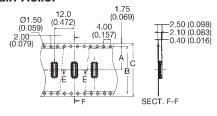
PLUG

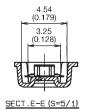
Without Strain Relief





With Strain Relief

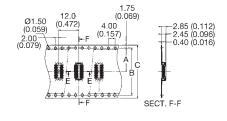


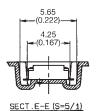


No. of	Dimension			
Pos.	Α	В	С	D
020	11.5 (0.453)	-	24 (0.945)	30.4 (1.197)
024	11.5 (0.453)	1	24 (0.945)	30.4 (1.197)
030	11.5 (0.453)	-	24 (0.945)	30.4 (1.197)
034	11.5 (0.453)	-	24 (0.945)	30.42 (1.197)
040	11.5 (0.453)	-	24 (0.945)	30.4 (1.197)
050	14.2 (0.559)	28.4 (0.921)	32 (1.260)	38.4 (1.512)
060	14.2 (0.559)	28.4 (0.921)	32 (1.260)	38.4 (1.512)
070	14.2 (0.559)	28.4 (0.921)	32 (1.260)	38.4 (1.512)
080	14.2 (0.559)	28.4 (0.921)	32 (1.260)	38.4 (1.512)

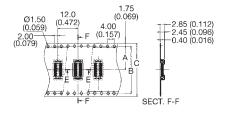
RECEPTACLE

Without Strain Relief





With Strain Relief





No. of	Dimension			
Pos.	Α	В	С	D
020	11.5 (0.453)	-	24 (0.945)	30.4 (1.197)
024	11.5 (0.453)	-	24 (0.945)	30.4 (1.197)
030	11.5 (0.453)	-	24 (0.945)	30.4 (1.197)
034	11.5 (0.453)	-	24 (0.945)	30.42 (1.197)
040	11.5 (0.453)	-	24 (0.945)	30.4 (1.197)
050	14.2 (0.559)	28.4 (0.921)	32 (1.260)	38.4 (1.512)
060	14.2 (0.559)	28.4 (0.921)	32 (1.260)	38.4 (1.512)
070	14.2 (0.559)	28.4 (0.921)	32 (1.260)	38.4 (1.512)
080	14.2 (0.559)	28.4 (0.921)	32 (1.260)	38.4 (1.512)

HOW TO ORDER



Specification of the catalog might be changed without notice. Please verify our drawing and specification with your design.

Parts are supplied in tape and reel packaging with 2000 pieces per reel.



Number of Positions

	020	
	024	
	030	
	034	
	040	
	050	
	060	
	070	
	080	



Variation Code

- 0 = Without Strain Relief and without Boss
- 1 = Without Strain Relief and with Boss
- 2 = With Strain Relief and without Boss
- 3 = With Strain Relief and with Boss



Finish Code