

NOTES:

1.  $\bigcirc$  REPRESENTS A CRITICAL DIMENSION. 2. NOTE DELETED.

3. MINIMUM TERMINAL RETENTION: 1 LB

4. PARTS TO BE MOLDED TO POSITION.
5. POST MUST BE WITHIN .005[.13] OF EACH OTHER.
6. ALL PIN TO PIN DIMENSIONS TO BE MEASURED

FROM TIP TO TIP. 7. NOTE DELETED.

8. DIMENSION TO BE MEASURED AT BEND.
9. TIP TO BE FLUSH TO .015 BELOW TOP OF SHROUD.
10. BOTH ROWS TO BE SYMMETRIC WITHIN .010[0.25].

11.THIS NUMBER REPRESENTS THE NUMBER OF POSITIONS PER ROW ONLY AND IS NOT INTENDED TO BE USED IN POSITION NUMBERING.

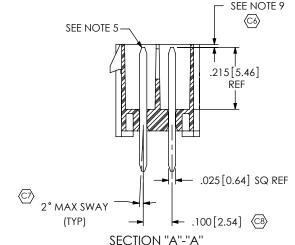


TABLE 1						
LEAD STYLE	OPTION	TERMINAL 1	OAL REF	TERMINAL 2	OAL REF	
-01	NONE	T-1S64-07-X	.430[10.92]	N/A	N/A	
-01	-RA	T-1S64-09-X	.530[13.46]	T-1S64-10-X	.730[18.54]	
-02	NONE	T-1S64-08-X	.445[11.30]	N/A	N/A	

UNLESS OTHERWISE SPECIFIED, DIMENSIONS ARE IN INCHES. TOLERANCES ARE: DECIMALS ANGLES

INSULATOR: LCP, COLOR: BLACK -K INSULATOR: LCP, COLOR: NATURAL

.XX: ±.01[.3 ± 2° .XXX: ±.005[.13] .XXXX: ±.0020[.051]

MATERIAL:

PROPRIETARY NOTE THIS DOCUMENT CONTAINS INFORMATION CONFIDENTIAL AND PROPRIETARY TO SAMTEC, INC. AND SHALL NOT BE REPRODUCED OR TRANSFERRED TO OTHER DOCUMENTS OR DISCLOSED TO OTHERS OR USED FOR ANY PURPOSE OTHER THAN THAT WHICH IT WAS OBTAINED WITHOUT THE EXPRESSED WRITTEN CONSENT OF SAMTEC, INC.

SHEET SCALE: 3:1

PHONE: 812-944-6733 e-Mail: info@SAMTEC.com DESCRIPTION

.100[2.54] DOUBLE ROW TERMINAL ASSEMBLY

FAX: 812-948-5047

IPL1-1XX-XX-XXX-D-XX-X BY: KEVIN B 03/11/02 SHEET 1 OF 3

TERMINAL: PHOS BRONZE

DO NOT SCALE DRAWING

F:\DWG\MISC\MKTG\IPL1-1XX-XX-XXX-D-XX-X-MKT.SLDDRW



# FIG. 2 IPL1-106-02-XXX-D-P SHOWN [DIFFERENT AS SHOWN, OTHERWISE SAME AS FIG. 1]

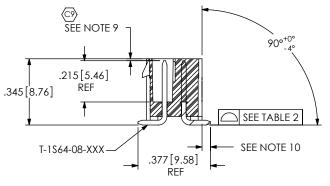
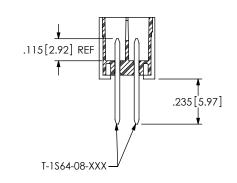
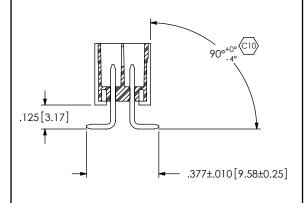


TABLE 2					
No OF POS.	COPLANARITY				
-02 THRU -05	.004[.10]				
-06 THRU -10	.005[.13]				
-11 THRU -25	.006[.15]				

## -02: SURFACE MOUNT INPROCESS 1

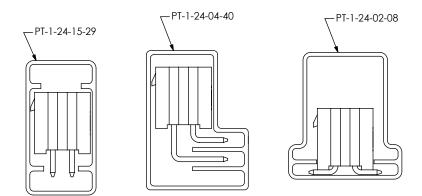


### -02: SURFACE MOUNT INPROCESS 2



## PACKAGING VIEWS

(ASSEMBLIES TO HAVE POSITION #1 LOADED IN THE SAME DIRECTION AS ARROW ON TUBE, EXCEPT WITH -RA OPTION)



PACKAGING TABLE						
LEAD STYLE	OPTION	PACKAGING TUBE	PLUG			
-01	NONE	PT-1-24-15-29	TP-07			
-01	-RA	PT-1-24-04-40	TP-07			
-02	NONE	PT-1-24-02-08	TP-13			

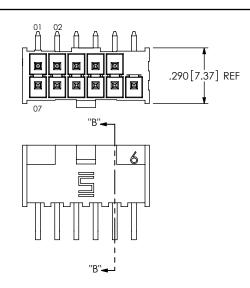
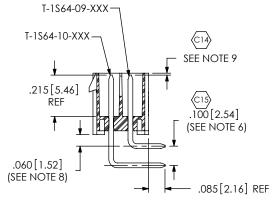


FIG. 3
IPL1-106-01-XXX-D-RA-P SHOWN
(DIFFERENT AS SHOWN, OTHERWISE SAME AS FIG. 1)



## SECTION "B"-"B"

F:\DWG\MISC\MKTG\IPL1-1XX-XX-XXX-D-XX-X-MKT.SLDDRW

#### PROPRIETARY NOTE

THIS DOCUMENT CONTAINS INFORMATION CONFIDENTIAL AND PROPRIETARY TO SAMTEC, INC. AND SHALL NOT BE REPRODUCED OR TRANSFERRED TO OTHER DOCUMENTS OR DISCLOSED TO OTHERS OR USED FOR ANY PURPOSE OTHER THAN THAT WHICH IT WAS OBTAINED WITHOUT THE EXPRESSED WRITTEN CONSENT OF SAMTEC, INC.

DO NOT SCALE DRAWING

SHEET SCALE: 2:1



520 PARK EAST BLVD, NEW ALBANY, IN 47150 PHONE: 812-944-6733 FAX: 812-948-5047 e-Mail: info@SAMTEC.com code: 55322

DESCRIPTION

.100[2.54] DOUBLE ROW TERMINAL ASSEMBLY

IPL1-1XX-XX-XXX-D-XX-X 03/11/02 SHEET 2 OF 3 BY: KEVIN B

Υ

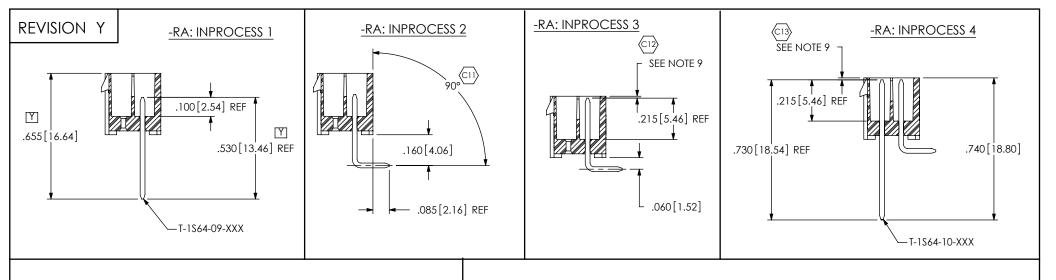
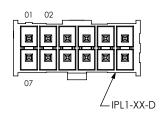


FIG. 4 (IPL1-106-0T-XXX-D SHOWN) (DIFFERENT AS SHOWN, OTHERWISE SAME AS FIG. 1)

#### **SAMTEC WILL ONLY SUPPORT EXISTING BUSINESS AS OF REV. U)**



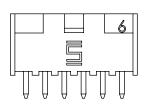
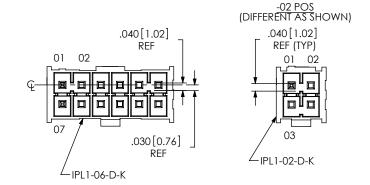


FIG. 5 (IPL1-106-01-XXX-D-K SHOWN) (DIFFERENT AS SHOWN, OTHERWISE SAME AS FIG. 4)



#### PROPRIETARY NOTE

THIS DOCUMENT CONTAINS INFORMATION CONFIDENTIAL AND PROPRIETARY TO SAMTEC, INC. AND SHALL NOT BE REPRODUCED OR TRANSFERRED TO OTHER DOCUMENTS OR DISCLOSED TO OTHERS OR USED FOR ANY PURPOSE OTHER THAN THAT WHICH IT WAS OBTAINED WITHOUT THE EXPRESSED WRITTEN CONSENT OF SAMTEC, INC.

DO NOT SCALE DRAWING

SHEET SCALE: 2:1



520 PARK EAST BLVD, NEW ALBANY, IN 47150 PHONE: 812-944-6733 FAX: 812-948-5047 e-Mail: info@SAMTEC.com code: 55322

.100[2.54] DOUBLE ROW TERMINAL ASSEMBLY

ĬPĽ1-1XX-XX-XXX-D-XX-X BY: KEVIN B

F:\DWG\MISC\MKTG\IPL1-1XX-XX-XXX-D-XX-X-MKT.SLDDRW

03/11/02

SHEET 3 OF 3