UNISONIC TECHNOLOGIES CO., LTD

TL432

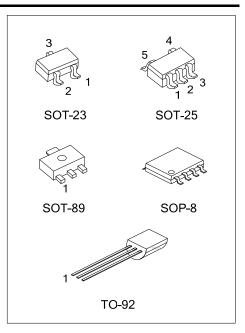
Preliminary

LINEAR INTEGRATED CIRCUIT

1.25V PRECISION ADJUSTABLE SHUNT REFERENCE REGULATORS

DESCRIPTION

The UTC TL432 is a three-terminal adjustable shunt regulator highly accurate 1.25V band gap reference with 0.5%, 1% tolerance. The device offers thermal stability, wide operating current (50mA) and an extended temperature range of 0° to 105°C for operation in power supply applications. The UTC TL432 offers a wide operating voltage range of up to 12V and is an excellent choice for voltage reference requirements in an isolated feedback circuit for 3.0V ~ 3.3V switching mode power supplies. The tight tolerance guarantees a lower design cost for the power supply manufacturer by virtually eliminating the need for an extra power supply manufacturing process of the power supply.



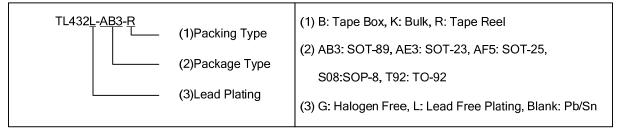
FEATURES

- *Temperature-Compensated:50ppm/°C
- *Internal Amplifier with 50mA Capability
- *Nominal Temperature Range Extended to 105°C
- *Low Frequency Dynamic Output Impedance:<150Ω

ORDERING INFORMATION

Ordering Number			Pin Assignment						Package	Packing			
Normal	Lead Free	Halogen Free	1	2	3	4	5	6	7	8	rackage	i acking	
TL432-AB3-R	TL432L-AB3-R	TL432G-AB3-R	R	Α	Κ	-	ı	-	ı	-	SOT-89	Tape Reel	
TL432-AE3-R	TL432L-AE3-R	TL432G-AE3-R	Κ	R	Α	-	-	-	-	1	SOT-23	Tape Reel	
TL432-AF5-R	TL432L-AF5-R	TL432G-AF5-R	Х	Χ	Κ	R	Α	-	ı	1	SOT-25	Tape Reel	
TL432-T92-B	TL432L-T92-B	TL432G-T92-B	R	Α	Κ	-	ı	-	ı	1	TO-92	Tape Box	
TL432-T92-K	TL432L-T92-K	TL432G-T92-K	R	Α	K	-	ı	-	ı	ı	TO-92	Bulk	
TL432-S08-R	TL432L-S08-R	TL432G-S08-R	K	Α	Α	Х	Χ	Α	Α	R	SOP-8	Tape Reel	

Note: Pin Code: C: Cathode A: Anode R: Reference X: No Connection



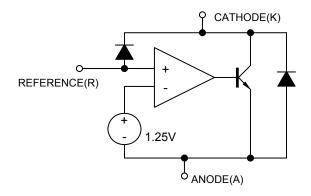
www.unisonic.com.tw 1 of 4

^{*}Low Output Noise

■ MARKING INFORMATION

PACKAGE	MARKING
SOT-23	432 L: Lead Free G: Halogen Free
SOT-25	3 2 1 432 L: Lead Free G: Halogen Free 4 5

■ BLOCK DIAGRAM



■ ABSOLUTE MAXIMUM RATINGS

PARAMETER	SYMBOL	VALUE	UNIT
Cathode-Anode Reverse Breakdown	V_{KA}	15	V
Anode-Cathode Forward Current	I _{AK}	1	Α
Operating Cathode Current	I _{KA}	50	mA
Reference Input Current	I _{REF}	1	mA
Junction Temperature	T_J	+125	°C
Operating Temperature	T_{OPR}	-20 ~ +85	°C
Storage Temperature	T_{STG}	-40 ~ +150	Ô

Note: Absolute maximum ratings are those values beyond which the device could be permanently damaged. Absolute maximum ratings are stress ratings only and functional device operation is not implied.

■ RECOMMENDED OPERATING CONDITIONS

PARAMETER	SYMBOL	MIN	TYP	MAX	UNIT
Cathode Voltage	V_{KA}	V_{REF}		15	V
Cathode Current	١ĸ	5	10		mA

■ THERMAL DATA

PARAMETER		SYMBOL	RATING	UNIT
Junction to Ambient	SOT-23/SOT-25		350	°C/W
	TO-92	θ _{JA}	100	°C/W
	SOP-8		150	°C/W
	SOT-89		220	°C/W

■ ELECTRICAL CHARACTERISTICS (T_J=25°C, V_{KA}=V_{REF}, I_K=10mA, unless otherwise specified.)

PARAMETER		SYMBOL	TEST CONDITIONS	MIN	TYP	MAX	UNIT
Refer Input Voltage	0.5%	\/	I _K =10mA, V _K =V _{REF}	1.243	1.250	1.256	V
	1%	V_{REF}	IK-TUITIA, VK-VREF	1.237	1.250	1.263	V
Line Regulation		ΔV_{REF}	V _K =1.25 ~ 15V		10	26	mV
Load Regulation		ΔV_{REF}	I _K =5 ~ 50mA		6	15	mV
Temperature Deviation		ΔV_{REF}	0 <t<sub>J<105°C</t<sub>		2	6	mV
Reference Input Current		I_{REF}			3	6	μΑ
Reference Input Current Temperature		ΔI_{REF}	0 <t<sub>J<105°C</t<sub>		0.3	0.6	
Coefficient		ΔIREF	0<1j<105 C		0.5	0.0	μA
Minimum Cathode Current for Regulation		I _{K(MIN)}			0.6	1	mA
Off State Leakage		I _{KA(OFF)}	V _{REF} =0V,V _{KA} =15V			500	nA

UTC assumes no responsibility for equipment failures that result from using products at values that exceed, even momentarily, rated values (such as maximum ratings, operating condition ranges, or other parameters) listed in products specifications of any and all UTC products described or contained herein. UTC products are not designed for use in life support appliances, devices or systems where malfunction of these products can be reasonably expected to result in personal injury. Reproduction in whole or in part is prohibited without the prior written consent of the copyright owner. The information presented in this document does not form part of any quotation or contract, is believed to be accurate and reliable and may be changed without notice.