

features



- Ø25.4mm mounting
- Black anodised aluminium housing
- RIA 12 approved versions available
- Colour diffused lens
- Sealed to IP67
- Large LED inidcation
- AC versions available
- Pack Quantity = 1 Piece

specifications

Typical characteristics (Ta = 25°C)

Part Number	Colour	Voltage Vac/dc	Current DC (mA)	Luminous Intensity (mcd)	Wave Length (nm)	Operating Temp. (°C)	Storage Temp. (°C)	De-rating Graphs
671-290-22	Red	24 Vdc	19	68.2	627	-40 - +85	-40 - +85	Α
671-291-22	Yellow	24 Vdc	19	68.2	590	-40 - +85	-40 - +85	Α
671-290-75	Red	110	19	68.2	627	-40 - +85	-40 - +85	Α
671-291-75	Yellow	110	19	68.2	590	-40 - +85	-40 - +85	Α
671-289-22	Red	24 Vdc	19	250	660	-40 - +85	-40 - +85	Α
671-292-22	Green	24 Vdc	19	110	565	-40 - +85	-40 - +85	F
671-289-75	Red	110	10	250	660	-40 - +85	-40 - +85	Α
671-293-75	Yellow	110	10	821.8	590	-40 - +85	-40 - +85	Α
671-292-75	Green	110	10	110	565	-40 - +85	-40 - +85	F

- Products must be de-rated according to the de-rating information. Each de-rating graph refers to specific LEDs. Please refer to graphs on page 3.
- Luminous intensity is measured at 20mA on a discrete LED unless otherwise stated.

to order

to order please contact us on: t: +44 (0)1229 582 430

f: +44 (0)1229 585 155 e: sales@marl.co.uk w: www.leds.co.uk

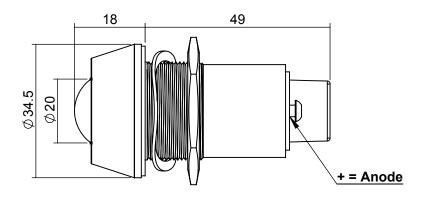


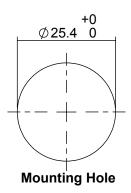






technical data





Dimensions in mm (typical)

Not to scale

Mounting hole to be clean and burr free

housing material

Body Black Anodised Aluminium

Nut Aluminium
Panel Seal Neoprene
Fresnel Lens Epoxy
Encapsulation PC5430 Resin
Lock Washer Spring Steel
Termination Tags Zinc Plated Steel
Header Nylon 6 A82

technical characteristics

Series	Max. Power Dissipation	Max. Reverse Voltage	Panel Cutout	Nut Mounting Torque	Min. Mounting Centres	Max. Panel Thickness
671	2500	N/A	25.4	1.2	41.0	2.0 - 10.0
units	mW	Vdc	mm	Nm	mm	mm

^{* =} Current Version ^ =

to order

to order please contact us on: t: +44 (0)1229 582 430 f: +44 (0)1229 585 155

e: sales@marl.co.uk w: www.leds.co.uk

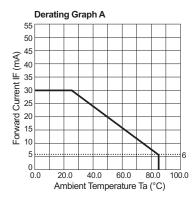


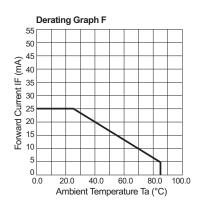


^{^ =} Voltage Version



de-rating information





also available

Part numbers also available in the 671 series:

Part	Colour	Voltage	
Number	Colour	Vopr	
671-063-62-50	White	48-130Vac/dc	
671-063-91-50	White	230 Vac/dc	
671-063-98-50	White	24 Vac/dc	
671-289-76	Red	230 Vac 50 Hz	
671-289-87-50	Red	130 Vac/dc	
671-290-26	Red	230 Vdc	
671-290-75-50	Red	110 Vac 50 Hz	
671-290-76	Red	230 Vac 50 Hz	
671-290-91	Red	230 Vac/dc	
671-290-91-50	Red	230 Vac/dc	
671-291-76	Yellow	230 Vac 50 Hz	
671-291-99	Yellow	110 Vac/dc	
671-292-00-50	Green	-	
671-292-76	Green	230 Vac 50 Hz	
671-292-87-50	Green	130 Vac/dc	
671-293-87-50	Yellow	130 Vac/dc	

Part	Colour	Voltage Vopr		
Number	Coloui			
671-294-87-50	Blue	130 Vac/dc		

The products listed here illustrate all of the options available to order. These products may have custom modifications that alter their operation beyond the generic information contained within this datasheet. Please contact sales for further information.

* = These products do not contain integral resistors

to order

to order please contact us on: t: +44 (0)1229 582 430 f: +44 (0)1229 585 155

e: sales@marl.co.uk w: www.leds.co.uk







design considerations

Electro-Static Discharge (ESD)

Build up of electro-static discharge occurs in many situations involving people moving and handling products. The range of possible situations is very diverse but voltage levels as high as several thousand volts can and do arise in many individual situations. When an operator charged up to these levels handles a static sensitive device, there is a very probable likelihood that the device will be irreversibly damaged. It is essential that precautions are taken at all stages during manufacture and assembly of these products. Although LEDs were never considered to be static sensitive devices, changes in manufacturing technology and materials used to produce higher intensity products over a large range of the wavelength spectrum have changed this. Marl has an approved system of ESD control from goods in, through production and into final packing and despatch. Marl recommend all users of LED based products follow the guidelines of BS 100015.

Power De-Rating

The forward voltage/ current value of an LED is dependant upon the ambient temperature of the environment in which it is operated. Therefore, care must be taken to operate the LED at the correct voltage/ current values, depending upon the ambient temperature. Consequently, a recommendation regarding operating voltages and currents is given in order to address these temperature effects. This recommendation is termed 'de-rating'. It is usual for forward voltages and currents to be specified for ambient temperature of 25°C. However, because the values of these qualities vary with temperature, please refer to the de-rating graphs for correct operation. Marl accept no liability for any product that is operated higher than the stated voltage.

to order

to order please contact us on: t: +44 (0)1229 582 430 f: +44 (0)1229 585 155 e: sales@marl.co.uk w: www.leds.co.uk



