

TABLE 2					
PART#	"A"	"B"			
HDR-142117-01	12.00 [304.8]	13.16 [334.3]			
HDR-142117-02	18.00 [457.2]	19.16 [486.7]			
HDR-142117-03	24.00 [609.6]	25.16 [639.1]			

1. CABLE ASSEMBLY CONFIGURATION IS NON-STANDARD.

2. REPRESENTS A CRITICAL DIMENSION.

3. PARTS TO BE PROCESSED PER SAMTEC BOUNDARY DOCUMENT GUIDELINES.

C)4. ALL ASSEMBLIESTO BE 100% ELECTRICALLY TESTED.
C)5. ALL ASSEMBLIESTO BE 100% HI-P OT TESTED AT 300V.

6. ITEM 5 TO BE CENTERED ON ITEM 4 AS SHOWN. ITEM 5 TO CONTAIN: LINE 1 - PART NUMBER "HDR-XXXXXX-XX", LINE 2 - SHOP ORDER NUMBER "XXXXXX", AND LINE 3 -DATE CODE "XXXXX". NUMERIC REVISION PRODUCT WILL HAVE ADDITIONAL LABEL. INDICATING "RELEASE FOR LIMITED PRODUCTION".

- 7. FOR PROCESSING INFORMATION ON SUB-ASSEMBLIES, REFERENCE SUB-HDR-142117-XX TRAVELER.XLS.
- 8. PARTS TO BE PACKAGED IN STATIC DISSIPATION BAGIS.
- 9. PANEL PCB-101 395-HDR-XX YIELDS (5) PCB-1013 95-HDR-01.
- 10. TIGHTEN STS-04 FASTENERS TO 1.4-1.7 IN-LBS (4 PLCS).

- 1					
		F	Л		
	ITEM NO.	PART NUMBER	DESCRIPTION	QUANTITY	MATERIAL
	1	SUB-HDR-142117-01	SUB ASSEMBLY	2	SUB ASSEMBLY
	2	STS-04	FASTENER	4	LOW CARBON STEEL
	3	SUB-TCF-3850-11-01-XX.XX	COAX CABLE	1	SUB ASSEMBLY
	4	SUB-TTF-30100-04-01-XX.XX	TWIN-AX CABLE	1	SUB ASSEMBLY
	5	HDRL-11	LABEL	1	SELF LAMINATING VINY L
	6	ECD-11-03	HOUSING	4	IDEMITSU XAREC EA522 BK
	7	LTC-16-01	SPRING LATCH	4	BERY LLIUM COPPER
.	8	DOW-0469-1250-01	DOWEL AN	4	ACETAL

.874[22.19]

TOLERANCES DO NOT APPLY TO REFERENCE DIMENSIONS. UNLESS OTHERWISE SPECIFIED, DIMENSIONS ARE IN INCHES. TOLERANCES ARE: **ANGLES** DECIMALS .XX: ±.01[.3] .XXX: ±.005[.13]

.XXXX: ±.0020[.051]

(SEE NOTE 10) (2)

THIS DOCUMENT CONTAINS INFORMATION CONFIDENTIAL AND PROPRIETARY TO SAMTEC, INC. AND SHALL NOT BE REPRODUCED OR TRANSFERRED TO OTHER DOCUMENTS OR DISCLOSED TO OTHERS OR USED FOR ANY PURPOSE OTHER THAN THAT WHICH IT WAS OBTAINED WITHOUT THE EXPRESSED WRITTEN CONSENT OF SAMTEC, INC.

PROPRIETARY NOTE

DO NOT SCALE DRAWING

SHEET SCALE: 1:1



520 PARK EAST BLVD, NEW ALBANY, IN 47150 PHONE: 812-944-6733 FAX: 812-948-5047 e-Mail: info@SAMTEC.com code: 55322

DESCRIPTION:

CUSTOM HDR CABLE ASSEMBLY

DWG. NO.

HDR-142117-XX

SHEET 1 OF 2

F:\DWG\HDR\142000\HDR-142117-XX\HDR-142117-XX.SLDDRW

BY: Tyler P

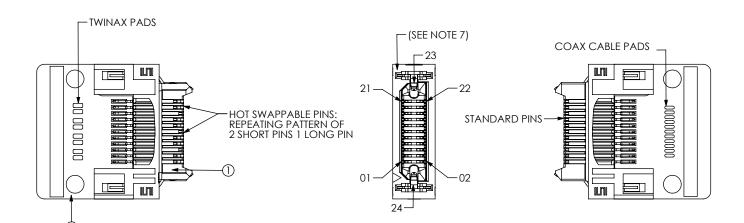
8/15/2008

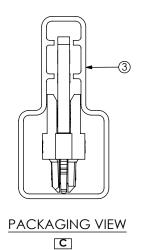
REVISION C

HDR SETUP OPTION:

J1 SUB-HDR-142117-01



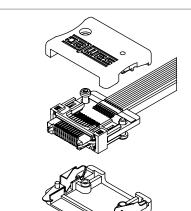




**LATCHES ARE CONSIDERED POSITION 23 AND 24 BOTH ARE GROUND

SUB-HDR-142117-01 BOM				
ITEM NO.	PART NUMBER	QUANTITY	MATERIAL	
1	ASP-137971-01	1.0000	CONNECTOR	
2	PCB- 101395-HDR-01	1.0000	PCB	
3	PT-1-24-02-143	.04000	TUBE	
4	TP-07	.08000	PLUG	

TABLE 1							
SIGNAL MAPPING *							
J1 (ODD)	SIG/GND	J2 (ODD)	J1 (EVEN)	SIG/GND	J2 (EVEN)		
1	SIGNAL (TWIN-AX)	21	2	SIGNAL (COAX)	22		
3	SIGNAL (TWIN-AX)	19	4	SIGNAL (COAX)	20		
5	GROUND	17	6	SIGNAL (COAX)	18		
7	SIGNAL (TWIN-AX)	15	8	SIGNAL (COAX)	16		
9	SIGNAL (TWIN-AX)	13	10	SIGNAL (COAX)	14		
11	GROUND	11	12	SIGNAL (COAX)	12		
13	SIGNAL (TWIN-AX)	9	14	SIGNAL (COAX)	10		
15	SIGNAL (TWIN-AX)	7	16	SIGNAL (COAX)	8		
17	GROUND	5	18	SIGNAL (COAX)	6		
19	SIGNAL (TWIN-AX)	3	20	SIGNAL (COAX)	4		
21	SIGNAL (TWIN-AX)	1	22	SIGNAL (COAX)	2		
LATCH	GROUND	LATCH	LATCH	GROUND	LATCH		



PROPRIETARY NOTE THIS DOCUMENT CONTAINS INFORMATION CONFIDENTIAL AND PROPRIETARY TO SAMTEC, INC. AND SHALL NOT BE REPRODUCED OR TRANSFERRED TO OTHER DOCUMENTS OR DISCLOSED TO OTHERS OR USED FOR ANY PURPOSE OTHER THAN THAT WHICH IT WAS OBTAINED WITHOUT THE EXPRESSED WRITTEN CONSENT OF SAMTEC, INC.

SHEET SCALE: 2:1



520 PARK EAST BLVD, NEW ALBANY, IN 47150 PHONE: 812-944-6733 FAX: 812-948-5047 e-Mail: info@SAMTEC.com

DESCRIPTION:

CUSTOM HDR CABLE ASSEMBLY

DWG. NO.

HDR-142117-XX

BY: Tyler P

8/15/2008

SHEET 2 OF 2

F:\DWG\HDR\142000\HDR-142117-XX\HDR-142117-XX.SLDDRW

(SEE SHEET 1)