Low Tuning Voltage/Low Rs Silicon Hyperabrupt Varactor Diode

Features

- Low Series Resistance at Low Tuning Voltages
- High Capacitance Ratio at Low Tuning Voltages
- Surface Mount Plastic Packages : SC-79, SOD-323, SC-70 (3L)
- SPC Process for Superior C vs V Repeatability
- Lead-Free (RoHs Compliant) equivalents available with 260°C reflow compatibility

Description

M/A-COM's MA4ST1200 series is a highly repeatable, UHCVD/ion-implanted, hyperabrupt silicon tuning varactor in a cost effective surface mount package. This series of varactors is designed for high capacitance ratio, and high Q for low battery voltage operation. It is efficient for wide band tuning and low phase noise application where the supply voltage is limited to 5 volts or less. The Varactors are offered as Singles in SC-79, and SOD-323 along with a Common Cathode version offered in the SC-70, 3 Lead. These diodes are offered with standard Sn/Pb plating , as well as with 100% matte Sn plating on our RohS compliant equivalent devices.

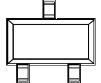


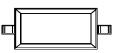
MA4ST1200 Series

V4

SC-70 (3 lead)

SOD-323









Absolute Maximum Ratings @ T_A =+25 °C (Unless Otherwise Noted) ¹

Parameter	Absolute Maximum
Reverse Voltage	12 V
Forward Current	50 mA
Operating Temperature	-55 °C to +125 °C
Storage Temperature	-55 °C to +125 °C

 Operation of this device above any one of these parameters may cause permanent damage.

2. Please refer to application note M538 for surface mounting instructions

Part Number	RoHs Compliant Part Number	Configuration	Package	Package Cp (pF)	Package Ls (nH)
	MAVR-001230-12790T	Single	SC-79	0.10	0.6
	MAVR-001240-12790T	Single	SC-79	0.10	0.6
MA4ST1230-1141T	MA4ST1231-1141T	Single	SOD-323	0.11	1.2
MA4ST1240-1141T	MA4ST1241-1141T	Single	SOD-323	0.11	1.2
MA4ST1230CK-1146T	MA4ST1231CK-1146T	Common Cathode	SC-70 (3L)	0.12	1.3
MA4ST1240CK-1146T	MA4ST1241CK-1146T	Common Cathode	SC-70 (3L)	0.12	1.3

- M/A-COM Inc. and its affiliates reserve the right to make changes to the product(s) or information contained herein without notice. M/A-COM makes no warranty, representation or guarantee regarding the suitability of its products for any particular purpose, nor does M/A-COM assume any liability whatsoever arising out of the use or application of any product(s) or information.
- North America Tel: 800.366.2266 / Fax: 978.366.2266
- Europe Tel: 44.1908.574.200 / Fax: 44.1908.574.300
- Asia/Pacific Tel: 81.44.844.8296 / Fax: 81.44.844.8298

Electronics

Also Offering RoHs Compliant Equivalent Parts

MACOM

MA4ST1200 Series

V4

Low Tuning Voltage/Low Rs Silicon Hyperabrupt Varactor Diode

Electrical Specifications @ T_A = +25 °C

Breakdown Voltage @ $I_R = 10\mu A$, $V_b = 12$ V Minimum Reverse Leakage Current @ $V_R = 10V$, $I_R = 100$ nA Maximum

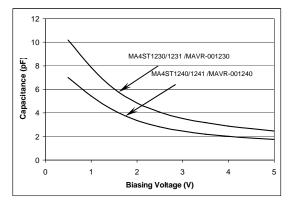
RoHs Compliant		Ct (pF) ²				Capacitance Ratio	Rs ³ (Ohm)		
Part Number Base	Part Number Base ¹	$V_R = 0.5V$	V _R = 0.5V V _R = 2.0V V _R = 4.0V			Ct _{0.5} /Ct _{4.0}	V _R = 2	2.0 V	
		Тур.	Min.	Nom.	Max.	Тур.	Тур.	Тур.	Max.
MA4ST1230	MA4ST1231 MAVR-001230-xxxxx	10.1	4.2	4.7	5.2	2.75	3.67	0.40	0.70
MA4ST1240	MA4ST1241 MAVR-001240-xxxxx	7.1	3.0	3.4	3.8	2.05	3.46	0.40	0.70

¹ The prefix defines package style, configuration and packaging information. Contact representative for complete part identification.

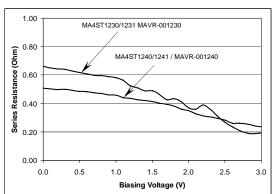
² Capacitance @ 1 MHz

³ Series Resistance @ 100 MHz

Typical Capacitance vs. Biasing Voltage



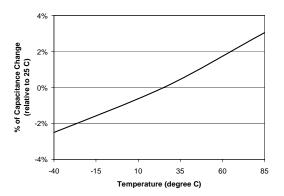
Typical Rs vs Biasing Voltage³



²

M/A-COM Inc. and its affiliates reserve the right to make changes to the product(s) or information contained herein without notice. M/A-COM makes no warranty, representation or guarantee regarding the suitability of its products for any particular purpose, nor does M/A-COM assume any liability whatsoever arising out of the use or application of any product(s) or information.

Typical Capacitance Change vs. Temperature



3

- North America Tel: 800.366.2266 / Fax: 978.366.2266
- Europe Tel: 44.1908.574.200 / Fax: 44.1908.574.300
- Asia/Pacific Tel: 81.44.844.8296 / Fax: 81.44.844.8298

Also Offering RoHs Compliant Equivalent Parts



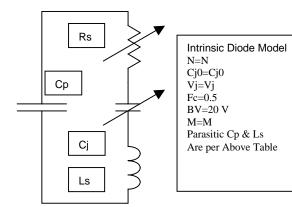
Low Tuning Voltage/Low Rs Silicon Hyperabrupt Varactor Diode

MA4ST1200 Series

Typical Capacitance Values

	MA4ST1230	MA4ST1240
V _R (V)	Ct (pF)	Ct (pF)
0.5	10.170	7.016
1.0	7.839	5.424
1.5	6.062	4.213
2.0	4.840	3.370
2.5	4.053	2.829
3.0	3.527	2.466
3.5	3.155	2.208
4.0	2.877	2.016
4.5	2.661	1.865
5.0	2.488	1.746

Spice Model



Part Number	Ν	CJO (pF)	Vj (V)	М
MA4ST1230	1.1	12.7	3.136	2.6
MA4ST1240	1.1	8.65	3.170	2.6

- M/A-COM Inc. and its affiliates reserve the right to make changes to the product(s) or information contained herein without notice. M/A-COM makes no warranty, representation or guarantee regarding the suitability of its products for any particular purpose, nor does M/A-COM assume any liability whatsoever arising out of the use or application of any product(s) or information.
- North America Tel: 800.366.2266 / Fax: 978.366.2266
- Europe Tel: 44.1908.574.200 / Fax: 44.1908.574.300
- Asia/Pacific Tel: 81.44.844.8296 / Fax: 81.44.844.8298



Electronics

Low Tuning Voltage/Low Rs Silicon Hyperabrupt Varactor Diode

MA4ST1200 Series

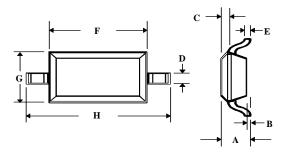
MACC

V4

Case Styles

SOD-323

Case Style 1141



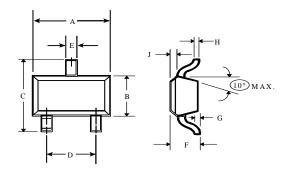
	INCHES		MILLIM	ETERS
DIM.	MIN.	MAX.	MIN.	MAX.
Α		0.043	_	1.1
В		0.004		0.1
С		0.008	_	0.2
D	0.010	0.016	0.25	0.4
E	0.003	0.006	0.08	0.15
F	0.063	0.075	1.6	1.9
G	0.045	0.057	1.15	1.45
Н	0.091	0.106	2.3	2.7

Also Offering

RoHs Compliant

Equivalent Parts

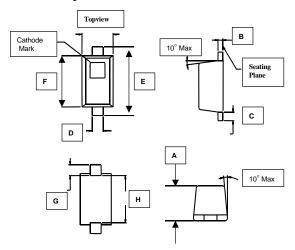
SC-70, 3 Lead Case Style 1146



	INCHES		MILLIM	ETERS	
DIM.	MIN.	MAX.	MIN.	MAX.	
А	0.071	0.087	1.80	2.20	
В	0.045	0.053	1.15	1.35	
С	0.071	0.094	1.80	2.40	
D	0.047	0.057	1.19	1.45	
Е	0.010	0.016	0.25	0.41	
F	0.031	0.039	0.80	1.00	
G	0.000	0.004	0.00	0.10	
Н	0.004	0.007	0.10	0.18	
J	0.004	0.010	0.10	0.25	

SC-79

Case Style 1279



	INCHES		MILLIM	ETERS	
DIM.	MIN.	MAX.	MIN.	MAX.	
А	0.020	0.028	0.50	0.71	
В	0.003	0.008	0.08	0.20	
С	0.006	0.010	0.15	0.25	
D	0.010	0.014	0.25	0.36	
E	0.059	0.067	0.08	0.15	
F	0.043	0.051	1.50	1.30	
G	0.011	0.012	0.28	0.30	
Н	0.037 typical	0.043	0.94	1.09	

4

M/A-COM Inc. and its affiliates reserve the right to make changes to the product(s) or information contained herein without notice. M/A-COM makes no warranty, representation or guarantee regarding the suitability of its products for any particular purpose, nor does M/A-COM assume any liability whatsoever arising out of the use or application of any product(s) or information.

- North America Tel: 800.366.2266 / Fax: 978.366.2266
- Europe Tel: 44.1908.574.200 / Fax: 44.1908.574.300
- Asia/Pacific Tel: 81.44.844.8296 / Fax: 81.44.844.8298



Electronics

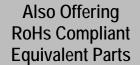
Low Tuning Voltage/Low Rs Silicon Hyperabrupt Varactor Diode

Mounting Information

The illustration indicates the recommended mounting pad configuration for the SC-79, SOT-323 and SOD-323 packages. Solder paste containing flux should be screened onto the pads to a thickness of 0.005- 0.007 inches. The plastic package is placed in position, firmly adhering to the solder paste.

Permanent attachment is performed by a reflow soldering procedure during which the tab temperature does not exceed +275 °C and the body temperature does not exceed +250 °C, for standard models and +260 °C for the RoHS compliant devices.

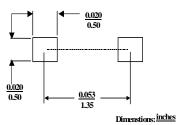
Please refer to Application Note M538 for surface mounting instructions.



MACOM

MA4ST1200 Series

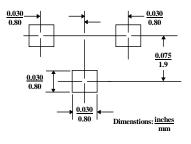
SC-79



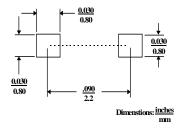
n**n**

SOT-323

5



SOD-323



M/A-COM Inc. and its affiliates reserve the right to make changes to the product(s) or information contained herein without notice. M/A-COM makes no warranty, representation or guarantee regarding the suitability of its products for any particular purpose, nor does M/A-COM assume any liability whatsoever arising out of the use or application of any product(s) or information. • North America Tel: 800.366.2266 / Fax: 978.366.2266

- Europe Tel: 44.1908.574.200 / Fax: 44.1908.574.300
- Asia/Pacific Tel: 81.44.844.8296 / Fax: 81.44.844.8298