

MS7207-A2

PRESSURE SENSOR DIE (0-7 BAR) FOR HARSH ENVIRONMENT



- 0 to 700 kPa range (7 bar or 102 PSI)
- Uncompensated absolute pressure sensor die
- Piezoresistive silicon micromachined sensor
- Hermetic sensor, temperature up to 150 ℃
- Pads on one side
- RoHS-compatible & Pb-free¹

DESCRIPTION

The MS7207-A2 is an absolute silicon micro-machined pressure sensor for harsh environment, with the pads on one side. A vacuum reference cavity is sealed on top of the sensitive silicon membrane by the anodic bonding of a glass cap. The pressure, applied on the backside, is converted in electrical signal by piezo-resistors implanted in the silicon membrane. To improve the sensor stability, a drilled glass is bonded on the backside. As the pressure port consists of glass and silicon, both stable in most of the chemicals, the MS7207-A2 is suitable for media-resistive applications.

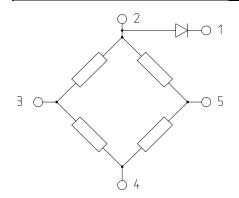
FEATURES

- Media resistive pressure sensor die
- Typical output Span 150mV @ 5 V
- Temperature range -40°...+150°C
- Linearity 0.15% (typical)
- Die size 1.73 x 1.18 mm²
- Low cost, high reliability & stability

APPLICATION

- Harsh environments
- Absolute pressure sensor systems

ELECTRICAL CONNECTIONS



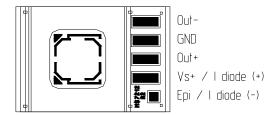
Pin	Symbol	Description		
1	EPI / I diode (-)	Epi contact / Cathode of diode (n)		
2	Vs+ / I diode (+)	Supply voltage / Anode of diode (p)		
3	Out+	Positive output*		
4	GND	Ground		
5	Out-	Negative output*		

^{*}Positive output for pressure applied backside

¹ The European RoHS directive 2002/95/EC ($\underline{\mathbf{R}}$ estriction $\underline{\mathbf{o}}$ f the use of certain $\underline{\mathbf{H}}$ azardous $\underline{\mathbf{S}}$ ubstances in electrical and electronic equipment) bans the use of lead, mercury, cadmium, hexavalent chromium and polybrominated biphenyls (PBB) or polybrominated diphenyl ethers (PBDE).



BOND PAD CONFIGURATION



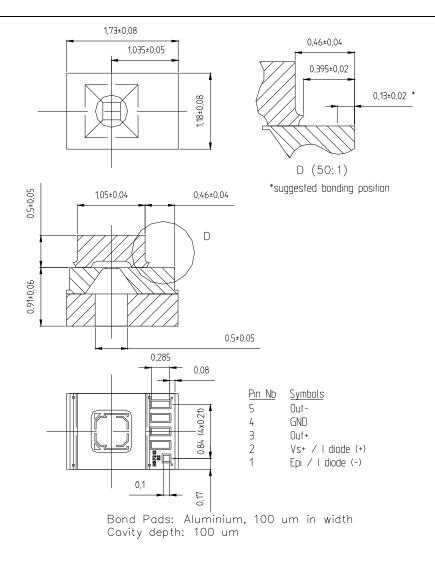
Important remarks:

The epitaxial layer is not connected to the Vs+ pin on the die, this is to allow temperature measurement with the diode. The epi contact and the cathode of the diode have the same electrical potential. To avoid bias effects, diode and bridge cannot be used simultaneously.

As the sensing elements are diffused resistances, the voltage applied on the ground pads (GND) and on the supply voltage (Vs+) have to be lower or equal than the voltage applied on the epi contact (EPI). For better stability it is good to define the potential of the EPI.

Gold ball bonding or aluminum wedge bonding can be used to wire-bond the sensor. The quality of the wire-bonding is equipment and process dependant. For this reason, it is strongly recommended that a thorough wire-bonding qualification is made by the end user if the sensor is going to be operated over an extended temperature range.

LAYOUT





FULL SCALE PRESSURE

kPa	bar	mbar	PSI	atm	mm Hg	m H₂O	Inches H ₂ O
700	7	7000	101.5	6.9	5250	71	2810

ABSOLUTE MAXIMUM RATINGS

Parameter	Symbol	Conditions	Min	Max	Unit
Supply voltage, bridge	Vs+	Ta = 25 °C		12	V
Supply current diode	I diode (+)			100	μА
Storage temperature	Ts		-40	+150	°C
Pressure overload				35	Bar

ELECTRICAL CHARACTERISTICS

(Reference conditions: Supply Voltage VS+ = 5 Vdc; Ambient Temperature Ta = 25 ℃)

Parameter	Min	Тур	Max	Unit	Notes
Operating Pressure Range	0		7	Bar	
Operating Temperature Range	-40		150	℃	
Bridge Resistance	3.0	3.4	3.8	kΩ	
Full-scale span (FS)	120	150	180	mV	
Zero Pressure Offset	-40	0	40	mV	
Linearity		± 0.15	± 0.3	% FS	1
Diode forward voltage (V _F)		0.550		V	2
Temperature Coefficient of Resistance Span Offset Diode	+ 2400 - 1500 - 80	+ 2800 - 1900 -2.2	+ 3300 - 2300 + 80	ppm/℃ ppm/℃ μV/℃ mV/℃	3
Pressure Hysteresis		± 0.05	± 0.15	% FS	4
Repeatability		± 0.05	± 0.15	% FS	5
Temperature Hysteresis			0.3	% FS	6

NOTES

- 1) Deviation at one half full-scale pressure from the least squares best line fit over pressure range (0 to 2 bar).
- 2) The forward voltage of the diode is measured when driving it with a typical value of 40 μ A.
- 3) Slope of the endpoint straight line from 25 ℃ to 60 ℃.
- 4) Output deviation at any pressure within the specified range, when this pressure is cycled to and from the minimum or maximum rated pressure, at 25 ℃.
- 5) Same as 4) after 10 pressure cycles.
- 6) Maximum difference in offset after one thermal cycle from -40 °C to +150 °C.

TEMPERATURE COMPENSATION

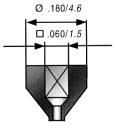
The diode between the piezo diffusion and the epi contact can be used for temperature measurement. The forward voltage of the diode is measured on I diode (-) when a typical current of 40 μ A fed in I diode (+). Temperature measurement cannot be done at the same time as pressure sensing due to bias effects.

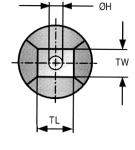


PICKING TOOLS

The MS7207-A2 sensors have a topside glass cap $(1.05 \times 1.18 \text{ mm}^2)$ and a backside glass $(1.73 \times 1.18 \text{ mm}^2)$. The pick and place tool has to be of a soft material such as rubber (Hardness 78-97 Shore A). Its external size must fit the glass cap. Successful tests were done with some tools of SPT (see SPT drawing and references below).

SPT references	RTR-A2-045x045
External dimension	TL & TW: 0.045 inch /1.14 mm
Internal dimensions	ØH: 0.025 inch / 0.63 mm





Type A

WIRE BONDING

The bondable area is $100 \times 100 \ \mu\text{m}^2$ for the EPI pad and $100 \times 285 \ \mu\text{m}^2$ for the other pads. The location of the bonding pads is close to the top Pyrex glass edge reducing the possible size and angle of the bonding capillary. Refer to the detail view *D* on the layout for more precision.

ORDERING INFORMATION

Product Code	type	Product	ArtNr.
MS7207-A2	Absolute	7 bar pressure sensor die for harsh environment sawn on b/f	720725021

The MS7207-A2 dice are supplied sawn on blue foil, mounted on plastic rings



FACTORY CONTACTS

Factory and European Sales office

Intersema Sensoric SA
Ch. Chapons-des-Prés 11
CH-2022 Bevaix
Switzerland

Phone: +41 32 847 9550
+41 32 847 9569
**sales@intersema.ch*
Website: www.intersema.ch*

USA

Measurement Specialties Inc.Phone:+1 800 555 15511000 Lucas WayFax:+1 757 766 4297Hampton, VA 23666e-mail:sales@meas-spec.comUSAWebsite:www.meas-spec.com

ASIA

Measurement Specialties (China), Ltd. Phone: +86 755 8330 1004 F1.6-4D, Tian An Development Fax: +86 755 8330 6797

Compound e-mail: <u>pfc.cs.asia@meas-spec.com</u>
Shenzhen, China 518048 Website: <u>www.meas-spec.com</u>

NOTICE

Intersema reserves the right to make changes to the products contained in this data sheet in order to improve the design or performance and to supply the best possible products. Intersema assumes no responsibility for the use of any circuits shown in this data sheet, conveys no license under any patent or other rights unless otherwise specified in this data sheet, and makes no claim that the circuits are free from patent infringement. Applications for any devices shown in this data sheet are for illustration only and Intersema makes no claim or warranty that such applications will be suitable for the use specified without further testing or modification.