# **MULTI-LINE LOW CAPACITANCE TVS ARRAY**



#### **DESCRIPTION**

The MSMF05LCC is a 5 Volt, low capacitance, multi-line TVS array. This device is designed to protect wireless telecommunications and portable electronic applications from the damaging effects of ESD and EFT. The MSMF05LCC is available in a 5 line unidirectional or 4 line bidirectional configuration with a working voltage of 5 Volts and a minimum breakdown voltage of 6 Volts. This device is rated at 25 Watts peak pulse power, which is sufficient protection for tertiary type lightning threats at key interface locations.

Packaged in a miniature SOT-563, the MSMF05LCC meets IEC 61000-4-2 (ESD) and 61000-4-4 (EFT) immunity requirements. Each device should be placed near a connector to provide the best protection against transients.

#### **FEATURES**

- Compatible with IEC 61000-4-2 (ESD): Air 15kV, Contact 8kV
- Compatible with IEC 61000-4-4 (EFT): 40A, 5/50ns
- 25 Watts Peak Pulse Power per Line(tp = 8/20μs)
- Monolithic Design
- · Available in 5 Volts
- Low Clamping Voltage
- ESD Protection > 25 kilovolts
- Low Leakage Current
- Low Capacitance: 9pF
- Protects 4 Bidirectional Lines & 5 Unidirectional Lines
- RoHS Compliant
- REACH Compliant

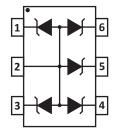
## **MECHANICAL CHARACTERISTICS**

- Molded JEDEC SOT-563 Package
- Approximate Weight: 3 milligrams
- · Lead-Free Nickel Paladium Gold Plating
- Solder Reflow Temperature 260-270°C
- Flammability Rating UL 94V-0
- 8mm Tape and Reel per EIA Standard 481

#### **APPLICATIONS**

- Communication Systems
- SMART Phones
- Portable Electronics
- Video Interfaces

## PIN CONFIGURATION



# TYPICAL DEVICE CHARACTERISTICS

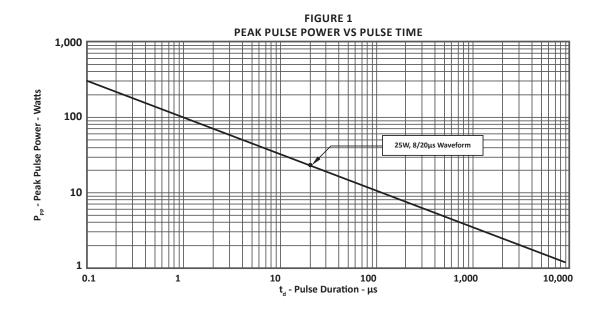
MAXIMUM RATINGS @ 25°C Unless Otherwise Specified						
PARAMETER	SYMBOL	VALUE	UNITS			
Peak Pulse Power (tp = 8/20μs) - See Figure 1	P <sub>pp</sub>	25	Watts			
Operating Temperature	T <sub>L</sub>	-55 to 150	°C			
Storage Temperature	T <sub>stg</sub>	-55 to 150	°C			
Maximum Forward Voltage @ 10mA	V <sub>F</sub>	1.0	V			

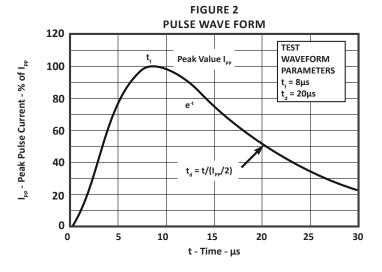
ELECTRICAL CHARACTERISTICS PER LINE @ 25°C Unless Otherwise Specified								
PART NUMBER	DEVICE MARKING	RATED STAND-OFF VOLTAGE V <sub>WM</sub>	MINIMUM BREAKDOWN VOLTAGE @ 1mA V <sub>(BR)</sub> VOLTS	MAXIMUM CLAMPING VOLTAGE (Fig. 2) @ I <sub>p</sub> = 2A V <sub>C</sub>	MAXIMUM LEAKAGE CURRENT @V <sub>wm</sub> I <sub>D</sub>	TYPICAL CAPACITANCE (Note 1)  @0V, 1MHz C		
		VOLTS	VOLTS	VOLTS	μΑ	pF		
MSMF05LCC	5LC	5.0	6.0	12.0	1	9		

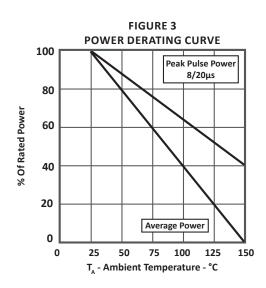
## NOTES

<sup>1.</sup> Pins 1, 3, 4, 5 or 6 to pin 2.

# **TYPICAL DEVICE CHARACTERISTICS**

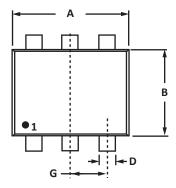


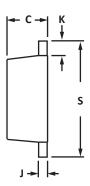




# **SOT-563 PACKAGE INFORMATION**

OUTLINE DIMENSIONS						
DIM	MILLIN	IETERS	INCHES			
	MIN	MAX	MIN	MAX		
А	1.50	1.70	0.059	0.067		
В	1.10	1.30	0.043	0.051		
С	0.50	0.60	0.020	0.024		
D	0.17	0.27	0.007	0.011		
G	0.50 BSC		0.020	) BSC		
J	0.08	0.18	0.003	0.007		
К	0.10	0.30	0.004	0.012		
S	1.50	1.70	0.059	0.067		





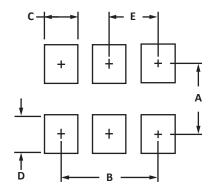
# NOTES

- 1. Controlling dimension: inches.
- 2. Dimensioning and tolerances per ANSI Y14.5M, 1985.
- 3. Dimensions are exclusive of mold flash and metal burrs.

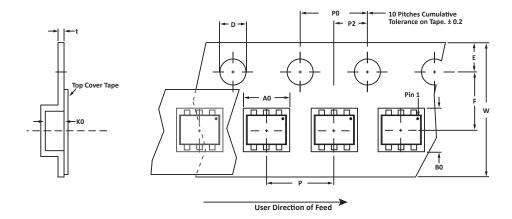
PAD LAYOUT DIMENSIONS						
DIM	MILLIMETERS	INCHES				
DIM	NOMINAL	NOMINAL				
А	1.40	0.055				
В	1.02	0.040				
С	0.30	0.012				
D	0.51	0.020				
Е	0.51	0.020				

#### **NOTES**

1. Controlling dimension: inches.



# **TAPE AND REEL**



SPECIFICATIONS												
REEL DIA.	TAPE WIDTH	A0	В0	КО	D	E	F	W	P0	P2	Р	tmax
178mm (7")	8mm	1.78 ± 0.05	1.78 ± 0.05	0.69 ± 0.05	1.50 ± 0.10	1.75 ± 0.10	3.50 ± 0.05	8.00 ± 0.30	4.00 ± 0.10	2.00 ± 0.05	4.00 ± 0.10	0.25

## NOTES

- 1. Dimensions are in millimeters.
- 2. Surface mount product is taped and reeled in accordance with EIA-481.
- Suffix T7 = 7" Reel 3,000 pieces per 8mm tape.
   Suffix T13 = 13" Reel 10,000 pieces per 8mm tape.
- 5. Marking on Part marking code (see page 2) and pin one defined by dot on package.

Package outline, pad layout and tape specifications per document number 06051.R3 3/11.

ORDERING INFORMATION						
BASE PART NUMBER LEADFREE SUFFIX TAPE SUFFIX QTY/REEL REEL SIZE TUBE QTY						
MSMF05LCC	-P	-T7	3,000	7"	n/a	
MSMF05LCC	-P	-T13	10,000	13"	n/a	

## **COMPANY INFORMATION**

#### **COMPANY PROFILE**

ProTek Devices, based in Tempe, Arizona USA, is a manufacturer of Transient Voltage Suppression (TVS) products designed specifically for the protection of electronic systems from the effects of lightning, Electrostatic Discharge (ESD), Nuclear Electromagnetic Pulse (NEMP), inductive switching and EMI/RFI. With over 25 years of engineering and manufacturing experience, ProTek designs TVS devices that provide application specific protection solutions for all electronic equipment/systems.

ProTek Devices Analog Products Division, also manufactures analog interface, control, RF and power management products.

#### **CONTACT US**

#### **Corporate Headquarters**

2929 South Fair Lane Tempe, Arizona 85282 USA

## By Telephone

General: 602-431-8101 Sales: 602-414-5109

Customer Service: 602-414-5114

### By Fax

General: 602-431-2288

#### By E-mail:

Sales: sales@protekdevices.com

Customer Service: <a href="mailto:service@protekdevices.com">service@protekdevices.com</a>
Technical Support: <a href="mailto:support@protekdevices.com">support@protekdevices.com</a>

#### Web

www.protekdevices.com www.protekanalog.com

COPYRIGHT © ProTek Devices 2007 - This literature is subject to all applicable copyright laws and is not for resale in any manner.

SPECIFICATIONS: ProTek reserves the right to change the electrical and or mechanical characteristics described herein without notice.

DESIGN CHANGES: ProTek reserves the right to discontinue product lines without notice and that the final judgement concerning selection and specifications is the buyer's and that in furnishing engineering and technical assistance. ProTek assumes no responsibility with respect to the selection or specifications of such products. ProTek makes no warranty, representation or guarantee regarding the suitability of its products for any particular purpose, nor does ProTek assume any liability arising out of the application or use of any product or circuit and specifically disclaims any and all liability without limitation special, consequential or incidental damages.

LIFE SUPPORT POLICY: ProTek Devices products are not authorized for use in life support systems without written consent from the factory.