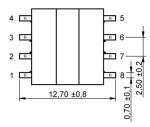
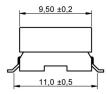
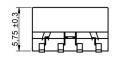
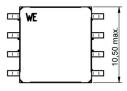
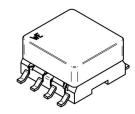
## A Dimensions: [mm]





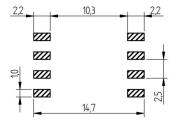




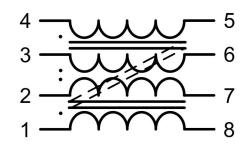


Scale - 2:1

## B Land Pattern: [mm]



## C Schematic:





## **D Electrical Properties:**

Test conditions		Value	Unit	Tol.
100 kHz/ 10 mV	L	4x 1000	μН	±35%
	Z <sub>max</sub>	5000	Ω	typ.
$\Delta T = 40 \text{ K}$	$I_{R}$	350	mA	max.
	$R_{DC}$	0.40	Ω	max.
	U <sub>T</sub>	500	V (AC)	max.
	U <sub>R</sub>	80	V	max.
	100 kHz/ 10 mV	$ \begin{array}{c cccc} 100 \text{ kHz/} & 10 \text{ mV} & L \\ \hline & Z_{max} \\ \Delta T = 40 \text{ K} & I_{R} \\ \hline & R_{DC} \\ \hline & U_{T} \\ \end{array} $	$\begin{array}{c ccccc} 100 \text{ kHz/} 10 \text{ mV} & L & 4x 1000 \\ \hline & Z_{max} & 5000 \\ \Delta T = 40 \text{ K} & I_{R} & 350 \\ \hline & R_{DC} & 0.40 \\ \hline & U_{T} & 500 \\ \hline \end{array}$	100 kHz/ 10 mV   L

## **E General information:**

It is recommended that the temperature of the part does not exceed 125°C under worst case operating conditions.

Ambient temperature:  $-40^{\circ}$ C to  $+85^{\circ}$ C (refering to I<sub>R</sub>)

Operating temperature: -40°C to +125°C

Storage temperature (on tape & reel): -20°C to +40°C; 75% RH max.

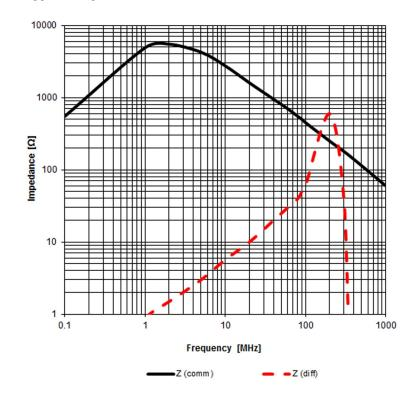
Test conditions of Electrical Properties: 20°C, 33% RH

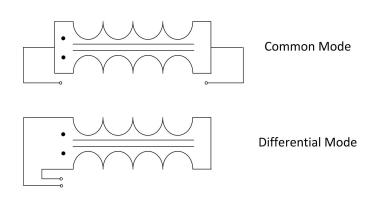
if not specified differently

1												
					Projection ,		DESCRIPTION					
							oxdot WE-SL SMD Common Mode Line Filte					
					Würth Elektronik eiSos Gmbl	H & Co. KG						
					EMC & Inductive Solutions Max-Eyth-Str. 1							
	7.1	2012-07-17	SSt	SSt	74638 Waldenburg		Order No.	COMPLIANT	SIZE			
	7.0	2012-07-17	SSt	SBa	Germany Tel. +49 (0) 79 42 945 - 0		744000	ROHS&REACH WÜRTH ELEKTRONIK	OILL			
	6.0	2010-12-06	SBa		www.we-online.com eiSos@we-online.com		744202	A4				
	REV	DATE	BY	CHECKED	CIOOOSWC OIIIIIC.COIII			•				



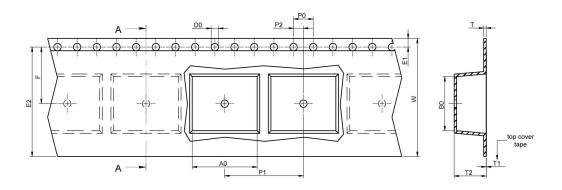
## **F Typical Impedance Characteristics:**



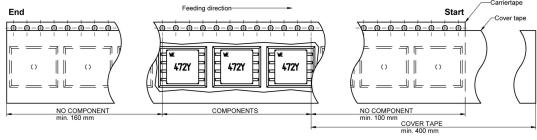


				Projection		DESCRIPTION					
						WE-SL SMD Common Mode Line Filte					
				Würth Elektronik eiSos Gmbl- EMC & Inductive Solutions	H & Co. KG						
7.1	2012-07-17	SSt	SSt	- Max-Eyth-Str. 1 74638 Waldenburg		Order No.	COMPLIANT				
7.0	2012-07-17	SSt	SBa	Germany Tel. +49 (0) 79 42 945 - 0		744000	ROHS&REACH				
6.0	2010-12-06	SBa		www.we-online.com eiSos@we-online.com		744202	A4				
REV	DATE	BY	CHECKED	0.00000000 0.00000000000000000000000000							

## **G Packaging Specification: [mm]**



	A0	В0	w	P1	Т	T1	T2	D0	E1	E2	F	P0	P2	VPE / packaging unit
tolerance	typ.	typ.	+0,3 -0,1	± 0,1	± 0,1	max.	typ.	+0,3 -0,1	± 0,1	min.	± 0,05	± 0,1	± 0,05	
.º 74420x	13,20	11,00	24,00	16,00	0,50	0,10	6,25	1,50	1,75	22,25	11,50	4,00	2,00	600

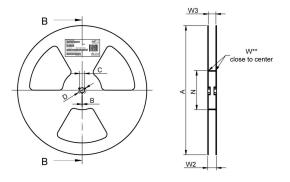


Packaging is referred to the international standard IEC 60286 -3:2007

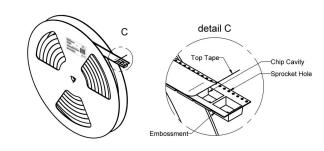


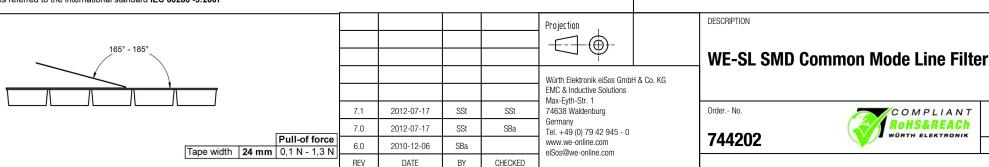
SIZE

A4



	Α	В	С	D	N	W1	W2	W3	W3	
tolerar		min.	± 0,8	min.	min.	+ 1,5	max.	min.	max.	
Tape width	24 mm	330,00	1,50	13,00	20,20	100,00	24,40	30,40	23,90	27,40





## **H Soldering Specifications:**



## **H1: Classification Reflow Profile for SMT components:**



### **H2: Classification Reflow Profiles**

Profile Feature	Pb-Free Assembly	
Preheat		
- Temperature Min (T <sub>smin</sub> )	150°C	
- Temperature Max (T <sub>smax</sub> )	200°C	
- Time (t <sub>S</sub> ) from (T <sub>Smin</sub> to T <sub>Smax</sub> )	60-180 seconds	
Ramp-up rate (T <sub>L</sub> to T <sub>P</sub> )	3°C/ second max.	
Liquidous temperature (T <sub>L</sub> )	217°C	
Time $(t_L)$ maintained above $T_L$	60-150 seconds	
Peak package body temperature (Tp)	See Table H3	
Time within 5°C of actual peak temperature (tp)	20-30 seconds	
Ramp-down rate (T <sub>P</sub> to T <sub>L</sub> )	6°C/ second max.	
Time 25°C to peak temperature	8 minutes max.	

refer to IPC/JEDEC J-STD-020D

## **H3: Package Classification Reflow Temperature**

	Package Thickness	Volume mm³ <350	Volume mm³ 350 - 2000	Volume mm³ >2000
PB-Free Assembly	< 1.6 mm	260°C	260°C	260°C
PB-Free Assembly	1.6 - 2.5 mm	260°C	250°C	245°C
PB-Free Assembly	≥ 2.5 mm	250°C	245°C	245°C

refer to IPC/JEDEC J-STD-020D

				Projection -		DESCRIPTION WE-SL SMD CO	ommon Mode Line Filter			
				Würth Elektronik eiSos GmbH & C EMC & Inductive Solutions	Co. KG					
7.1	2012-07-17	SSt	SSt	- Max-Eyth-Str. 1 74638 Waldenburg	Order No.	COMPLIANT				
7.0	2012-07-17	SSt	SBa	Germany Tel. +49 (0) 79 42 945 - 0		744000	ROHS&REACH			
6.0	2010-12-06	SBa		www.we-online.com eiSos@we-online.com		744202	A. A.			
REV	DATE	BY	CHECKED	CIOCOSSWC OFFIIIIC.COM						

## **I Cautions and Warnings:**

# The following conditions apply to all goods within the product series of WE-SL of Würth Elektronik eiSos GmbH & Co. KG:

#### General:

All recommendations according to the general technical specifications of the data sheet have to be complied with.

The disposal and operation of the product within ambient conditions which probably alloy or harm the wire isolation has to be avoided.

If the product is potted in customer applications, the potting material might shrink during and after hardening. Accordingly to this the product is exposed to the pressure of the potting material with the effect that the core, wire and termination is possibly damaged by this pressure and so the electrical as well as the mechanical characteristics are endanger to be affected. After the potting material is cured, the core, wire and termination of the product have to be checked if any reduced electrical or mechanical functions or destructions have occurred.

The responsibility for the applicability of customer specific products and use in a particular customer design is always within the authority of the customer. All technical specifications for standard products do also apply for customer specific products.

Cleaning solvents which are used to clean the application might damage or change the characteristics of the component.

Direct mechanical impact to the product shall be prevented as the ferrite material of the core could flake or in the worst case it could break.

#### Product specific:

Follow all instructions mentioned in the datasheet, especially:

- The soldering profile has to be complied with according to the technical reflow soldering specification, otherwise no warranty will be sustained.
- •All products are supposed to be used before the end of the period of 12 months based on the transfer of title, if not a 100% solderability can't be warranted.
- Violation of the technical product specifications such as exceeding the nominal rated current will result in the loss of warranty.



				Projection -		DESCRIPTION					
						WE-SL SMD Common Mode Line Filter					
				Würth Elektronik eiSos GmbH & Co. KG EMC & Inductive Solutions							
7.1	2012-07-17	SSt	SSt	- Max-Eyth-Str. 1 74638 Waldenburg		Order No.	COMPLIANT				
7.0	2012-07-17	SSt	SBa	Germany Tel. +49 (0) 79 42 945 - 0		744000	ROHS&REACH				
6.0	2010-12-06	SBa		www.we-online.com eiSos@we-online.com		744202	A4				
REV	DATE	BY	CHECKED	0.000@110 0.111110.00111							

## **J Important Notes:**

## The following conditions apply to all goods within the product range of Würth Elektronik eiSos GmbH & Co. KG:

### 1. General Customer Responsibility

Some goods within the product range of Würth Elektronik eiSos GmbH & Co. KG contain statements regarding general suitability for certain application areas. These statements about suitability are based on our knowledge and experience of typical requirements concerning the areas, serve as general guidance and cannot be estimated as binding statements about the suitability for a customer application. The responsibility for the applicability and use in a particular customer design is always solely within the authority of the customer. Due to this fact it is up to the customer to evaluate, where appropriate to investigate and decide whether the device with the specific product characteristics described in the product specification is valid and suitable for the respective customer application or not.

#### 2. Customer Responsibility related to Specific, in particular Safety-Relevant Applications

It has to be clearly pointed out that the possibility of a malfunction of electronic components or failure before the end of the usual lifetime cannot be completely eliminated in the current state of the art, even if the products are operated within the range of the specifications.

In certain customer applications requiring a very high level of safety and especially in customer applications in which the malfunction or failure of an electronic component could endanger human life or health it must be ensured by most advanced technological aid of suitable design of the customer application that no injury or damage is caused to third parties in the event of malfunction or failure of an electronic component.

#### 3. Best Care and Attention

Any product-specific notes, warnings and cautions must be strictly observed.

#### 4. Customer Support for Product Specifications

Some products within the product range may contain substances which are subject to restrictions in certain jurisdictions in order to serve specific technical requirements. Necessary information is available on request. In this case the field sales engineer or the internal sales person in charge should be contacted who will be happy to support in this matter.

#### 5. Product R&D

Due to constant product improvement product specifications may change from time to time. As a standard reporting procedure of the Product Change Notification (PCN) according to the JEDEC-Standard inform about minor and major changes. In case of further queries regarding the PCN, the field sales engineer or the internal sales person in charge should be contacted. The basic responsibility of the customer as per Section 1 and 2 remains unaffected.



#### 6. Product Life Cycle

Due to technical progress and economical evaluation we also reserve the right to discontinue production and delivery of products. As a standard reporting procedure of the Product Termination Notification (PTN) according to the JEDEC-Standard we will inform at an early stage about inevitable product discontinuance. According to this we cannot guarantee that all products within our product range will always be available. Therefore it needs to be verified with the field sales engineer or the internal sales person in charge about the current product availability expectancy before or when the product for application design-in disposal is considered.

The approach named above does not apply in the case of individual agreements deviating from the foregoing for customer-specific products.

#### 7. Property Rights

All the rights for contractual products produced by Würth Elektronik eiSos GmbH & Co. KG on the basis of ideas, development contracts as well as models or templates that are subject to copyright, patent or commercial protection supplied to the customer will remain with Würth Elektronik eiSos GmbH & Co. KG.

#### 8. General Terms and Conditions

Unless otherwise agreed in individual contracts, all orders are subject to the current version of the "General Terms and Conditions of Würth Elektronik eiSos Group", last version available at www.we-online.com.

				Projection ,		DESCRIPTION						
						   WF-SI SMD (	Common Mode Line Filter					
				Würth Elektronik eiSos Gmbł EMC & Inductive Solutions	H & Co. KG	WE-SE SIMB Common Mode Line i nici						
7.1	2012-07-17	SSt	SSt	- Max-Eyth-Str. 1 74638 Waldenburg		Order No.	COMPLIANT					
7.0	2012-07-17	SSt	SBa	Germany Tel. +49 (0) 79 42 945 - 0		<b>-</b> 44000	ROHS&REACH WÜRTH ELEKTRONIK					
6.0	2010-12-06	SBa		www.we-online.com eiSos@we-online.com		744202	A4					
REV	DATE	BY	CHECKED	GIOCOSWO GIIIIIO.GGIII								