

Technical Data Sheet **High Power LED – 1W**

EHP-AX08F/CT01H-P01

Features

- Feature of the device: small package with high efficiency
- Typical color temperature: 6500 K.
- Typical view angle: 80°.
- Typical light flux output: 60lm @ 350mA.
- ESD protection.
- Soldering methods: Hot bar soldering.
- Grouping parameter: total luminous flux, color temperature.
- Typical optical efficiency: 48 lm/W.
- Thermal resistance (junction to lead): 15 K/W.
- The product itself will remain within RoHS compliant version



- TFT LCD display backlight
- Decorative and entertainment illumination
- Signal and symbol luminaries for orientation marker lights (e.g. steps, exit ways, etc.)
- Exterior and interior automotive illumination

Materials

Items	Description	
Housing black body	Heat resistant polymer	
Encapsulating Resin	Silicone resin	
Lens	Heat resistant clear polymer	
Electrodes	Ag plating copper alloy	
Die attach	Silver paste	
Chip	InGaN	

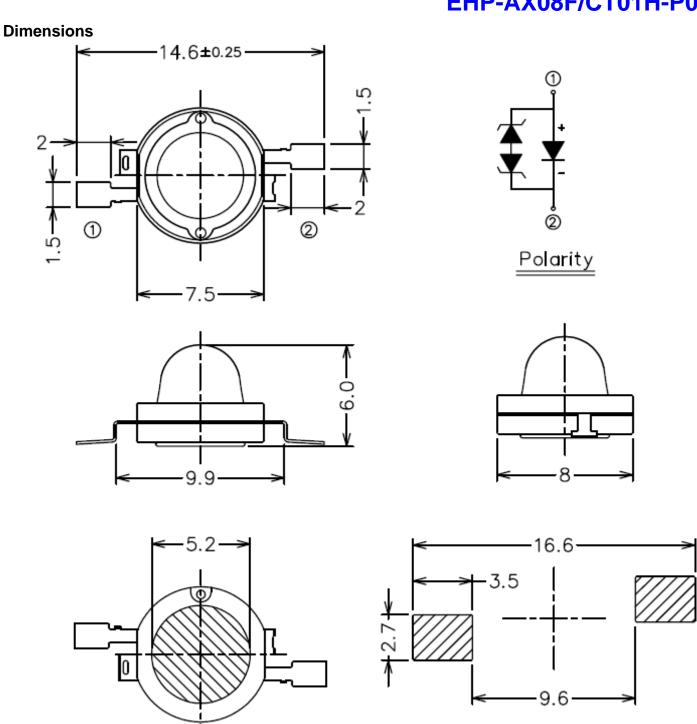


Everlight Electronics Co., Ltd. Page: 1 of 11 http://www.everlight.com Device No.: DSE-8F1-001 Prepared date: May. 06, 2008 Prepared by: Jessie Chueh

Rev.1.0



EHP-AX08F/CT01H-P01



Notes: 1. Dimensions are in millimeters.

2. Tolerances unless dimensions ±0.25mm.

Bot. view

Everlight Electronics Co., Ltd. Device No.: DSE-8F1-001

http://www.everlight.com

Rev.1.0

Page: 2 of 11

Prepared date: May. 06, 2008

Prepared by: Jessie Chueh

Soldering patterns



EHP-AX08F/CT01H-P01

Maximum Ratings (T Ambient=25°C)

Parameter	Symbol	Rating	Unit
Operating Temperature	T _{opr}	-40 ~ +100	°C
Storage Temperature	T_{stg}	-40 ~ +110	°C
Junction temperature	T_j	125	°C
Pulse Forward Current	I _F	500	mA
Power Dissipation	P_d	2.0	w
Junction to heat-sink thermal resistance	R _{th}	15	K/W

Electro-Optical Characteristics (*T_{Ambient}=25°C*)

Parameter	Bin	Symbol	Min	Тур.	Max	Unit	Condition
Luminous Flux ₍₁₎	J4	$oldsymbol{\phi}_{ m v}$	39		45	lm	I _F =350mA
	J5		45		52		
	K1		52		60		
	K2		60		70		
	К3		70		85		
	V1	- V _F	2.95		3.25	_ v	
Forward Voltage ₍₂₎	V2		3.25		3.55		
	V3		3.55		3.85		
	V4		3.85		4.15		
Viewing Angle ₍₃₎		2θ _{1/2}		80		deg	
Color Temperature ₍₄₎		ССТ	4500	6300	10000	К	

Note. 1. Luminous Flux measurement tolerance: ±10%

- 2. Forward Voltage measurement tolerance: ±0.1V
- 3. $2\theta_{1/2}$ is the off axis angle from lamp centerline where the luminous intensity is 1/2 of the peak value.
- 4. X, Y coordination for white light bin areas refer to EHP-A08-AX08 series White and Warm White Binning (DSE-A08-001).

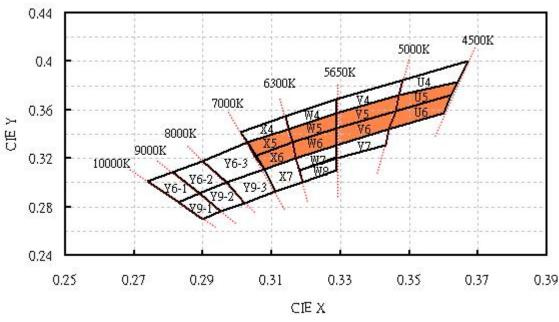
Everlight Electronics Co., Ltd. http://www.everlight.com Rev.1.0 Page: 3 of 11



EHP-AX08F/CT01H-P01

Page: 4 of 11

Cool-White Bin Structure



Standard Specification

part number	CCT range(K)	Color bins	Brightness range(Im)	
EHP-AX08EL/CT01H-P01/4556/Y/J5K2	4500-5650	V5 · V6 · U5 · U6	45~70	
EHP-AX08EL/CT01H-P01/5670/Y/J5K2	5650-7000	X5 · X6 · W5 · W6	45~70	
EHP-AX08EL/CT01H-P01/4556/Y/K2K3	4500-5650	V5 × V6 × U5 × U6	60~85	
EHP-AX08EL/CT01H-P01/5670/Y/K2K3	5650-7000	X5 · X6 · W5 · W6	60~85	

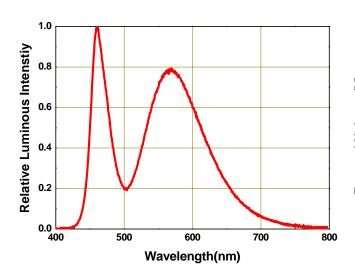
Everlight Electronics Co., Ltd. http://www.everlight.com Rev.1.0 Prepared date: May. 06, 2008 Prepared by: Jessie Chueh



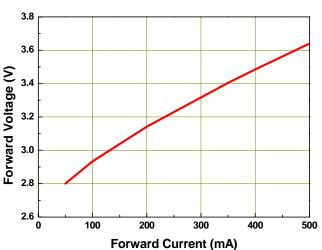
EHP-AX08F/CT01H-P01

Typical Electro-Optical Characteristics Curves

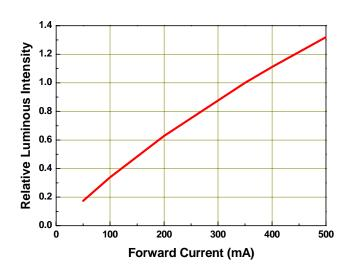
Relative Spectral Distribution, I_F =350mA, $T_{Ambient}$ =25°C



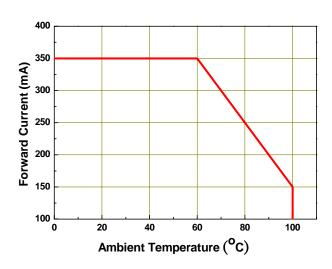
Forward Voltage vs Forward Current, *T*_{Ambient}=25°C



Relative Luminous Intensity vs Forward Current, $T_{Ambient}$ =25 $^{\circ}$ C



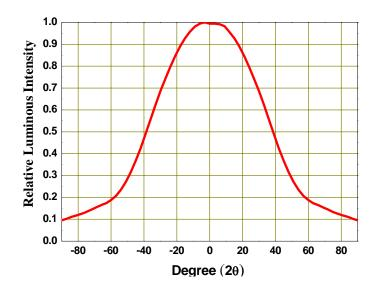
Forward Current Derating Curve, Derating based on T_{imax}=125°C





EHP-AX08F/CT01H-P01

Typical Representative Spatial Radiation Pattern



Everlight Electronics Co., Ltd.

Device No.: DSE-8F1-001

http://www.everlight.com

Prepared date: May. 06, 2008

Rev.1.0

Page: 6 of 11

Prepared by: Jessie Chueh



EHP-AX08F/CT01H-P01

Label explanation

CPN: Customer's Production Number

P/N: Production Number QTY: Packing Quantity CAT: Luminous Ranks

HUE: Dominant Wavelength

REF: Reference

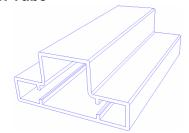
LOT No: Lot Number

MADE IN TAIWAN: Production Place

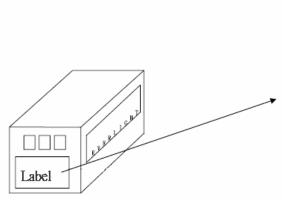


Tube Packing Specifications

1. Tube



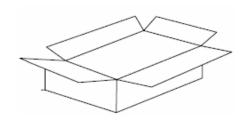
3. Outside Carton



Packing Quantity

- 1. 60 Pcs / Per Tube
- 2. 20 Tubes / Inner Carton
- 3. 12 Inner Cartons / Outside Carton

2. Inner Carton





Everlight Electronics Co., Ltd.

http://www.everlight.com

Rev.1.0

Page: 7 of 11

Device No.: DSE-8F1-001

Prepared date: May. 06, 2008

Prepared by: Jessie Chueh



EHP-AX08F/CT01H-P01

Reliability Test Items and Results

Stress Test	Stress Condition	Stress Duration	
Solderability	Tsol=230°C, 5sec	1 times	
Resistance to Solder Heat	Tsol=260°C, 10sec, 6min	3 times	
Thermal Shock	$ extstyle H: +110^\circ\mathbb{C}$ 20min. ' \int 10sec. ' $\mathbb{L}: -$ 40 $^\circ\mathbb{C}$ 20min.	500 Cycles	
Temperature Cycle	$H: +100^\circ\mathbb{C}$ 30min. ' \int 5min. ' $L: -40^\circ\mathbb{C}$ 30min.	1000 Cycles	
High Temperature/Humidity Reverse Bias	Ta=85℃ , RH=85%	1000hours	
High Temperature/Humidity Operation	Ta=85℃ , RH=60%, IF=225mA	1000hours	
High Temperature Storage	Ta=110°C	1000hours	
Low Temperature Storage	Ta=-40°C	1000hours	
Intermittent operational Life	Ta=25℃, IF=1000mA 30mS on/ 2500mS off	1000hours	
High Temperature Operation Life #1	Ta=55°ℂ , IF=350mA	1000hours	
High Temperature Operation Life #2	Ta=85°ℂ, IF=225mA	1000hours	
High Temperature Operation Life #3	Ta=100℃, IF=150mA	1000hours	
Low Temperature Operation Life	Ta=-40℃, IF=350mA	1000hours	
Power Temperature Cycle	$H: +85^\circ\mathbb{C}$ 15min. ' J 5min. ' $L: -40^\circ\mathbb{C}$ 15min. IF=225mA,2min on/off	1000cycles	
ESD Human Body Model	2000V, Interval:0.5sec	3 times	
ESD Machine Model	200V, Interval:0.5sec	3 times	

*Im: BRIGHTNESS ATTENUATE DIFFERENCE(1000hrs) < 50%

*VF: FORWARD VOLTAGE DIFFERENCE < 20%

Everlight Electronics Co., Ltd. http://www.everlight.com Rev.1.0 Page: 8 of 11



EHP-AX08F/CT01H-P01

Precautions For Use

1. Over-current-proof

Though EHP-A08 has conducted ESD protection mechanism, customer must not use the device in reverse and should apply resistors for extra protection. Otherwise slight voltage shift may cause enormous current change and burn out failure would happen.

2. Storage

- i. Do not open moisture proof bag before the products are ready to use.
- ii. Before opening the package, the LEDs should be kept at 30℃ or less and 90%RH or less.
- iii. The LEDs should be used within a year.
- iv. After opening the package, the LEDs should be kept at 30℃ or less and 70%RH or less.
- v. The LEDs should be used within 168 hours (7 days) after opening the package.
- vi. If the moisture absorbent material (silicone gel) has faded away or the LEDs have exceeded the storage time, baking treatment should be performed using the following conditions.
- vii. Pre-curing treatment : 60±5°C for 24 hours.

3. Thermal Management

i. For maintaining the high flux output and achieving reliability, EHP-A08 series LED package should be mounted on a metal core printed circuit board (MCPCB) with proper thermal connection to dissipate approximately 1W of thermal energy under 350mA operation.

MCPCB structure



Recommend:

$$Max T_{Slug} = 70^{\circ}C$$

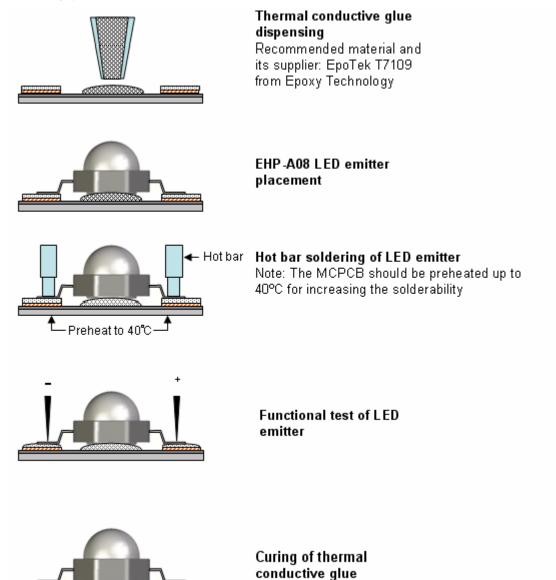
- ii. Special thermal designs are also recommended to take in outer heat sink design, such as FR4
 PCB on Aluminum with thermal vias or FPC on Aluminum with thermal conductive adhesive, etc.
- iii. Sufficient thermal management must be conducted, or the die junction temperature will be over the limit under large electronic driving and LED lifetime will decrease critically.

Everlight Electronics Co., Ltd. http://www.everlight.com Rev.1.0 Page: 9 of 11



EHP-AX08F/CT01H-P01

4. Assembly process flow



Handling Indications: Do not handle the EHP-A08 by the lens at any time during the assembly process. This can cause damage to the optical surfaces or may dislocate the lens if excessive force is applied.

5. Soldering Iron

- i. For prototype builds or small series production runs it is possible to place and solder the LED by hand.
- Dispensing thermal conductive glue or grease on the substrates and follow its curing spec. Press LED housing to closely connect LED and substrate.

Everlight Electronics Co., Ltd. http://www.everlight.com Rev.1.0 Page: 10 of 11



EHP-AX08F/CT01H-P01

- iii. It is recommended to hand solder the leads with a solder tip temperature of 280°C for less than 3 seconds within once in less than the soldering iron capacity 25W. Leave two seconds and more intervals, and do soldering of each terminal.
- iv. Be careful because the damage of the product is often started at the time of the hand solder.

Everlight Electronics Co., Ltd. http://www.everlight.com Rev.1.0 Page: 11 of 11