
Power Supply Voltage & Signal CAM-B49, CCM-B50 Series

Connectors

FEATURES

- 1.12 pin and 15 pin power connector of an angle type on the plug side.
- 2. The lock device ensures secure fitting.
- 3. This type is common to both power and signal contact pins.



HOW TO ORDER

1. CAM-B49 Series (Plug)

1 Series No.

2 No. of contacts (012: 12pins, 015: 15pins)

3 Housing material (02: PBT resin)

4 Housing UL grade (0: UL94V-0)

5 Contact plating (I: Tin reflow plating)

6 Contact plating thickness (J: 3.0µ)

7 Contact tail style (B : Angle)

8 Accessory for connector outside (A: None)

9 Accessory for connector inside (A: None)

2. CCM-B50 Series (Socket)

 $\underbrace{\mathsf{B50}}_{\mathsf{1}} - \underbrace{\mathsf{012}}_{\mathsf{2}} - \underbrace{\square \square \square}_{\mathsf{3}}$

1 Series No.

2 No. of contacts (012:12pins)

3 Running No. assigned by us

SPECIFICATIONS

ELECTRICAL CHARACTERISTICS

Rated Voltage	14V DC		
Rated Current	10A		
Withstanding Voltage	500V AC (rms) 1minute		
Insulation Resistance	100MΩ min. (at 500V DC)		
Contact Resistance	70mΩ max.		

MECHANICAL CHARACTERISTICS

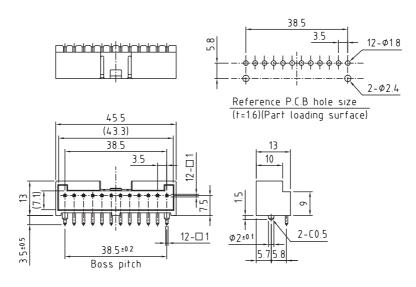
Life (Matching Cycle)	30 times
Total Insertion Force	117.6N (12kgf) max.
Total Withdrawal Force	7.06N (0.72kgf) min.
Using Temperature Range	−35~+85°C

MATERIAL & FINISH

С	omponent Parts Material		Finish	
CAM-B49	Housing	Glass filled PBT resin (Black)		
Series (Plug)	Contact	Copper Alloy	Tin reflow plating	
CCM-B50	Shielded Case	46 Nylon		
Series (Socket)	Contact	Copper Alloy	Tin reflow plating	

DIMENSIONS

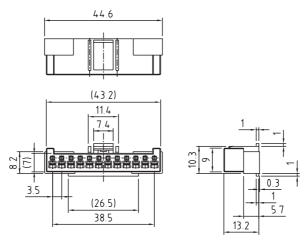
CAM-B49



Unit: mm

No. of Contacts	Part No.	Dimensions			
		L	Α	В	С
12	B49-012-020-HJBAA	38.5	45.5	43.3	38.5
15	B49-015-020-HJBAA	49	56	53.8	49

CCM-B50



Unit : mm

No. of Contacts	Part No.	Dimensions			
		L	Α	В	
12	B50-012-□□□□	38.5	44.6	43.2	
15	B50-015-□□□□	49	53.7	55.1	