

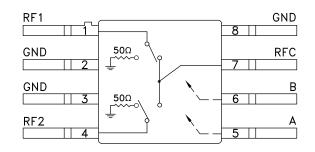
### **GaAs MMIC HIGH ISOLATION SMT** SPDT SWITCH, DC - 6 GHz

### Typical Applications

The HMC232G8 is ideal for:

- Telecom Infrastructure
- Microwave Radio & VSAT
- Military Radios, Radar & ECM
- Space Systems
- Test Instrumentation

### **Functional Diagram**



#### **General Description**

Isolation: 48 dB @ 2 GHz

Non-Reflective Design

34 dB @ 6 GHz

Hermetic Surface Mount Package

Insertion Loss: 1.5 dB Typical @ 4 GHz

**Features** 

The HMC232G8 is a broadband high isolation nonreflective GaAs MESFET SPDT switch in a hermetic surface mount package. Covering DC to 6 GHz, the switch features >48 dB isolation up to 2 GHz and >34 dB isolation up to 6 GHz. The switch operates using complementary negative control voltage logic lines of -5/0V and requires no bias supply.

dB

dB

dB

dB

dB

dB

dB

#### Parameter Min. Max. Units Frequency Тур. DC - 2.0 GHz 1.4 1.7 Insertion Loss DC - 4.0 GHz 1.5 1.8 DC - 6.0 GHz 1.8 2.2 DC - 2.0 GHz 48 43 Isolation DC - 4.0 GHz 33 38 DC - 6.0 GHz 29 34 Return Loss "On State" DC - 6.0 GHz 16

# Electrical Specifications, $T_A = +25^{\circ}$ C, With 0/-5V Control, 50 Ohm System

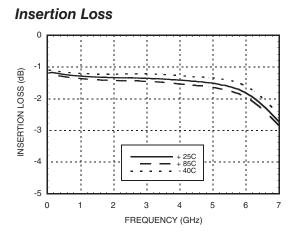
Return Loss RF1, RF2	"Off State"	DC - 2.0 GHz DC - 4.0 GHz DC - 6.0 GHz		11 9 8	dB dB dB
Input Power for 1 dB Compression		0.5 - 6.0 GHz	22	27	dBm
Input Third Order Intercept (Two-Tone Input Power= +7 dBm Each Tone, 1 MHz Tone S	Separation)	0.5 - 6.0 GHz		46	dBm
Switching Characteristics tRISE, tFALL (10/90% RF) tON, tOFF (50% CTL to 10/90% RF)		DC - 6.0 GHz		3 6	ns ns

10

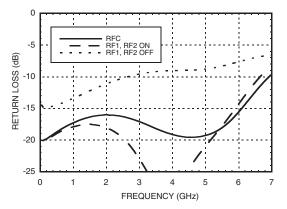
SWITCHES - SMT

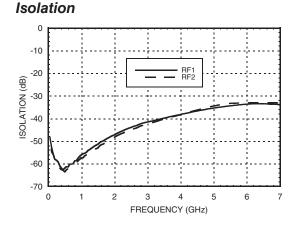


### GaAs MMIC HIGH ISOLATION SMT SPDT SWITCH, DC - 6 GHz

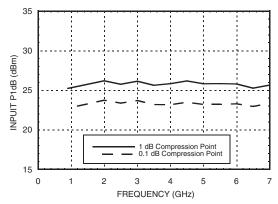


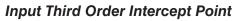
**Return Loss** 

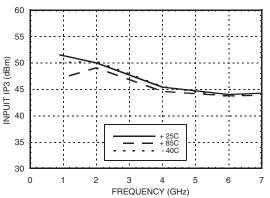




0.1 and 1 dB Input Compression Point







For price, delivery, and to place orders, please contact Hittite Microwave Corporation: 20 Alpha Road, Chelmsford, MA 01824 Phone: 978-250-3343 Fax: 978-250-3373 Order On-line at www.hittite.com



### GaAs MMIC HIGH ISOLATION SMT SPDT SWITCH, DC - 6 GHz

#### Absolute Maximum Ratings

RF Input Power (Vctl= -5V) (0.5 - 6 GHz)	+30 dBm (@ +50 °C)
Control Voltage Range (A & B)	+1.0V to -7.5 Vdc
Channel Temperature	150 °C
Thermal Resistance (R <sub>TH</sub> ) (junction to lead)	94 °C/W
Storage Temperature	-65 to +150 °C
Operating Temperature	-40 to +85 °C
ESD Sensitivity (HBM)	Class 1A



#### ELECTROSTATIC SENSITIVE DEVICE OBSERVE HANDLING PRECAUTIONS

#### **Control Voltages**

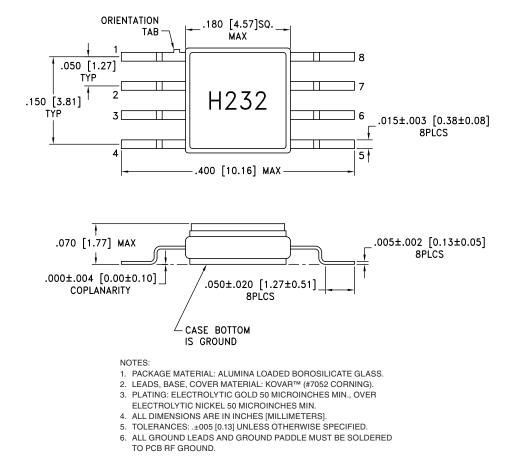
State	Bias Condition
Low	0 to -0.2V @ 10 uA Max.
High	-5V @ 10 uA Typ. to -7V @ 45 uA Typ.

#### **Truth Table**

Control Input		Signal Path State		
A	В	RFC to RF1	RFC to RF2	
High	Low	ON	OFF	
Low	High	OFF	ON	

Caution: Do not "Hot Switch" power levels greater than +27 dBm (Vctl = 0/-5 Vdc).

### **Outline Drawing**



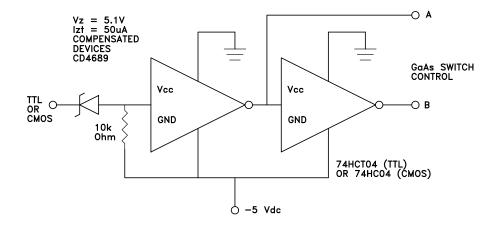
For price, delivery, and to place orders, please contact Hittite Microwave Corporation: 20 Alpha Road, Chelmsford, MA 01824 Phone: 978-250-3343 Fax: 978-250-3373 Order On-line at www.hittite.com

10



# GaAs MMIC HIGH ISOLATION SMT SPDT SWITCH, DC - 6 GHz

#### **Suggested Driver Circuit**



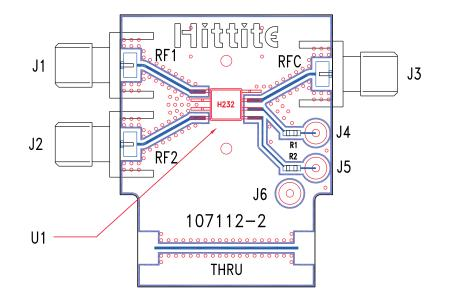
#### **Pin Descriptions**

Pin Number	Function	Description	Interface Schematic
1, 4, 7	RF1, RF2, RFC	This pin is DC coupled and matched to 50 Ohm. Blocking capacitors are required if RF line potential is not equal to 0V.	
2, 3, 8	GND	Package bottom must also be connected to PCB RF ground.	
5	А	See truth table and control voltage table.	R
6	В	See truth table and control voltage table.	↓ c ↓



# GaAs MMIC HIGH ISOLATION SMT SPDT SWITCH, DC - 6 GHz

#### **Evaluation PCB**



#### List of Materials for Evaluation PBC 107261 <sup>[1]</sup>

Item	Description
J1 - J3	PCB Mount SMA RF Connector
J4 - J6	DC Pin
R1, R2	100 Ohm Resistor, 0603 Pkg.
U1	HMC232G8 SPDT Switch
PCB [2]	107112 Evaluation PCB

Reference this number when ordering complete evaluation PCB
Circuit Board Material: Rogers 4350

The circuit board used in the final application should be generated with proper RF circuit design techniques. Signal lines at the RF port should have 50 ohm impedance and the package ground leads and package bottom should be connected directly to the ground plane similar to that shown above. The evaluation circuit board shown above is available from Hittite Microwave Corporation upon request.



GaAs MMIC HIGH ISOLATION SMT SPDT SWITCH, DC - 6 GHz

Notes: