
Vishay Dale



Thick Film Chip Resistor Attenuator, Surface Mount



FEATURES

 Single component reduces board space and component counts - replaces 3 or more components



Tolerance matching and temperature tracking superior to individuăl components

Maximum power dissipation: CZA06S; 0.040 W for CZA04S

Consult factory for extended values,

non-standard tolerances, impedance matching and other attenuation values Frequency range: DC to 3 GHz

COMPLIANT

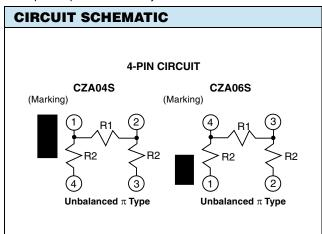
Compliant to RoHS directive 2002/95/EC

STANDARD ELECTRICAL SPECIFICATIONS					
GLOBAL MODEL	POWER RATING P _{70 °C}	IMPEDANCE	ATTENUATION RANGE AND TOLERANCE		
GLOBAL MODEL	W	Ω	± 0.3 dB (L)	± 0.5 dB (H)	
CZA04S	0.040	50	1 dB to 5 dB	6 dB to 20 dB	
CZA06S	0.075	50/75/100/300/600	1 dB to 5 dB	6 dB to 20 dB	

Note

• Power rating depends on the maximum temperature at the solder point, the component placement density and the substrate material.

IMPEDANCE	50 Ω	75 Ω	100 Ω	300 Ω	600 Ω
	1	1	1	1	1
	1.5	1.5	1.5	1.5	1.5
	2	2	2	2	2
	3	3	3	3	3
	4	4	4	4	4
	5	5	5	5	5
	6	6	6	6	6
Attenuation	10	10	10	10	10
in	11	11	11	11	11
	12	12	12	12	12
dB	13	13	13	13	13
	14	14	14	14	14
	15	15	15	15	15
	16	16	16	16	16
	17	17	17	17	17
	18	18	18	18	18
	19	19	19	19	19
	20	20	20	20	20



TECHNICAL SPECIFICATIONS					
PARAMETER	UNIT	CZA04S	CZA06S		
Rated dissipation at 70 °C	W	0.040	0.075		
VSWR		1.2 max.	1.2 max.		
Category temperature range	°C	- 55 to + 125	- 55 to + 150		
Frequency range		DC to 3 GHz	DC to 3 GHz		

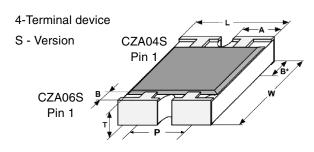
GLOBAL PART NUMBER INFORMATION New Global Part Numbering: CZA06S04015050LRT (preferred part numbering format) С Ζ Α 0 6 S 0 4 0 1 5 0 5 0 R Т MODEL **PIN COUNT** ATTENUATION **IMPEDANCE TOLERANCE PACKAGING SPECIAL** CZA04S 04 = 4 pin010 = 1.0 dB**050** = 50 Ω $H = \pm 0.5 \, dB$ **EA** =Lead (Pb)-free, T/R (all) (Dash number) CZA06S Up to 1 digit Blank = Standard $015 = 1.5 \, dB$ $075 = 75 \Omega$ $L = \pm 0.3 \, dB$ TD = Tin lead, T/R (04 only) **020** = 2.0 dB $\mathbf{Z} = 0 \Omega \text{ Jumper}$ **100** = 100 Ω RT = Tin lead, T/R (06 only) 150 = 15.0 dB $000 = 0 \Omega$ Jumper $\mathbf{000} = 0 \ \Omega \ \text{Jumper}$ Historical Part Number Example: CZA06S04015050LRT (will continue to be accepted) CZA **06S** 04 015 RT 050 CASE SIZE PIN COUNT TOLERANCE **PACKAGING** MODEL ATTENUATION **IMPEDANCE**

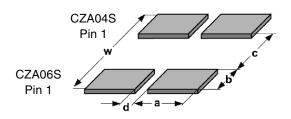
Pb containing terminations are not RoHS compliant, excemptions may apply



Thick Film Chip Resistor Attenuator, Surface Mount

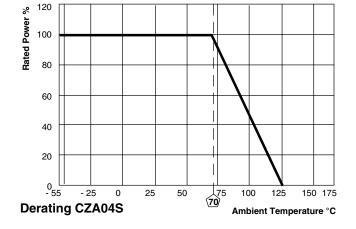
DIMENSIONS

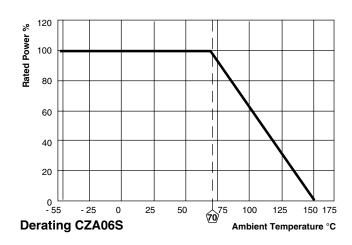




GLOBAL	DIMENSIONS in inches (millimeters)							
MODEL	L	W	Т	Α	Р	В	В*	
CZA04S	0.039 ± 0.004	0.039 ± 0.006	0.014 ± 0.004	0.013 ± 0.006	0.026	0.006 ± 0.004	0.010 ± 0.004	
	(1.00 ± 0.10)	(1.00 ± 0.15)	(0.36 ± 0.10)	(0.33 ± 0.15)	(0.65)	(0.15 ± 0.10)	(0.25 ± 0.10)	
CZA06S	0.063 ± 0.006	0.059 ± 0.006	0.020 ± 0.004	0.024 ± 0.006	0.031	0.012 ± 0.006	0.012 ± 0.006	
	(1.60 ± 0.15)	(1.50 ± 0.15)	(0.51 ± 0.10)	(0.61 ± 0.15)	(0.80)	(0.30 ± 0.15)	(0.30 ± 0.15)	

SOLDER PAD DIMENSIONS in inches (millimeters)						
	С	w	d	а	b	
CZA04S	0.018 (0.45)	0.083 (2.10)	0.008 (0.20)	0.018 (0.45)	0.032 (0.82)	
CZA06S	0.031 (0.80)	0.122 (3.10)	0.014 (0.36)	0.025 (0.63)	0.045 (1.15)	





PERFORMANCE					
TEST	CONDITIONS OF TEST	TEST RESULTS (TYPICAL TEST LOTS)			
	CONDITIONS OF TEST	0.5 dB to 5 dB	6 dB to 20 dB		
Endurance test at 70 °C per EIA 575-3.14	1000 h at 70 °C, 1.5 h "ON", 0.5 h "OFF"	± 0.2 dB	± 0.3 dB		
Overload per EIA 575-3.6	Short time overload	± 0.2 dB	± 0.3 dB		
Thermal shock	Per EIA 575-3.5	± 0.2 dB	± 0.3 dB		
Moisture resistance	Per EIA 575-3.10	± 0.2 dB	± 0.3 dB		
Resistance to soldering heat	10 s at 260 °C solder bath temperature EIA 575 3.8	± 0.2 dB	± 0.3 dB		
High temperature exposure	Per EIA 575-3.7	± 0.2 dB	± 0.3 dB		
Low temperature operations	Per EIA-575-3.6	± 0.2 dB	± 0.3 dB		
Solderability and leaching	EIA 575-3.12	95 % coverage			

Document Number: 31061 Revision: 27-Apr-10





Vishay

Disclaimer

ALL PRODUCT, PRODUCT SPECIFICATIONS AND DATA ARE SUBJECT TO CHANGE WITHOUT NOTICE TO IMPROVE RELIABILITY, FUNCTION OR DESIGN OR OTHERWISE.

Vishay Intertechnology, Inc., its affiliates, agents, and employees, and all persons acting on its or their behalf (collectively, "Vishay"), disclaim any and all liability for any errors, inaccuracies or incompleteness contained in any datasheet or in any other disclosure relating to any product.

Vishay makes no warranty, representation or guarantee regarding the suitability of the products for any particular purpose or the continuing production of any product. To the maximum extent permitted by applicable law, Vishay disclaims (i) any and all liability arising out of the application or use of any product, (ii) any and all liability, including without limitation special, consequential or incidental damages, and (iii) any and all implied warranties, including warranties of fitness for particular purpose, non-infringement and merchantability.

Statements regarding the suitability of products for certain types of applications are based on Vishay's knowledge of typical requirements that are often placed on Vishay products in generic applications. Such statements are not binding statements about the suitability of products for a particular application. It is the customer's responsibility to validate that a particular product with the properties described in the product specification is suitable for use in a particular application. Parameters provided in datasheets and/or specifications may vary in different applications and performance may vary over time. All operating parameters, including typical parameters, must be validated for each customer application by the customer's technical experts. Product specifications do not expand or otherwise modify Vishay's terms and conditions of purchase, including but not limited to the warranty expressed therein.

Except as expressly indicated in writing, Vishay products are not designed for use in medical, life-saving, or life-sustaining applications or for any other application in which the failure of the Vishay product could result in personal injury or death. Customers using or selling Vishay products not expressly indicated for use in such applications do so at their own risk and agree to fully indemnify and hold Vishay and its distributors harmless from and against any and all claims, liabilities, expenses and damages arising or resulting in connection with such use or sale, including attorneys fees, even if such claim alleges that Vishay or its distributor was negligent regarding the design or manufacture of the part. Please contact authorized Vishay personnel to obtain written terms and conditions regarding products designed for such applications.

No license, express or implied, by estoppel or otherwise, to any intellectual property rights is granted by this document or by any conduct of Vishay. Product names and markings noted herein may be trademarks of their respective owners.

Document Number: 91000 www.vishay.com Revision: 11-Mar-11