Single output

# **Series AMER150-AZ** up to 6.3A | AC-DC LED driver



## **FEATURES:**

- AC-DC LED Driver
- Input range 90-277VAC/47-440Hz
- High Efficiency up to 91%
- Operating temperature -40 to 85°C
- Over Voltage Protection
- Waterproof Case rated IP68
- Power Factor Correction
- SCP, Over Current Protection







Model	Max Output Power (W) *	Output Voltage Range (V)	Output Current (A)	Input Voltage (VAC/Hz)	Input Voltage (VDC)	Efficiency (%)
AMER150-50300AZ	150	36-50	3	90-277/47-440	120-390	91
AMER150-36420AZ	150	24-36	4.16	90-277/47-440	120-390	90
AMER150-24630AZ	151.2	12-24	6.3	90-277/47-440	120-390	90

<sup>\*</sup>Exceeding the maximum output power will permanently damage the converter NOTE: All specifications in this datasheet are measured at an ambient temperature of 25°C, humidity<75%, nominal input voltage and at rated output load unless otherwise specified.

**Input Specifications** 

Parameters	Conditions	Typical	Maximum	Units	
Investor accompant (2000)	115VAC	50		А	
Inrush current <2ms	230VAC	75			
Leakage current	115VAC	0.75		Λ	
	230VAC	1		mA	
AC current	115VAC	2.2		А	
	230VAC	0.7			
Dawer Factor	115VAC		0.98		
Power Factor	230VAC		0.94		
External fuse			250V/3.5A		
Start up time		500		ms	
Surge voltage	2sec		440	V	

**Output Specifications** 

Parameters	Conditions	Typical	Maximum	Units
Current accuracy		±3		%
Line regulation	LL-HL	±1		%
Load regulation	0-100% load	±3		%
Ripple & Noise *	20MHz Bandwidth	75		mV p-p
Hold-up time (min)		45		ms
Current adjustment range		100-0		%

<sup>\*</sup> Tested with 0.1µF (M/C) or (C/C) and 47µF (E/C) parallel capacitors at the end.

**Isolation Specifications** 

Parameters	Conditions	Typical	Rated	Units
Tested I/O voltage	3sec		3000	VAC
Isolation Resistance	500VDC	>1000		ΜΩ
Isolation Capacitance		1000		pF

**General Specifications** 

Parameters	Conditions	Typical	Maximum	Units
Switching frequency		100		KHz
Over current protection		95-110% of lout		
Over voltage protection		110% of Vout		

Tel: +1 514 620 2722 www.aimtec.com Toll free: + 1 888 9 AIMTEC



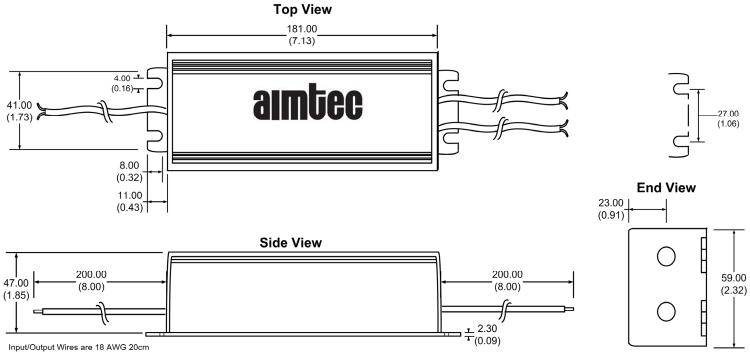
**General Specifications (continued)** 

Parameters	Conditions	Typical	Maximum	Units
Short circuit protection	Continuous			
Short circuit restart	Auto recovery			
Over temperature protection		>105°C		
Operating temperature	With derating over 55°C	-40 to +85		°C
Maximum case temperature			100	°C
Storage temperature		-40 to +95		°C
Temperature coefficient		±0.02		% / °C
Cooling	Free air convection			
Humidity			95	% RH
Case material	Aluminum			
Potting	Epoxy (IP67 rated)			
Wires	UL1015 18AWG input & 14AWG output *20CM			
Weight	750			g
Dimensions (L X H X W)	7.13 x 2.32 x 1.85 inches 181.00 x 59.00 x 47.00 mm			
MTBF	>400,000 hrs (MIL-HDBK-217F at +25°C)			

**Safety Specifications** 

Parameters	
Agency approvals	cULus (pending), CE
Standards	UL8750, UL60950-1, EN55022, class B, EN60529(IP68), EN61347-1, EN61347-2-13

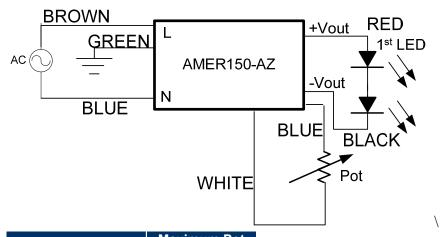
## **Dimensions**



Measurements in Millimeters (inch) Case Tolerance: ±0.5 (±0.02)

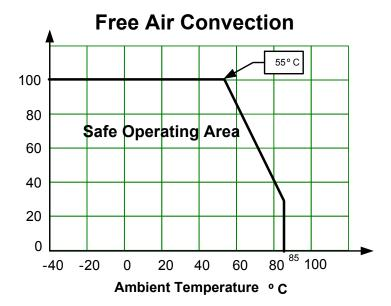


# **Application Circuit**



Model Number	Maximum Pot Value (kΩ)
AMER150-50300AZ	19.00
AMER150-36420AZ	28.00
AMER150-24630AZ	27.00

# **Temperature graph**

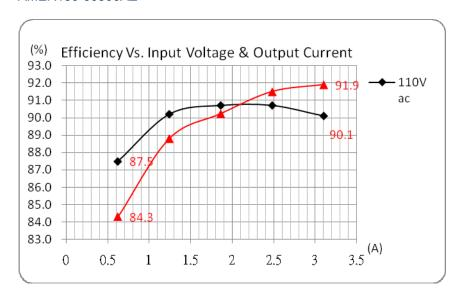


F 052.1e R3.H 3 of 9 North America only

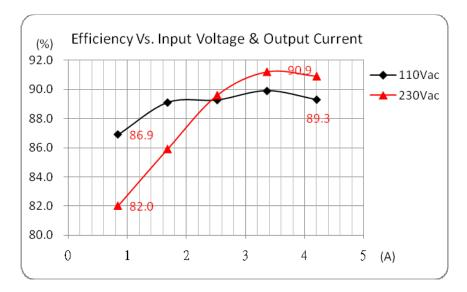


# **Efficiency vs. Input Voltage & Output Current (CC mode)**

## AMER150-50300AZ



#### AMER150-36420AZ

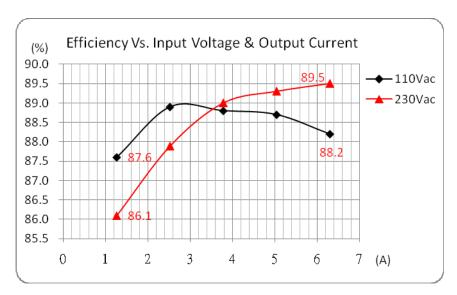


F 052.1e R3.H 4 of 9



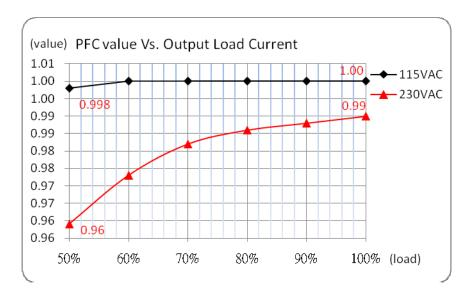
# **Efficiency vs. Input Voltage & Output Current (CC mode) Continued**

## AMER150-24630AZ



# PFC value vs. Output Load Current (CC mode)

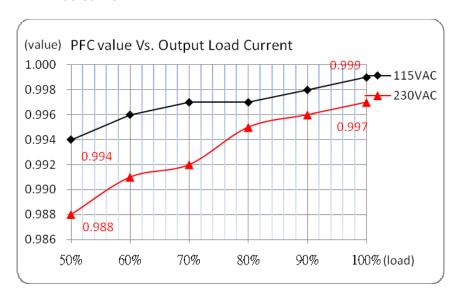
#### AMER150-50300AZ



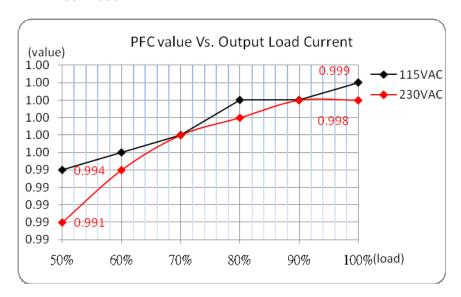


# PFC value vs. Output Load Current (CC mode) Continued

## AMER150-36420AZ



## AMER150-24630AZ

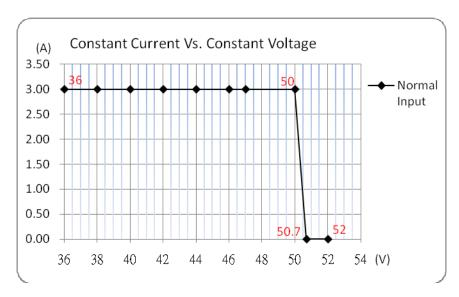


F 052.1e R3.H 6 of 9 North America only

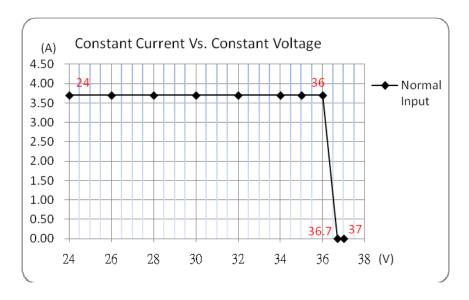


# **Constant Current vs. Constant Voltage Mode**

## AMER150-50300AZ



## AMER150-36420AZ

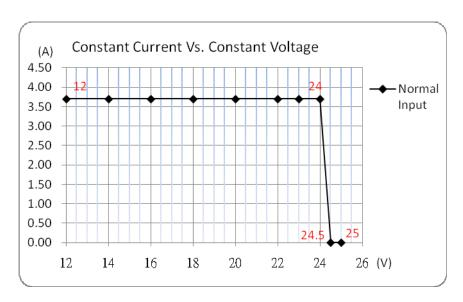


7 of 9 F 052.1e R3.H



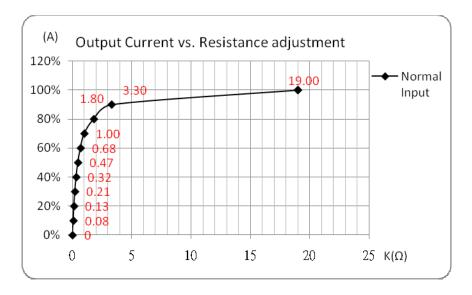
## **Constant Current vs. Constant Voltage Mode** Continued

## AMER150-24630AZ



# **Output Current vs. Radj**

## AMER150-50300AZ

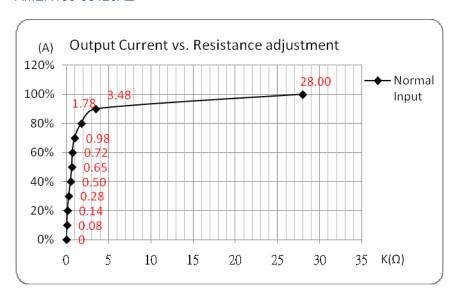


F 052.1e R3.H

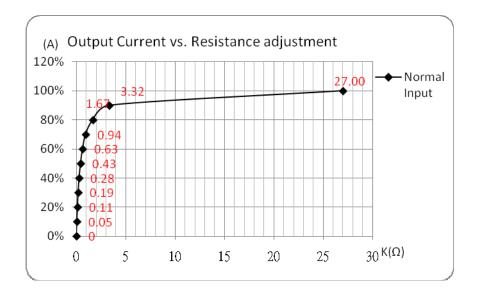


# Output Current vs. Radj Continued

#### AMER150-36420AZ



#### AMER150-24630AZ



NOTE: 1. Datasheets are updated as needed and as such, specifications are subject to change without notice. Once printed or downloaded, datasheets are no longer controlled by Aimtec; refer to www.aimtec.com for the most current product specifications. 2. Product labels shown, including safety agency certifications on labels, may vary based on the date manufactured. 3. Mechanical drawings and specifications are for reference only. 4. All specifications are measured at an ambient temperature of 25°C, humidity<75%, nominal input voltage and at rated output load unless otherwise specified. 5. Aimtec may not have conducted destructive testing or chemical analysis on all internal components and chemicals at the time of publishing this document. CAS numbers and other limited information are considered proprietary and may not be available for release. 6. This product is not designed for use in critical life support systems, equipment used in hazardous environments, nuclear control systems or other such applications which necessitate specific safety and regulatory standards other the ones listed in this datasheet. 7. Warranty is in accordance with Aimtec's standard Terms of Sale available at www.aimtec.com.