

SAW Components

SAW filter

Short range devices

Series/type: B4143

Ordering code: B39192B4143U410

Date: June 26, 2006

Version: 2.0

[©] EPCOS AG 2006. Reproduction, publication and dissemination of this data sheet, enclosures hereto and the information contained therein without EPCOS' prior express consent is prohibited.



SAW Components B4143

SAW filter 1880.00 MHz

Data sheet



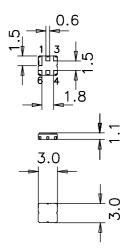
Application

- Low-loss RF filter for mobile telephone PCS systems, transmit path
- Usable passband 60 MHz
- \blacksquare No matching network required for operation at 50 Ω



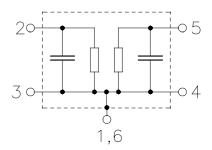
Features

- Package size 3.0 x 3.0 x 1.1 mm³
- Package code DCC6C
- RoHS compatible
- Approximate weight 0.037 g
- Package for Surface Mount Technology (SMT)
- Ni, gold-plated terminals
- Lead free soldering compatible with J STD20C
- AEC-Q200 qualified component family
- Electrostactic Sensitive Device (ESD)



Pin configuration

- 2 Input
- 3 Input ground
- 5 Output
- 4 Output ground
- 1,6 To be grounded





SAW Components B4143

SAW filter 1880.00 MHz

Data sheet = MD

Characteristics

 $\begin{array}{llll} \mbox{Reference temperature:} & T_{\mbox{A}} = +25 \ ^{\circ}\mbox{C} \\ \mbox{Terminating source impedance:} & Z_{\mbox{S}} = 50 \ \Omega \\ \mbox{Terminating load impedance:} & Z_{\mbox{L}} = 50 \ \Omega \\ \end{array}$

		min.	typ.	max.	
Center frequency	f _C	_	1880.00	_	MHz
Maximum insertion attenuation 1850.00 1910.00 MHz	α_{max}	_	3.2	4.0	dB
Amplitude ripple (p-p) 1850.00 1910.00 MHz	Δα	_	1.7	2.5	dB
Input VSWR 1850.00 1910.00 MHz		_	2.0	2.2	
Output VSWR 1850.00 1910.00 MHz		_	2.0	2.2	
Attenuation 10.00 1570.00 MHz 1570.00 1720.00 MHz 1930.00 1935.00 MHz 1935.00 1990.00 MHz 2032.00 2125.00 MHz 2125.00 2340.00 MHz 2340.00 3000.00 MHz 3000.00 3500.00 MHz	α	23.0 33.0 15.0 20.0 35.0 35.0 30.0 15.0	26.0 35.0 24.0 27.0 36.5 37.0 39.0 24.0	- - - - - -	dB dB dB dB dB dB dB



SAW Components B4143

SAW filter 1880.00 MHz

Data sheet

Characteristics

Temperature range for specification:

 $T_A = -10 \,^{\circ}\text{C to } +70 \,^{\circ}\text{C}$ $Z_S = 50 \,\Omega$ $Z_L = 50 \,\Omega$ Terminating source impedance: Terminating load impedance:

		min.	typ.	max.	
			@ 25 °C		
Center frequency	f _C	_	1880.00	_	MHz
Maximum insertion attenuation 1850.00 1910.00 MHz	α_{max}	_	3.5	4.6	dB
Amplitude ripple (p-p) 1850.00 1910.00 MHz	Δα	_	2.0	3.1	dB
Input VSWR 1850.00 1910.00 MHz		_	2.0	2.2	
Output VSWR 1850.00 1910.00 MHz		_	2.0	2.2	
Attenuation 10.00 1448.00 MHz 1448.00 1570.00 MHz 1570.00 1720.00 MHz 1930.00 1935.00 MHz 1935.00 1990.00 MHz 2032.00 2125.00 MHz 2125.00 2340.00 MHz 2340.00 3000.00 MHz 3000.00 3500.00 MHz	α	23.0 30.0 33.0 14.5 20.0 35.0 35.0 30.0 15.0	26.0 32.0 35.0 22.0 25.0 36.5 37.0 39.0 24.0		dB dB dB dB dB dB dB dB



SAW Components B4143

SAW filter 1880.00 MHz

Data sheet

Characteristics

Temperature range for specification:

 T_A = -30 °C to +85 °C Z_S = 50 Ω Z_L = 50 Ω Terminating source impedance: Terminating load impedance:

		min.	typ.	max.	
			@ 25 °C		
Center frequency	f _C	_	1880.00	_	MHz
Maximum insertion attenuation 1850.00 1910.00 MHz	α_{max}	_	3.5	5.0	dB
Amplitude ripple (p-p) 1850.00 1910.00 MHz	Δα	_	2.0	3.5	dB
Input VSWR 1850.00 1910.00 MHz		_	2.0	2.2	
Output VSWR 1850.00 1910.00 MHz		_	2.0	2.2	
Attenuation	α				
10.00 1570.00 MHz 1570.00 1720.00 MHz 1930.00 1935.00 MHz		23.0 33.0 13.0	26.0 35.0 22.0	_ _	dB dB dB
1935.00 1935.00 MHz 1935.00 1990.00 MHz 2032.00 2125.00 MHz		20.0 35.0	25.0 25.0 36.5	_	dB dB
2125.00 2340.00 MHz 2340.00 3000.00 MHz		35.0 30.0	37.0 39.0	_ _	dB dB
3000.00 3500.00 MHz		15.0	24.0	_	dB

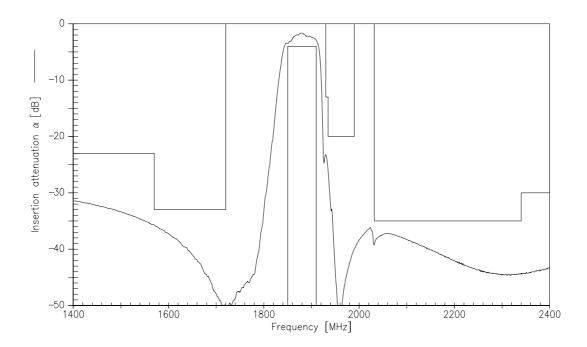
Maximum ratings

Operable temperature range	T _A	-40/+85	°C	
Storage temperature range	T_{stg}	-40/+85	°C	
DC voltage	V_{DC}	0	V	
Input power max. 18501910 MHz	P_{IN}	13	dBm	source and load impedance 50 Ω peak power of TDMA signal, duty cycle 1:3
		10	dBm	continuous wave

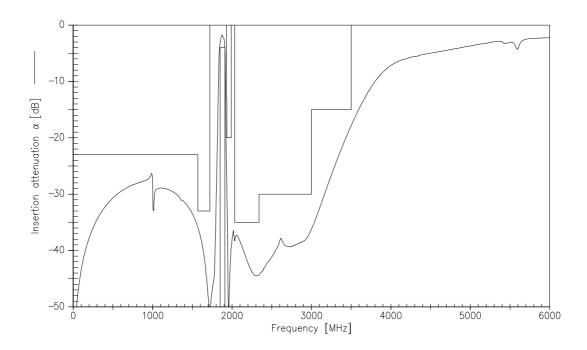


SAW Components B4143 **SAW** filter 1880.00 MHz **Data sheet**

Transfer function (25° C spec)



Transfer function (wiedeband)



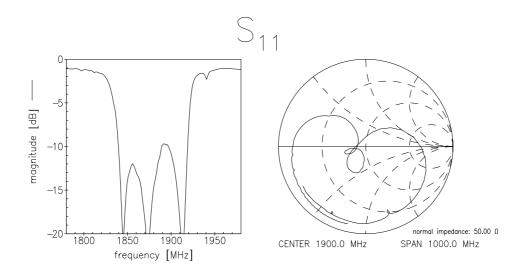


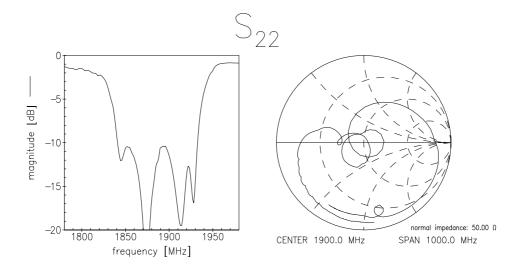
SAW Components B4143

SAW filter 1880.00 MHz

Data sheet

Reflection functions







SAW Components		B4143
SAW filter		1880.00 MHz
Data sheet	SMD	

References

Туре	B4143
Ordering code	B39192B4143U410
Marking and package	C61157-A7-A67
Packaging	F61074-V8088-Z000
Date codes	L_1126
S-parameters	B4143_SB.s2p B4143_WB.s2p
Soldering profile	S_6001
RoHS compatible	defined as compatible with the following documents: "DIRECTIVE 2002/95/EC OF THE EUROPEAN PARLIAMENT AND OF THE COUNCIL of 27 January 2003 on the restriction of the use of certain hazardous substances in electrical and electronic equipment. 2005/618/EC from April 18th, 2005, amending Directive 2002/95/EC of the European Parliament and of the Council for the purposes of establishing the maximum concentration values for certain hazardous substances in electrical and electronic equipment."

For further information please contact your local EPCOS sales office or visit our webpage at www.epcos.com .

Published by EPCOS AG Surface Acoustic Wave Components Division P.O. Box 80 17 09, 81617 Munich, GERMANY

 $\ensuremath{\texttt{©}}$ EPCOS AG 2006. This brochure replaces the previous edition.

For questions on technology, prices and delivery please contact the Sales Offices of EPCOS AG or the international Representatives.

Due to technical requirements components may contain dangerous substances. For information on the type in question please also contact one of our Sales Offices.



Important notes

The following applies to all products named in this publication:

- 1. Some parts of this publication contain statements about the suitability of our products for certain areas of application. These statements are based on our knowledge of typical requirements that are often placed on our products in the areas of application concerned. We nevertheless expressly point out that such statements cannot be regarded as binding statements about the suitability of our products for a particular customer application. As a rule, EPCOS is either unfamiliar with individual customer applications or less familiar with them than the customers themselves. For these reasons, it is always ultimately incumbent on the customer to check and decide whether an EPCOS product with the properties described in the product specification is suitable for use in a particular customer application.
- 2. We also point out that in individual cases, a malfunction of passive electronic components or failure before the end of their usual service life cannot be completely ruled out in the current state of the art, even if they are operated as specified. In customer applications requiring a very high level of operational safety and especially in customer applications in which the malfunction or failure of a passive electronic component could endanger human life or health (e.g. in accident prevention or life-saving systems), it must therefore be ensured by means of suitable design of the customer application or other action taken by the customer (e.g. installation of protective circuitry or redundancy) that no injury or damage is sustained by third parties in the event of malfunction or failure of a passive electronic component.
- 3. The warnings, cautions and product-specific notes must be observed.
- 4. In order to satisfy certain technical requirements, some of the products described in this publication may contain substances subject to restrictions in certain jurisdictions (e.g. because they are classed as "hazardous"). Useful information on this will be found in our Material Data Sheets on the Internet (www.epcos.com/material). Should you have any more detailed questions, please contact our sales offices.
- We constantly strive to improve our products. Consequently, the products described in this publication may change from time to time. The same is true of the corresponding product specifications. Please check therefore to what extent product descriptions and specifications contained in this publication are still applicable before or when you place an order. We also reserve the right to discontinue production and delivery of products. Consequently, we cannot guarantee that all products named in this publication will always be available.
- Unless otherwise agreed in individual contracts, all orders are subject to the current version of the "General Terms of Delivery for Products and Services in the Electrical Industry" published by the German Electrical and Electronics Industry Association (ZVEI).
- The trade names EPCOS, CeraDiode, CSSP, PhaseCap, PhaseMod, SIFI, SIKOREL, Silver-Cap, SIMID, SIOV, SIP5D, SIP5K, TOPcap, UltraCap, WindCap are trademarks registered or pending in Europe and in other countries. Further information will be found on the Internet at www.epcos.com/trademarks.