

This document was generated on 06/07/2010

PLEASE CHECK WWW.MOLEX.COM FOR LATEST PART INFORMATION

Part Number: 1120730001

Status: Active

Description: BradCommunications™ SST™ 1 Ethernet and 2 Serial ports PLC communications

module for Allen-Bradley ControlLogix, includes Remote Link Library feature

Documents:

<u>Drawing (PDF)</u> <u>RoHS Certificate of Compliance (PDF)</u>

General

Product Family Network Interface

Series 112073

Approvals CE, Class 1 Division 2

Communication Speed Ethernet: 10/100 Mbps, Serial: 2,400 to 115,200 bps

Type PLC Module

Physical

Channels 3

Interface Ethernet - Serial

Network Connection Type Ethernet: RJ45, Serial: D-Sub Male (9 pin)

Packaging Type Carton

Processor Freescale MCF5772

Temperature Range - Operating 0°C to +60°C

Electrical

Current - Maximum Input 5.5W

EMC EN 55022 Class B, EN 61000-3-2, EN 61000-3-3, EN

61000-6-2

Supply Voltage N/A

Material Info

Old Part Number SST-ESR2-CLX-RLL

Reference - Drawing Numbers

Sales Drawing E-112073-0001

EU RoHS
ELV and RoHS
Compliant
REACH SVHC

Not Reviewed
Halogen-Free
Status

Not Reviewed

Need more information on product environmental compliance?

Email <u>productcompliance@molex.com</u>
For a multiple part number RoHS Certificate of

China RoHS

Compliance, click here

Please visit the <u>Contact Us</u> section for any non-product compliance questions.

Search Parts in this Series

112073Series

This document was generated on 06/07/2010

PLEASE CHECK WWW.MOLEX.COM FOR LATEST PART INFORMATION



The BradCommunications™ SST communications module connects your Rockwell Automation ControlLogix® controller with up to 1 Ethernet Modbus TCP and 2 Serial Modbus networks.

03 Apr. 08 DW2007211

1 Ethernet + 2 Serial Channels

For the Allen-Bradley® ControlLogix® Controller

Features

Save money!

1 Ethernet and 2 RS232/RS485 Serial Modbus channels on a single slot - 1756 backplane compatible

Save time!

No ladder logic to write for configuration and data transfer between module and ControlLogix processor

- Boot user configuration and update firmware module through integrated USB port
- Data format: Bit, Byte, Word, Dword, Float
- RLL feature : configure and diagnose Modbus network remotely via A-B RSLinx®
- Advanced Windows configuration and diagnostics tools
- Up to 8 SST™ modules can be used in one ControlLogix rack
- Support local and remote chassis

Protocols

- Modbus TCP Client /Server
- Modbus Serial Master or Slave (RTU / ASCII)

Typical Applications

- SCADA / supervisory communication
- Integration of legacy Modbus devices
- Bridge Rockwell networks to Modbus compatible devices



BradCommunications[™]





: Nus RoHs C

Overview

The BradCommunications[™] SST[™] Ethernet / Serial module connects Rockwell Automation[®] ControlLogix[®] controllers to Modbus networks. Each module has 1 Ethernet and 2 Serial communication channels that act as independent Modbus TCP Client/Server and Modbus Master or Slave protocols to exchange data with other Modbus compatible devices.

The SST module acts as a 1756 input/output module between the Modbus network and the ControlLogix backplane. The data transfer from the SST[™] module to the ControlLogix processor supports 2 modes; a direct mode allowing mapping of Modbus data in I/O processor image (496 inputs bytes / 496 output bytes) and a messaging mode (based on CIP transaction) allowing access to Modbus data images stored in 32K registers of the SST[™] module's memory.

The SST module has a USB port on the front panel which can be used for the startup of the module when the user configuration is stored to a USB key. This can also be beneficial if a breakdown occurs, allowing a very quick startup to occur with a new SST module.

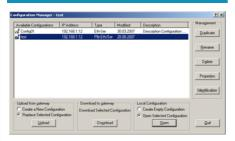
Configuration and Diagnostics

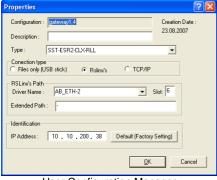
Save your time, the SST module doesn't require any ladder logic programming to be used. The configuration is created using a PC-based Windows console software connected via RLL (Remote Link Library) functionality allowing a remote access to the SST module for the configuration and the diagnostics through Rockwell network architectures (Ethernet/ControlNet/DeviceNet TM).

The SST console allows the user to define the network parameters, Modbus devices and the cyclic data exchanges. The console includes a user configuration manager offering services for download, upload, copy, and rename of user configurations. With this, a user can very easily and quickly create a new configuration to initialize and start a SST module.

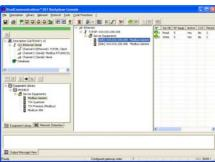
The SST console includes diagnostic tools to help with the commissioning and monitoring of the Modbus connection. These tools allow access in read and write modes to the Modbus slaves or to monitor and modify the module's internal data shared bound for a Modbus Master. Thus, the user-friendly tools are available for controlling the communication in commissioning phase (PROG mode). This same information is also available in production (RUN mode) through status words making it possible for the user to manage the execution of the control application in its ladder logic.

Diagnostic & Software Tools





- User Configuration Manager -



- Configuration Console -



- Modbus Read/Write Data Diagnostic Tool -



1 Ethernet + 2 Serial Channels



Hardware Specifications

Bus Interface	Allen-Bradley® 1756 ControlLogix® Support multiple modules in a chassis	
	Local and remote rack	
Memory	128 MB of onboard shared memory	
	8 MB of flash memory (user configuration and firmware)	
Diagnostics	4 characters display	
	3 LEDs indicator:	
	1 - health of the network (COMM)	
	2 - communication status (SYS)	
	3 - initialization complete and module is ok (OK)	
USB Port (pending)	Type A, USB 2 and 1.1 compatible	
	User configuration boot	
	Module firmware upgrade	
Current Consumption	850 mA @ 5V or 1.75 mA @ 24V	
Operating Temperature	0°C (32°F) up to +60°C (140°F)	
Storage Temperature	-40°C (-40°F) up to +85°C (185°F)	
Regulatory Approvals I/O Mapping (for ControlLogix)	CE	
	Class 1 Div 2 (pending)	
	Maximum 496 bytes input data	
	Maximum 496 bytes output data	
	Maximum 250 words status data	
	Maximum 41 bytes configuration data	
Shared Memory (for ControlLogix)	32K words and 32K bits	
	Read/Write access	
	Ladder logic based on CIP messaging	
Configuration/Diagnostics	Windows-based software tools through A-B RSLinx™ and Remote TCP	

Network Specifications

Serial Communication Port	Ethernet Communication Port
Port: 2 distinct Serial ports	Port: 1 distinct Ethernet port
Speed: 110 to 115200 bps	Speed: 10/100 Mbps, auto-negotiation
Parity: none, even, and odd	Connector: BaseT (RJ45)
Data bits: 5, 6, 7, or 8	Protocol:
Stop bits: 1 or 2	Support client/server modes
Connector: RJ45 (DB9 male supplied cable)	simultaneously
Electrical interface: RS232, RS422 and	Support TCP and UDP connection
RS485, 500V galvanic insulation	<u>Client mode</u>
Protocol:	Up to 128 Modbus server devices
<u>Master</u>	Support up to 4 simultaneous requests
RTU or ASCII Mode	Function code: 0, 1, 2, 3, 4, 15,16
Maximum slave: 127 slaves devices	Data format: Intel / Motorola
Function code: 0, 1, 2, 3, 4, 5, 6, 15, 16	<u>Server mode</u>
Data format: Intel® / Motorola®	32K words / 32K bits shared memory
<u>Slave</u>	Function Code: 0, 1, 3, 15, 16
RTU or ASCII Mode	
32K words / 32K bits shared memory	
Function Code: 0, 1, 3, 5, 6, 15, 16	

Ordering Information

Part Number	Description
SST-ESR2-CLX-RLL	BradCommunications™ SST™ 1 Ethernet and 2 Serial ports PLC communications module for Allen-Bradley ControlLogix, includes Remote Link Library feature
Also available: SST-SR4-CLX-RLL	BradCommunications™ SST™ 4 Serial ports PLC communications module for Allen-Bradley ControlLogix, includes Remote Link Library feature

More Serial and Ethernet protocols available for Altus (AL2000 series), Alstom (Alspa C80-35 & C80-75), GE Fanuc (GE90-30 & 90-70), Mitsubishi (AnA, AnU, AnS, QnA, QnAS), Omron (Sysmac C, CV and CS1), Schneider (Premium, Micro, TSX/PMX), Siemens (S7-200/300/400, S5, TI-505). Please contact us for more information.

To contact us: www.woodhead.com

Asia:

Reference Number: DW2007211 Date Published: January 2008

North America: US: + 1 800 225 7724 - Canada: +1 519 725 5136

Europe: France: +33 2 32 96 04 20 – Germany: +49 7252 94 96 0– Italy: +39 010 59 30 77 –

United: Kingdom +44 1495 356300 Shanghai, China: +86 21-5835-9885 - Tianjin, China: +86 22-23321717

Singapore: +65 6268-6868 – Yamato, Japan: +81 46-265-2428 – Nagoya, Japan: +81 52-221-5950

BradCommunications and SST are trademarks of Woodhead Industries. © 2008 Molex Incorporated.