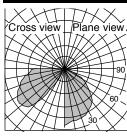


## **Photometry**



Separate updated technical specification sheets with related models and light sources with I.E.S formatted photometry are available on

www.luminis.com.

Certification Mounting

UL. Wet Location.

Max. Max. weight: 7 lbs. Installation: Mounts over a standard 4" octagonal electrical box with 3 1/2" c/c mounting holes.

For options details and specifications,

please refer to page 72 Model# Light source selection Voltage **Finish Options** 120 V Standard factory (Refer to color chart) **Accessories** prewired ☐ SWK: Surface mount Standard selection (If no voltage is specified) connection box. ■ WHT:Snow white CF (Gx24q) ☐ **BKT**: Jet black ■ BZT: Bronze Single lamp COMP. FLUO. □ NT600 ☐ **GRT**: Titanium gray □ F118 Smart ballast 120/277 ☐ **DGT**: Gun metal ☐ F126 ☐ 347 V (To specify) ☐ CHT: Champagne ☐ F132 ■ MST: Matte silver CF (Gx24q) ☐ GNT: Forest green INC. (T10) Optional colors Two lamps ☐ T60 (60W) ☐ CS: Custom color □ F218 ☐ RAL: RAL# color ☐ F226  $\perp$  (Lamps by others)

Luminaires may be altered for design improvements or discontinued without prior notice.

**LUMINIS** [ USA ] - 3555 NW 53rd Court, Fort Lauderdale, FL.33309 **LUMINIS** [ Canada ] - 87 C Brunswick D.D.O. Q.C. Canada H9B 2J5

Tel: 954 .717 .4155 Fax: 954 . 717.4157

Toll free: 888 .401 .6999

Web: www.luminis.com Sept. 2006 Rev. Feb.2007

#### General notes:

Please specify selected option as a suffix to the specified model number. ex:NT100-M100-WHT-PC1 Each model is provided with a listing of compatible options. Some options may not be compatible when used in the same luminaire. This information is indicated when it is applicable.

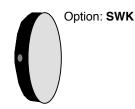
#### Square lens Diffuser.

Option: PC6




High impact acrylic lens diffuser. Max: 50W

#### Surface connection box



1 1/2" deep luminaire matching connection box for surface conduit feed. (2) 7/8" dia, K.O. @ 180 deg.

#### White translucent round diffuser.



Alternate regressed reflector.



#### Quartz lamp restrike

In line fuse Option: FS

not required.

Option: QRS

Quartz restrike standby lamp kit max.100w DC bayonet type

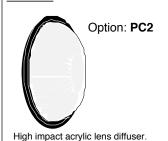
### Ceiling surface mounting






Ceiling surface mount conversion kit. Maximum wattage 2x32w compact fluorescent. (factory installed.)

## White translucent round diffuser.



White translucent oblong diffuser.



# Light photo sensor

Option: **PH1** -120V PH2 - 208/277V

Photo electric sensor. factory installed with the pole or inside fixture when pole is not required.

3 Amps. in line protection fuse, factory installed with the pole

or inside fixture when pole is

# Emergency line quartz lamp

Option: QS



Quartz lamp socket for separate emergency line. Max.100w DC bayonet type

# **Emergency battery back-up**

## EM42 / EM42S

One lamp:

26w: 450 Lmns.. 32w: 575 Lmns. 42w: 750 Lmns.

Time: 90 Mnts -120/277V / T 0° C

For 57w & 70w:

(Remote installation only) Consult factory

#### EM42 wiring EM42S wiring HOT AC ballast WHT ĝ. EM Ballast wiring diagram for 120V Pare 4 3 WHT EM factory connection. 五字 20 ballast Black/120V (Factory wired) COM Orange/277 (Cap unused lead.)

Note:

EM42 option is supplied with integral test switch and pilot light.

EM42S is supplied with additional wiring for external remotely installed test switch and pilot light.

Please refer to luminaire specification sheet option listing.

Single pole test switch (Breaking the connection)

Luminaires may be altered for design improvements or discontinued without prior notice.

Tel: 954 .717 .4155 Fax: 954 . 717 .4157 Toll free: 888 .401 .6999

Web: www.luminis.com Sept. 2006 Rev. Feb.2008