

TAI-SAW TECHNOLOGY CO., LTD.

No. 3, Industrial 2nd Rd., Ping-Chen Industrial District,
Taoyuan, 324, Taiwan, R.O.C. TEL: 886-3-4690038 FAX: 886-3-4697532

E-mail: tstsales@mail.taisaw.com Web: www.taisaw.com

Approval Sheet For Product Specification

lss	ued Date: 5/5/2006	(REV. NO.: 1)				
Product Name: SMD 5x3.2 20.000MHz TCXO							
TS	T Parts No.: TX0196	6A					
Cu	stomer Parts No. :_						
	Company:						
	Division:						
	Approved by :						
	Date:						
L							
Checked by:		CC Hsu					
Approval by:		TF Yang					
Da	te:	5/5/2006					



TAI-SAW TECHNOLOGY CO., LTD.

No. 3, Industrial 2nd Rd., Ping-Chen Industrial District, Taoyuan, 324, Taiwan, R.O.C. TEL: 886-3-4690038 FAX: 886-3-4697532

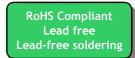
E-mail: tstsales@mail.taisaw.com Web: www.taisaw.com

SMD 5.0x3.2 20.000MHz TCXO

MODEL NO.: TX0196A REV. NO.: 1

Features:

- Miniature SMD Package
- Good Frequency Stability
- Good Phase Noise Response



Description and Applications:

Surface mount 5.0mmx3.2mmm TCXO for use in wireless communications devices

Electrical Specifications:

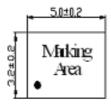
TX0196A	Specifications				
Nominal Frequency, Fo	20.00000 MHz				
Storage Temperature Range	-40°C to +85°C				
Operating Temperature Range	-40°C to +85°C				
Power Supply Voltage, Vdd	3 V				
Output Voltage with Load 10pF//10KΩ, Vout	0.8 Vp-p min				
Power Supply Current, Icc	2.0 mA max				
Frequency Tolerance	+/- 2.0 ppm max @ 25°C +/- 3°C				
Frequency Stability a. Vs. Temperature (-40~85°C) b. Vs. Load varied 10pF//10KΩ+/-10% c. Vs. Supply Voltage varied 3V+/-5%	+/- 2.5 ppm +/- 0.2 ppm +/- 0.2 ppm				
Start Up Time (90% of final RF level in Vp-p)	3.0 msec max.				
Harmonics	-5.0 dBc max				
SSB Phase Noise (@1KHz Carrier Offset)	-130 dBc/Hz max				
Marking	Laser marking				

Mechanical Dimensions (mm):

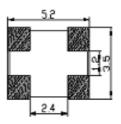
TOPVIEW

SIDEVIEW

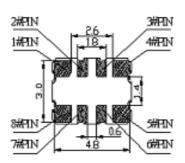
LANDPATIERN





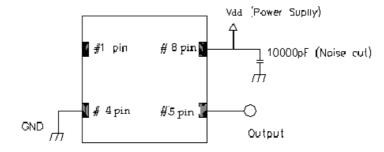


BOTTOMVIEW



PIN OUT FOR VCTCXO							
PIN	PIN CONNECT						
1	NC/GND						
2	Floating						
3	Floating						
4	GND/CASE GND						
5	Fout						
6	Floating						
7	Floating						
8	Vdd						

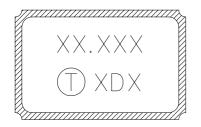
Recommended Circuit

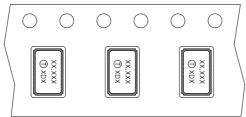


Marking:

Line 1: Customer Frequency (20.000)

Line 2: TST Logo + Crystal Product Code + Date Code





Product Code Table

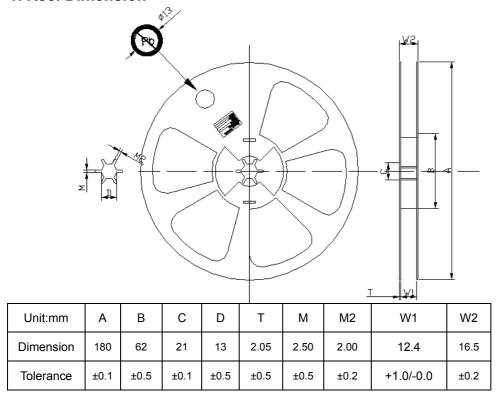
Year	2001	2002	2003	2004	
	2005	2006	2007	2008	
Product Code	×	х	<u>×</u>	<u>x</u>	

Date Code Table

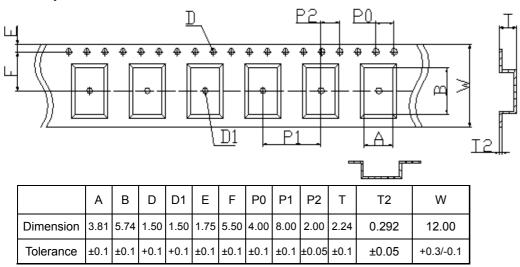
WK01	WK02	WK03	WK04	WK05	WK06	WK07	WK08	WK09	WK10	WK11	WK12	WK13
Α	В	С	D	E	F	G	Н	I	J	K	L	М
WK14	WK15	WK16	WK17	WK18	WK19	WK20	WK21	WK22	WK23	WK24	WK25	WK26
N	0	Р	Q	R	S	Т	U	V	W	Х	Υ	Z
WK27	WK28	WK29	WK30	WK31	WK32	WK33	WK34	WK35	WK36	WK37	WK38	WK39
а	b	С	d	е	f	g	h	i	j	k	- 1	m
WK40	WK41	WK42	WK43	WK44	WK45	WK46	WK47	WK48	WK49	WK50	WK51	WK52
n	0	р	q	r	s	t	u	V	w	х	у	z

Packing (mm):

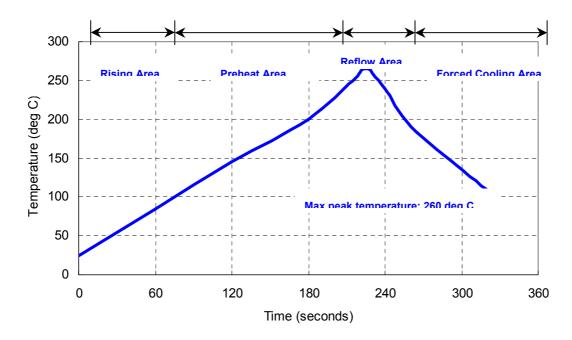
1. Reel Dimension



2. Tape Dimension



Reflow Profile:



Notes of the Usage:

- 1. Touch the solder iron at 260+/-5 deg C onto the leads for 10+/-2 sec max or touch the solder at 350+/-5 deg C onto the leads for 3+/-0.5 sec.
- 2. In the customer's reflow process, if it will remain some mechanical stress at the soldering terminals, also make some cracks on the soldering termination. Some cracks will cause open or short circuit and cause of thermal increasing or smoking. Don't make any excess mechanical stress to soldering points.
- 3. In case of giving a heavy shock to the products, it may make an open or short circuit and cause of thermal increasing and smoking. To avoid heavy shock impact applying to products is strictly required.

Notes of the Storage:

- 1. To keep products under the condition at the room temperature (-5~35 deg C) with normal humidity (45~75%). Absorption of moisture and dewdrop may make inferiority of characteristics and a short circuit.
- 2. Oxidization of terminals shall make the solderability more inferior. Dusts and corrosive gas will make a cause of the open or short circuit. Keep it in the clean place where is not in dusty and no corrosive gas.
- 3. Use the unti-static material to the storage package.
- 4. Don't put any excess weight to the TCXO in the storage process.

- 5. Don't move the product from the cold place to the hot place in the short time, otherwise it may make some dew-drop, then a short circuit may happen in case.
- 6. Storage periods should be maximum 6 months under condition of above item 1 after delivery from TST factory.
- 7. Once open the bag, there is possibility of electrical characteristics deterioration due to absorption of moisture. So, please use parts within 7 days after opening the bag.
- 8. If you have to keep parts without using after opening the bag, please put the drying agent in the bag, fold the bag and keep it in the place where temperature and humidity are controlled (nitrogen atmosphere box etc.)