

DC-AC INVERTER UNIT

PS-DA0207-01(S) (6 W DUAL OUTPUTS)

DESCRIPTION:

This low profile DC to AC Inverter is developed for dual lamps.

APPLICABLE LCD:

6.4 to 15 inches double lamp type Lamp Voltage 500 Vrms Lamp Current 2 x 6 mArms Lamp Start Up Voltage 1.300 Vrms (Vin : 12 Vdc)

FEATURES :

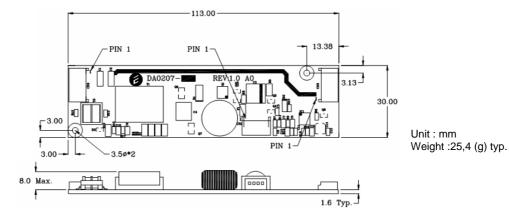
Remote ON/OFF **Dimming Function Open Lamp Detection** RoHS compliant (S)

TEMPERATURE & HUMIDITY :

Operating Temperature Range	0°C ~ +50°C
Storage Temperature Range	0°C ~ +85°C
Humidity	95 %RH max

DIMENSIONS :

LxWxH 113 x 30 x 9,6mm



Note: Please use plastic screw in case of a non-insulating mounting base!

Components

No.	Part Description	Qty.	Material	Note
1	PCB	1	UL94V-0 (FR-4 or CEM-3)	t=1mm
2	Connector CN1	1	S4B-PH-SM3-TB	JST or equal
3	Connector CN2 + CN3	2	SM02(8.0)B-BHS-1-TB	JST or equal

Input side CN1:

Pin No.	Symbols	Ratings
CN 1-1	Vin	12 Vdc
CN 1-2	Vbr	0 ~ 5 Vdc
CN 1-3	Vrmt	0 ~ 0.4 = OFF / 4.5 ~ Vin = ON
CN 1-4	GND	

Power Systems – The Power Solution W

Web:	www.Power-Systems.de
Email:	Info@Power-Systems.de

All specifications are subject to change without notice.

Output side CN2:						
Pin No.	Symbols	Ratings				
CN 2-1	Vhigh	500 Vrms (6 m Arms)				
CN 2-2	Vlow	(GND)				
Output side CN3:						
Output side	e CN3:					
Output side Pin No.	e CN3: Symbols	Ratings				
<u>'</u>		Ratings 500 Vrms (6 m Arms)				

Address: Hauptstr. 48 ; 74360 Ilsfeld-Auenstein / Germany Tel. : + 49 / 70 62 / 67 59 - 6 + 49 / 70 62 / 67 59 - 800 Fax:

(PRELIMINARY INFORMATION)





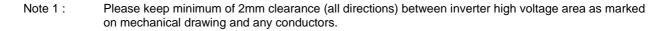


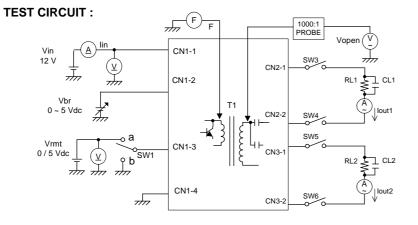
PS-DA0207-01(S) (6 W DUAL OUTPUTS)

(PRELIMINARY INFORMATION)

ELECTRICAL CHARACTERISTICS :

	Symbols	Conditions		Specification					
Parameters		Vin (V)	Vrmt (V)	Tu (℃)	Min.	Тур.	Max.	Unit	Note
Output Current	lout	12±1.2	5±0.25	0 ~ +50	5.5	6.0	6.5	m Arm s	Vbr=0 Vdc
Output Current	lout	12±0.6	5±0.25	0 ~ +50	1.1	1.6	2.1	m Arm s	Vbr=5Vdc
Input Current	lin	12±1.2	5±0.25	0 ~ +50	-	0.44	0.6	Adc	
Frequency	F	12±1.2	5±0.25	0 ~ +50	30	34	45	kHz	
Open Circuit Voltage	Vopen	11.4	5±0.25	0 ~ +50	1.100	1.300	1.500	Vrms	
No load Shutdown	Tsd	12±1.2	5±0.25	0 ~ +50	1.0	-	-	sec	without load





SW1	Operation of unit
а	Operation
b	Non operation

Power Systems – The Power Solution

Web:		www.
Email:		Info@





DC-AC INVERTER UNIT

BACKLIGHT INVERTER INSTALLATION INSTRUCTION

Precautionary Notes Regarding the Use of This Inverter

When using this product, give due consideration to the precautionary notes described below and ensure a safe design. Inappropriate use may result in electric shock, injury or fire.



• This product is subject to high voltage. Do not touch it while the power is on. Failing to do so may result in electric shock.



- This product is designed for the lighting of a Cold Cathode Fluorescent Lamp. Do not use it with any other load.
- · Store this product under the conditions defined in the specification document.
- Do not store this product in an environment where dust, dirt or corrosive gas (salt, acid, base, etc.) is present.
- This product is subject to high voltage. If there is a possibility that the user may touch the product, provide a proper indication in order to draw the user's attention.
- This product is designed for use with general electronic equipment. If it is to be used with medical equipment that directly affects human life or for the control of transportation equipment to which passengers entrust their lives, provide thorough fail-safe measures.
- Avoid using this product under high temperatures or high humidity or in an environment in which dust, dirt or any corrosive gas (salt, acid, base, etc.) is present. Also, be careful not to allow the formation of dew condensation. It may result in damage or electric shock.
- If the product does not have a built-in protective circuit (circuit breaker, fuse, etc.), it is recommended that a fuse be used at
 the input stage to prevent the generation of smoke or fire in the event of a malfunction. Even when the product has a built-in
 protective circuit (circuit breaker, fuse, etc.), the circuit may not function properly due to inappropriate operating conditions or
 power-supply capacity. It is recommended that an appropriate protective circuit (circuit breaker, fuse, etc.) be provided
 separately from the built-in circuit.
- Use the product only within the specified input voltage, output power, output voltage and operating temperature ranges. Exceeding these values may result in damage, etc. Abnormal voltage may result in damage, etc.
- Provide a measure for the preventation of surge voltage due to lighting, etc. Abnormal voltage may result in damage, etc.
- To prevent problems arising form short-circuiting of the high-voltage section, provide appropriate measures to prevent the entry of foreign substances following installation.
- This product is not designed to provide resistance to radiation.

HANDLING PRECAUTIONS

• This product uses thin wires. Observe the following precautions and handle it with care so as not to cause wire breakage. Broken wire may result in damage, etc.

Do not stack multiple products on top of one another, Do not allow the product to come in contact with tools, etc.

- Do not apply excessive stress during installation. It may cause chipping and cracking, resulting in damage, etc
- Provide a clearance of 2 mm or more between the high-voltage section of this product and the frame body on which the product is installed and also the conductor section (pattern, pad, etc.)

Power Systems – The Power Solution Web: www.Power-Systems.de

Web: www.Power-Systems.de Email: Info@Power-Systems.de






DC-AC INVERTER UNIT

Thank you very much for usually patronizing Power Systems and TDK's DC/AC inverter. Following the expansion of it's use, there are unexpected troubles that are caused by mis-use or mis-handling because the DC/AC inverter generates a high voltage of 900Vrms or more. Hereafter, the cases of the major troubles are described. Please also refer to "Notes of used" of the attached paper.

Ex.1 Multilayered PWB

Inverter was mounted the nearest to the main board because there is no surface pattern. However, dielectric breakdown happened because there was a low-voltage pattern in internal layer, and they were damaged by arc fire.



Ex.2 Foreign body

Short of high voltage area by insect (cockroach etc.) having invaded installed set in food processing plant and counter, etc. Short by adhesion of metal powder when using it by set such as NC machine tool.

Ex.3 Mechanical stress

Parts will be cracked or the wire of transformer will be broke, etc. When the mechanical stress was given at the installation on the set.

Ex.4 Storage, handling

When you store it, if the product is piled up or grabed with other inverters together at once, etc. these will be the cause of the break of transformer's wire and etc.

CABLES CONNECTION

1.) Don't extand cables.

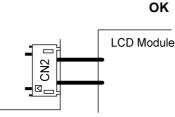
1.1.) Don't cut through nor solder them, unless you have consulted the manufacture.

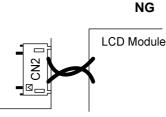
2.) Don't exchange cables.

2.1.) Polarity is very important otherwise -will be able to a short circuit.

-there might be a short circuit.(Please refer to fig.1)

Fig. 1





Power Systems – The Power Solution

Web: www.Power-Systems.de Email: Info@Power-Systems.de

Initio@Fower-Systems.de

All specifications are subject to change without notice.

Address: Hauptstr. 48 ; 74360 Ilsfeld-Auenstein / Germany Tel. : + 49 / 70 62 / 67 59 - 6 Fax: + 49 / 70 62 / 67 59 - 800 Version 2.0, 15th August 2007