

BA980 Vishay Semiconductors

RF PIN Diode

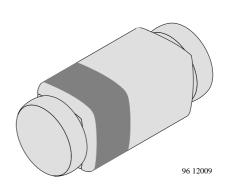
Features

• Wide frequency range 10 MHz to 1 GHz

Applications

Current controlled HF resistance in adjustable attenuators

Order Instruction



Туре	Ordering Code	Remarks		
BA980	BA980 – GS08	Tape and Reel (2.500 pcs)		
	BS980 – GS18	Tape and Reel (10.000 pcs)		

Absolute Maximum Ratings

 $T_i = 25^{\circ}C$ **Test Conditions** Symbol Parameter Туре Value Unit 30 Reverse voltage V_R V Forward current I_{F} 50 mΑ Junction temperature 125 °C Ti Storage temperature range T_{stg} -55...+125 °C

Maximum Thermal Resistance

T_i = 25°C

Parameter	Test Conditions	Symbol	Value	Unit
Junction ambient on PC board 50mmx50mmx1.6mm		R _{thJA}	500	K/W

Electrical Characteristics

 $T_i = 25^{\circ}C$

Parameter	Test Conditions	Туре	Symbol	Min	Тур	Max	Unit
Forward voltage	I _F =20mA		V _F			1	V
Reverse current	V _R =30 V		I _R			50	nA
Diode capacitance	f=100MHz, V _R =0		CD			0.5	pF
Differential forward resistance	f=100MHz, I _F =1.5mA		r _f	40		60	Ω
Reverse impedance	f=100MHz, V _R =0		Zr	5			kΩ
Minority carrier lifetime	I _F =10mA, I _R =10mA		τ		4		μs



Vishay Semiconductors

Characteristics ($T_j = 25^{\circ}C$ unless otherwise specified)

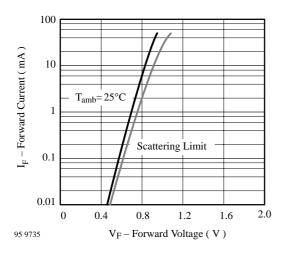
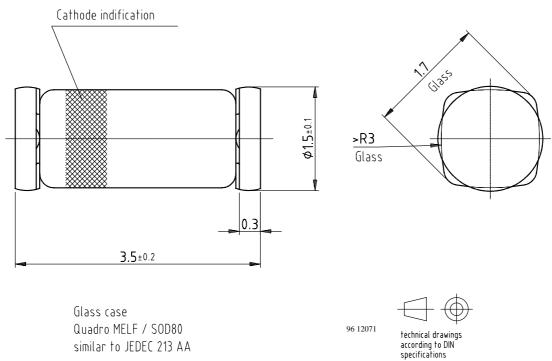


Figure 1. Forward Current vs. Forward Voltage

Dimensions in mm





Vishay Semiconductors

Ozone Depleting Substances Policy Statement

It is the policy of Vishay Semiconductor GmbH to

1. Meet all present and future national and international statutory requirements.

2. Regularly and continuously improve the performance of our products, processes, distribution and operating systems with respect to their impact on the health and safety of our employees and the public, as well as their impact on the environment.

It is particular concern to control or eliminate releases of those substances into the atmosphere which are known as ozone depleting substances (ODSs).

The Montreal Protocol (1987) and its London Amendments (1990) intend to severely restrict the use of ODSs and forbid their use within the next ten years. Various national and international initiatives are pressing for an earlier ban on these substances.

Vishay Semiconductor GmbH has been able to use its policy of continuous improvements to eliminate the use of ODSs listed in the following documents.

- 1. Annex A, B and list of transitional substances of the Montreal Protocol and the London Amendments respectively
- 2. Class I and II ozone depleting substances in the Clean Air Act Amendments of 1990 by the Environmental Protection Agency (EPA) in the USA
- 3. Council Decision 88/540/EEC and 91/690/EEC Annex A, B and C (transitional substances) respectively.

Vishay Semiconductor GmbH can certify that our semiconductors are not manufactured with ozone depleting substances and do not contain such substances.

We reserve the right to make changes to improve technical design and may do so without further notice.

Parameters can vary in different applications. All operating parameters must be validated for each customer application by the customer. Should the buyer use Vishay-Semiconductors products for any unintended or unauthorized application, the buyer shall indemnify Vishay-Semiconductors against all claims, costs, damages, and expenses, arising out of, directly or indirectly, any claim of personal damage, injury or death associated with such unintended or unauthorized use.

> Vishay Semiconductor GmbH, P.O.B. 3535, D-74025 Heilbronn, Germany Telephone: 49 (0)7131 67 2831, Fax number: 49 (0)7131 67 2423