CATV Line Amplifier 2F8722CD

RFHIC

Product Features

- GaAs Power Doubler
- Extremely Low Distortion
- Guaranteed Broadband Power Gain
- Excellent Thermal Conductivity
- Single Supply Voltage @ 24V
- Low DC Power Consumption
- Optimal Reliability

Application

- CATV Trunk Amplifier
- Optical Drive Amplifier



Description

Hybrid Power Doubler amplifier for CATV Systems up to 870MHz in frequency. This hybrid amplifier module operates with a single voltage supply of 24V (DC), and use GaAs MMIC technology.

Quick Reference Data

SYMBOL	PARAMETER	CONDITIONS	MIN.	MAX.	UNIT
G _p	Power gain	F = 45 MHz	21	23	dB
		F = 870 MHz	21.5	24	dB
I _{tot}	Total current consumption (DC)	$V_{cc} = 24V$	380	430	mA

Limiting Values

SYMBOL	PARAMETER	MIN.	MAX.	UNIT
Vi	RF Input Voltage (Single Tone)	-	+70	dBmV
V	DC Supply Over Voltage (5 minutes)		28	V
T _{stg}	Storage Temperature	-40	+100	°C
T _{mb}	Operating Mounting Base Temperature	-20	+100	°C

CATV Line Amplifier 2F8722CD

RFHIC

CHARACTERISTICS

Bandwidth 45 to 870MHz; $V_{CC} = 24V$; $T_{case} = 25$ °C; $Z_S = Z_L = 75\Omega$

SYMBOL	PARAMETER	CONDITIONS	MIN	ТҮР	MAX	UNIT
G _p	Power gain	f = 45 MHz	21	22	23	dB
		f = 870 MHz	21.5	23.0	24	dB
SL	Slope cable equivalent	f = 45 to 870 MHz	-	0.5	-	dB
FL	Flatness of frequency response	f = 45 to 870 MHz	-	-	0.5	dB
S ₁₁	Input return loss	f = 45 to 160 MHz	20.0	-	-	dB
		f = 160 to 320 MHz	18.0	-	-	dB
		f = 320 to 640 MHz	16.0	-	-	dB
		f = 640 to 870 MHz	15.0	-	-	dB
S ₂₂	Output return loss	f = 45 to 160 MHz	20.0	-	-	dB
		f = 160 to 320 MHz	18.0	-	-	dB
		f = 320 to 640 MHz	16.0	-	-	dB
		f = 640 to 870 MHz	15.0	-	-	dB
F	Noise Figure	f = 45 MHz	-	4.5	5.5	dB
		f = 550 MHz	-	4.9	5.9	dB
		f = 750 MHz	-	5.1	6.1	dB
		f = 860 MHz	-	5.3	6.3	dB
I _{tot}	Total current consumption (DC)		380	400	430	mA

DISTORTION

Bandwidth 45 to 870MHz; $V_{CC} = 24V$; $T_{case} = 25$ °C; $Z_S = Z_L = 75\Omega$

SYMBOL	PARAMETER	CONDITIONS	MIN	ТҮР	MAX	UNIT
CTB	Composite triple beat	135 channel flat; V _o =+46dBmV	-	-63	-58	dBc
XMOD	Cross modulation	135 channel flat; $V_0 = +46$ dBmV	-	-63	-58	dBc
CSO	Composite second order distortion	135 channel flat; $V_0 = +46$ dBmV	-	-65	-60	dBc

Notes;

135 Channels, NTSC frequency raster: 55.25MHz to 859.25MHz, +46dBmV flat output level.

CTB, XMOD, CSO definitions follow NCTA definition

ESD PROTECTION

Gallium Arsenide Integrated Circuits are sensitive to electrostatic discharge (ESD) and can be damaged by static electricity. Proper ESD control techniques should be used when handling these devices. Some of the precautions recommended are;

- Person at a workbench should be earthed via a wrist strap and a resistor.
- All mains-powered equipment should be connected to the mains via an earth-leakage switch.
- Equipment cases should be grounded.
- Relative humidity should be maintained between 40% and 50%.
- An ionizer is recommended.
- Keep static materials, such as plastic envelopes and plastic trays etc. away from the workbench.

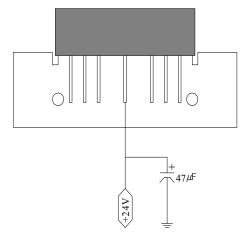
```
• Tel : 82-31-250-5011
```

```
rfsales@rfhic.com
```

- All specifications may change without notice.
- Version 1.0

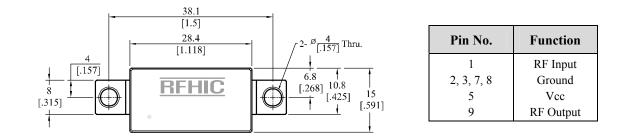


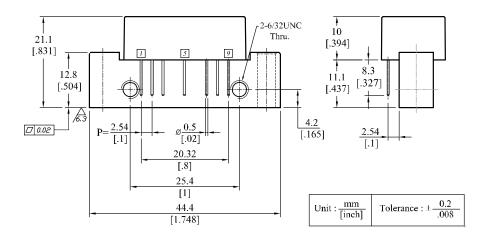
NOTES FOR CORRECT USE



- 1. On the power input port (Pin#5), 47uF/35V capacitor GND is recommended.
- 2. The heat sink of CATV Hybrids is to be mounted in direct contact with the metal case of the equipment. Heat conducting grease should be applied to the module/equipment interface and the unit tightly secured.
- 3. Put the power off before adjusting in/output matching of the system.
- 4. The unit must have a common ground with the equipment and the analyzer.
- 5. Pay close attention to the input voltage not to over power the hybrid.
- 6. The space between bottom of socket and the tip of the lead is recommended to have space of 2mm+ to protect the pin
- 7. Do not open the plastic cover to change the matching inside the hybrid. Once opened, RFHIC will not be responsible for the hybrid.

Package Dimensions (Type: SOT-115J)





RFHIC Corporation (RFHIC) reserves the right to make changes to any products herein or to discontinue any product at any time without notice. RFHIC do not assume any liability for the suitability of its products for any particular purpose, and disclaims any and all liability, including without limitation consequential or incidental damages. The product specifications herein expressed have been carefully checked and are assumed to be reliable. However, RFHIC disclaims liability for the suitability of its products for any particular purpose, and disclaims any and all liability, including without limitation consequential or incidental damages. The product specifications herein expressed have been carefully checked and are assumed to be reliable. However, RFHIC disclaims liability for they are using is current before placing purchase orders. RFHIC products are not intended for use in life support equipment or application where malfunction of the product can be expected to result in personal injury or death. Buyer uses or sells such products for any such unintended or unauthorized application, buyer shall indemnify, protect and hold RFHIC and its directors, officers, stockholders, employees, representatives and distributors harmless against any and all claims arising out of such use. RFHIC's liability under or arising out of damages, claims of whatsoever kind and nature which RFHIC products could cause shall be limited in amount to the net purchase price of the products sold to buyer by RFHIC.

• Tel : 82-31-250-5011

rfsales@rfhic.com

- All specifications may change without notice.
- Version 1.0