

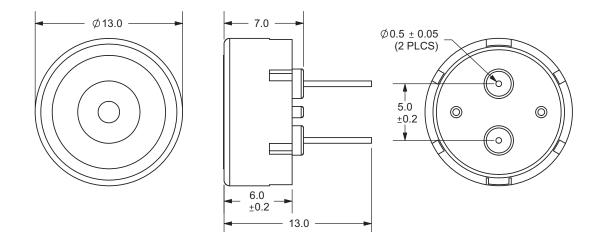
DESCRIPTION: piezo audio transducer

## SPECIFICATONS

operating voltage	30 Vp-p max.	
current consumption	9 mA max.	at 10 Vp-p, sqaure wave, 4.0 Khz
sound pressure level	84 db min.	at 10 cm/10 Vp-p, sqaure wave, 4.0 Khz
electrostatic capacity	12,000 ± 30%	at 120 Khz/1 V
operating tempurature	-20 ~ +70° C	
storage tempurature	-30 ~ +80° C	
dimensions	Ø13.0 x H6.0 mm	
weight	0.8 g max.	
material	PBT (black)	
terminal	pin type (Sn plating)	
RoHS	yes	

#### **APPEARANCE DRAWING**

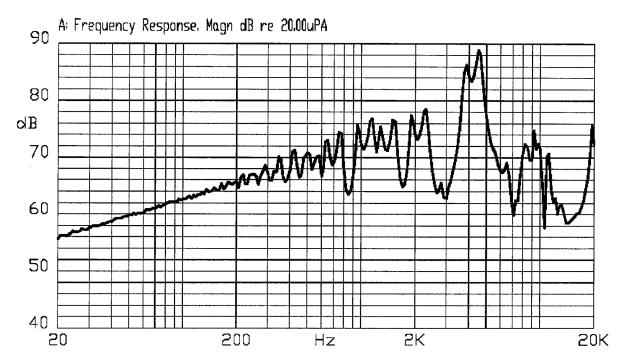
tolerance: ±0.5 units: mm



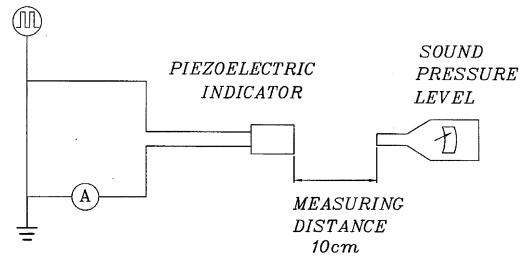


DESCRIPTION: piezo audio transducer

# FREQUENCY RESPONSE CURVE



# **MEASUREMENT METHOD**



S.P.L. Measuring Circuit Mic: RION S.P.L. meter UC30 or equivalent



**DESCRIPTION:** piezo audio transducer

# **MECHANICAL CHARACTERISTICS**

item	test condition	evaluation standard
solderability	Lead terminals are immersed in rosin for	90% min. of the lead terminals
	5 seconds and then immersed in solder bath	will be wet with solder
	of 270 $\pm$ 5°C for 3 $\pm$ 1 seconds.	(except the edge of the terminal).
soldering heat resistance	Lead terminals are immersed up to 1.5mm from	
	buzzer's body in solder bath of 300 ±5°C for	No interference in operation.
	$3 \pm 0.5$ seconds or 260 $\pm 5^{\circ}$ C for 10 $\pm 1$ seconds.	
terminal mechanical strength	For 10 seconds, the force of 9.8N (1.0kg) is	No damage or cutting off.
	applied to each terminal in axial direction.	
vibration	The buzzer shall be measured after applying	
	a vibration amplitude of 1.5 mm with 10 to	The value of oscillation
	55 Hz band of vibration frequency to each of	frequency/current consumption
	the 3 perpendicular directions for 2 hours.	should be ±10% of the initial
drop test	The part will be dropped from a height of	measurements. The SPL should
	75 cm onto a 40 mm thick wooden board 3	be within ±10dB compared with
	times in 3 axes (X, Y, Z) for a total of 9 drops.	the initial measurement.

#### **ENVIRONMENT TEST**

item	test condition	evaluation standard
high temp. test	After being placed in a chamber at +80°C for	-
	240 hours.	
low temp. test	After being placed in a chamber at -30°C for	
-	240 hours.	
humidity test	After being placed in a chamber at +40°C and	
,	90±5% relative humidity for 240 hours.	
temp. cycle test	The part shall be subjected to 5 cycles. One	The buzzer will be measured after
	cycle will consist of:	being placed at +25°C for 4
	+25°C -30°C 0.5hr 0.5hr 0.25 0.5hr 0.5hr 0.5hr 0.5hr 0.5hr 0.25 3hours	hours. The value of the oscillation frequency/current consumption should be ±10% compared to the initial measurements. The SPL should be within ±10dB compared to the initial measurements.



DESCRIPTION: piezo audio transducer

### **RELIABILITY TEST**

item	test condition	evaluation standard
operating (life test)	1. Continuous life test:	The buzzer will be measured after
	The part will be subjected to 48 hours of	being placed at +25°C for 4
	continuous operation at +55°C with rated	hours. The value of the
	voltage applied.	oscillation frequency/current
		consumption should be ±10%
	<ol><li>Intermittent life test:</li></ol>	compared to the initial
	A duty cycle of 1 minute on, 1 minutes off, a	measurements. The SPL should
	minimum of 5,000 times at room temp	be within ±10dB compared to
	$(+25 \pm 2^{\circ}C)$ with rated voltage applied.	the initial measurements.

### **TEST CONDITIONS**

standard test conditiona) tempurature:  $+5 \sim +35^{\circ}$ Cb) humidity: 45 - 85%c) pressure: 860-1060 mbarjudgement test conditiona) tempurature:  $+25 \pm 2^{\circ}$ Cb) humidity: 60 - 70%c) pressure: 860-1060 mbar



DESCRIPTION: piezo audio transducer

### PACKAGING

