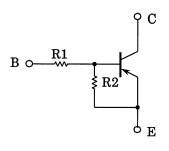
TOSHIBA Transistor Silicon PNP Epitaxial Type (PCT Process)

RN2101, RN2102, RN2103, RN2104, RN2105, RN2106

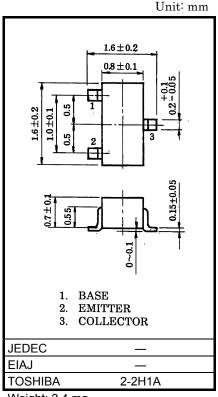
Switching, Inverter Circuit, Interface Circuit And Driver Circuit Applications

- Built-in bias resistors
- Simplified circuit design
- Fewer parts and simplified manufacturing process
- Complementary to RN1101~RN1106

Equivalent Circuit and Bias Resistor Values



Type No.	R1 (kΩ)	R2 (kΩ)
RN2101	4.7	4.7
RN2102	10	10
RN2103	22	22
RN2104	47	47
RN2105	2.2	47
RN2106	4.7	47



Weight: 2.4 mg

Absolute Maximum Ratings (Ta = 25°C)

Characteristic		Symbol	Rating	Unit	
Collector-base voltage	RN2101~2106	V_{CBO}	-50	V	
Collector-emitter voltage	1010210102100	V _{CEO}	-50	V	
Emittor haso voltago	RN2101~2104	Veno	-10	V	
Emitter-base voltage	RN2105, 2106	V _{EBO}	-5		
Collector current		IC	-100	mA	
Collector power dissipation	RN2101~2106	PC	100	mW	
Junction temperature	RN2101~2100	Tj	150	°C	
Storage temperature range		T _{stg}	-55~150	°C	

Note: Using continuously under heavy loads (e.g. the application of high temperature/current/voltage and the significant change in temperature, etc.) may cause this product to decrease in the reliability significantly even if the operating conditions (i.e. operating temperature/current/voltage, etc.) are within the absolute maximum ratings.

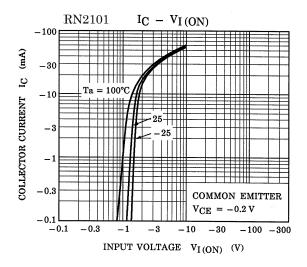
Please design the appropriate reliability upon reviewing the Toshiba Semiconductor Reliability Handbook ("Handling Precautions"/"Derating Concept and Methods") and individual reliability data (i.e. reliability test report and estimated failure rate, etc).

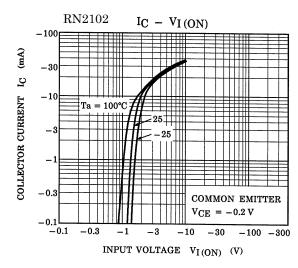


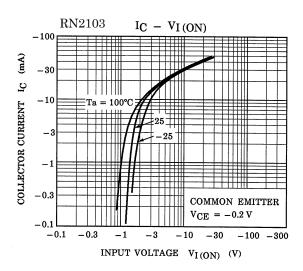
Electrical Characteristics (Ta = 25°C)

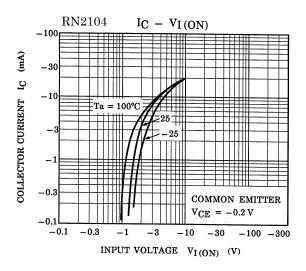
Character	ristic	Symbol	Test Circuit	Test Condition	Min	Тур.	Max	Unit
Collector cut-off	llector cut-off RN2101~2106	I _{CBO}		$V_{CB} = -50 \text{ V}, I_{E} = 0$	_	_	-100	nΛ
current	KN2101~2100	I _{CEO}		V _{CE} = -50 V, I _B = 0	_	_	-500	nA
Emitter cut-off current	RN2101			V _{EB} = -10 V, I _C = 0	-0.82	_	-1.52	mA
	RN2102	I _{EBO}			-0.38	_	-0.71	
	RN2103		_		-0.17	_	-0.33	
	RN2104				-0.082	_	-0.15	
	RN2105			V _{EB} = -5 V, I _C = 0	-0.078	_	-0.145	
	RN2106				-0.074	_	-0.138	
	RN2101				30	_	_	
	RN2102				50	_	_	
DC ourrant gain	RN2103	h		$V_{CE} = -5 V,$ $I_{C} = -10 \text{ mA}$	70	_	_	
DC current gain	RN2104	h _{FE}		I _C = -10 mA	80	_	_	
	RN2105				80	_	_	
	RN2106				80	_	_	
Collector-emitter saturation voltage	RN2101~2106	V _{CE} (sat)	_	$I_{C} = -5 \text{ mA},$ $I_{B} = -0.25 \text{ mA}$	_	-0.1	-0.3	٧
Input voltage (ON)	RN2101	V _{I (ON)} —			-1.1	_	-2.0	V
	RN2102			V _{CE} = -0.2 V, I _C = -5 mA	-1.2	_	-2.4	
	RN2103		_		-1.3	_	-3.0	
	RN2104				-1.5	_	-5.0	
	RN2105				-0.6	_	-1.1	
	RN2106				-0.7	_	-1.3	
Input voltage (OEE)	RN2101~2104	.,		V _{CE} = -5 V, I _C = -0.1 mA	-1.0	_	-1.5	V
Input voltage (OFF)	RN2105, 2106	VI (OFF)	V _{I (OFF)} —		-0.5	_	-0.8	
Transition frequency	RN2101~2106	f _T	_	V _{CE} = -10 V, I _C = -5 mA	_	200	_	MHz
Collector Output capacitance	RN2101~2106	C _{ob}	_	V _{CB} = -10 V, I _E = 0, f = 1 MHz	_	3	6	pF
Input resistor	RN2101			_	3.29	4.7	6.11	kΩ
	RN2102	R1 —			7	10	13	
	RN2103				15.4	22	28.6	
	RN2104				32.9	47	61.1	
	RN2105				1.54	2.2	2.86	
	RN2106			3.29	4.7	6.11		
Resistor ratio	RN2101~2104				0.9	1.0	1.1	
	RN2105	R1/R2	_		0.0421	0.0468	0.0515	
	RN2106				0.09	0.1	0.11	

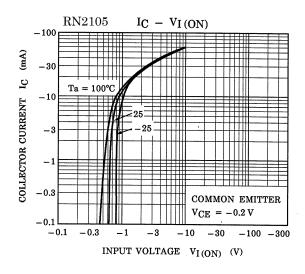
2

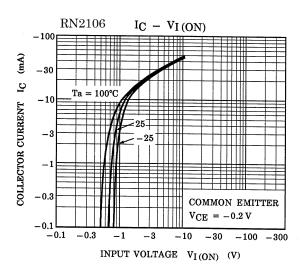


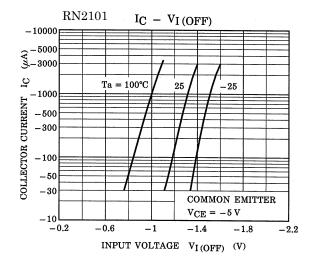


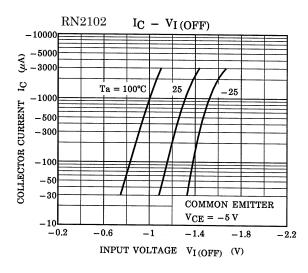


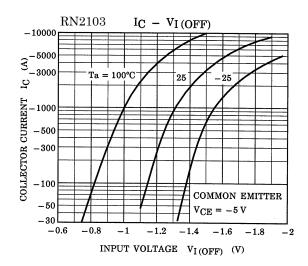


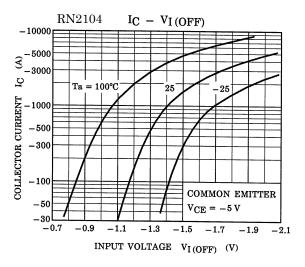


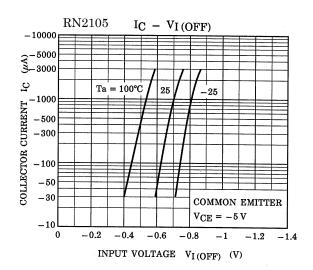


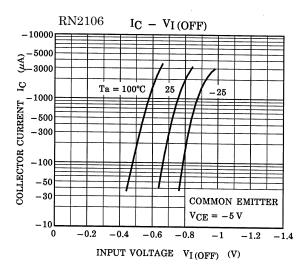


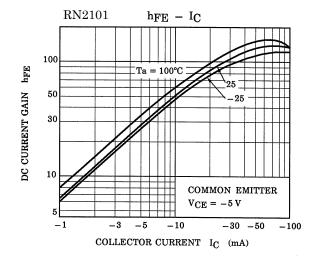


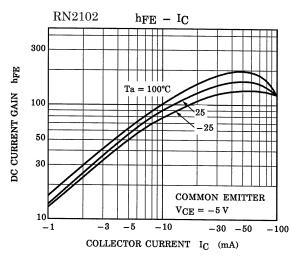


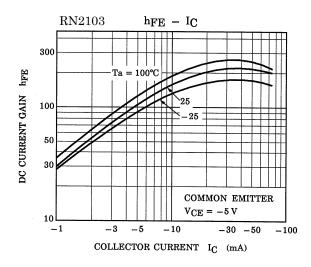


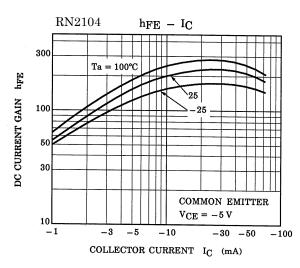


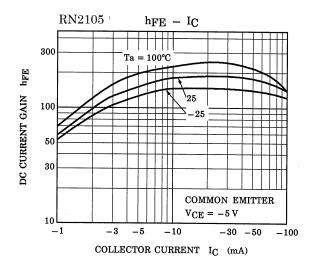


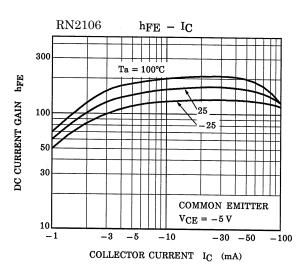


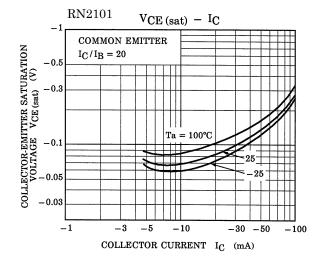


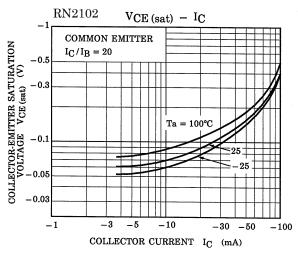


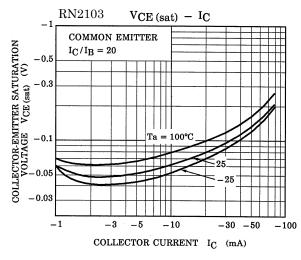


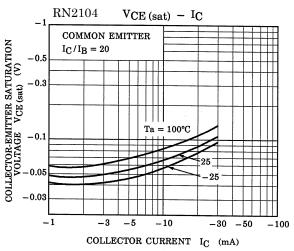


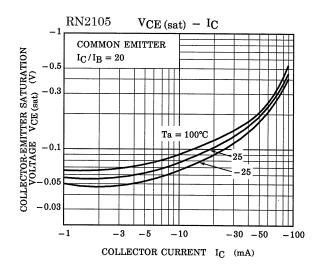


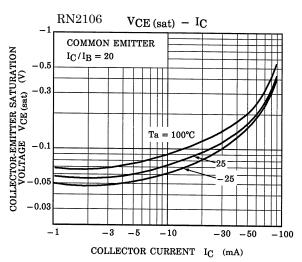












6

Type Name	Marking
RN2001	Type Name Y A
RN2102	Type Name Y B
RN2103	Type Name Y C
RN2104	Type Name Y D
RN2105	Type Name Y E
RN2106	Type Name Y F

7

RESTRICTIONS ON PRODUCT USE

20070701-EN GENERAL

- The information contained herein is subject to change without notice.
- TOSHIBA is continually working to improve the quality and reliability of its products. Nevertheless, semiconductor devices in general can malfunction or fail due to their inherent electrical sensitivity and vulnerability to physical stress. It is the responsibility of the buyer, when utilizing TOSHIBA products, to comply with the standards of safety in making a safe design for the entire system, and to avoid situations in which a malfunction or failure of such TOSHIBA products could cause loss of human life, bodily injury or damage to property.
 In developing your designs, please ensure that TOSHIBA products are used within specified operating ranges as set forth in the most recent TOSHIBA products specifications. Also, please keep in mind the precautions and conditions set forth in the "Handling Guide for Semiconductor Devices," or "TOSHIBA Semiconductor Reliability Handbook" etc.
- The TOSHIBA products listed in this document are intended for usage in general electronics applications (computer, personal equipment, office equipment, measuring equipment, industrial robotics, domestic appliances, etc.). These TOSHIBA products are neither intended nor warranted for usage in equipment that requires extraordinarily high quality and/or reliability or a malfunction or failure of which may cause loss of human life or bodily injury ("Unintended Usage"). Unintended Usage include atomic energy control instruments, airplane or spaceship instruments, transportation instruments, traffic signal instruments, combustion control instruments, medical instruments, all types of safety devices, etc.. Unintended Usage of TOSHIBA products listed in his document shall be made at the customer's own risk.
- The products described in this document shall not be used or embedded to any downstream products of which manufacture, use and/or sale are prohibited under any applicable laws and regulations.
- The information contained herein is presented only as a guide for the applications of our products. No responsibility is assumed by TOSHIBA for any infringements of patents or other rights of the third parties which may result from its use. No license is granted by implication or otherwise under any patents or other rights of TOSHIBA or the third parties.
- Please contact your sales representative for product-by-product details in this document regarding RoHS
 compatibility. Please use these products in this document in compliance with all applicable laws and regulations
 that regulate the inclusion or use of controlled substances. Toshiba assumes no liability for damage or losses
 occurring as a result of noncompliance with applicable laws and regulations.