ASDL-4671

High Performance T-1 (3mm) AlGaAs/GaAs Infrared (940nm) Lamp



Data Sheet

Description

ASDL-4671 is a high performance Infrared emitter that utilizes AlGaAs on GaAs LED technology. It is optimized for high efficiency at emission wavelength of 940nm and is designed for application that requires high radiant intensity, low forward voltage at narrow viewing angle. The emitter is encapsulated in T1 (3mm) package and is both mechanically and spectrally matched to ASDL-6620 Infrared phototransistor detector.

Features

- T-1 Package
- 940 nm Wavelength
- Narrow Viewing Angle
- Low Forward voltage
- High Efficiency at low currents
- Good Mechanical and Spectral matching to ASDL-6620 Infrared Phototransistor Detector
- Lead Free & ROHS Compliant
- Available in Tape & Reel

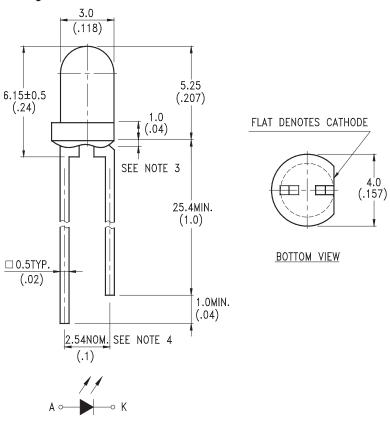
Applications

- IR Remote Control for Consumer Device
- IR Remote Control for Industrial Equipment
- Smoke Detector
- Photo-interrupters
- Reflective Applications
- Infrared Illuminator Security Camera

Ordering Information

Part Number	Lead Form	Color	Packaging	Shipping Option
ASDL-4671-C22	Straight	Clear	Tape & Reel	4000pcs
ASDL-4671-C31			Bulk	8000pcs / Carton
ASDL-4671-D22		Smoke	Tape & Reel	4000pcs
ASDL-4671-D31			Bulk	8000pcs / Carton

Package Dimensions



Notes:

- 1. All dimensions are in millimeters (inches)
- 2. Tolerance is + 0.25mm (.010") unless otherwise noted
- 3. Protruded resin under flange is 1.0mm (.039") max
- 4. Lead spacing is measured where leads emerge from package
- 5. Specifications are subject to change without notice

Absolute Maximum Ratings at 25°C

Parameter	Symbol	Min.	Max	Unit	Reference	
Peak Forward Current	I _{FPK}		1	А	300 pps	
Continuous Forward Current	I _{FDC}		60	mA		
Power Dissipation	P _{DISS}		90	mW		
Reverse Voltage	V_{R}		5	V		
Operating Temperature	T ₀	-40	85	°C		
Storage Temperature	Ts	-55	100	°C		
LED Junction Temperature	Tj		110	°C		
Lead Soldering Temperature [1.6mm (0.063") From Body]			260 °C for 5 sec			

Electrical Characteristics at 25°C

Parameter	Symbol	Min.	Тур.	Max.	Unit	Condition
Forward Voltage	V_{F}		1.2	1.6	V	$I_{FDC} = 20 \text{mA}$
Reverse Voltage	V_R	5			V	$I_R = 100uA$
Thermal Resistance, Junction to Ambient	Rθ _{JA}		350		°C/W	

Optical Characteristics at 25°C

Parameter	Symbol	Min.	Тур.	Max.	Unit	Condition
Radiant On-Axis Intensity	I _E	3.91			mW/Sr	I _{FDC} =20mA
Viewing Angle	2θ _{1/2}		20		deg	
Peak wavelength	λρΚ		940		nm	I _{FDC} = 20mA
Spectral Width	Δλ		50		nm	I _{FDC} = 20mA
Optical Rise Time	t _r		1		μs	I _{FPK} =100mA Duty Factor=50% Pulse Width=10us
Optical Fall Time	t _f		1		μς	I _{FPK} =100mA Duty Factor=50% Pulse Width=10us

Typical Electrical/Optical Characteristics Curves (T_A=25°C unless otherwise indicated)

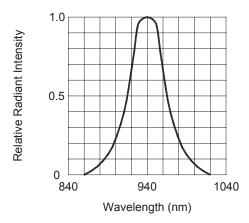


Figure 1. SPECTRAL DISTRIBUTION

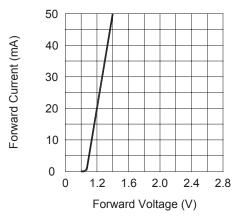


Figure 3. FORWARD CURRENT VS. FORWARD VOLTAGE

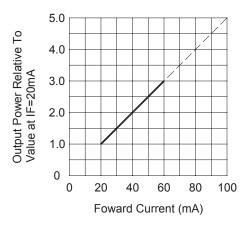


Figure 5. RELATIVE RADIANT INTENSITY VS. FORWARD CURRENT

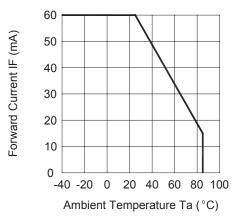


Figure 2. FORWARD CURRENT VS. AMBIENT TEMPERATURE

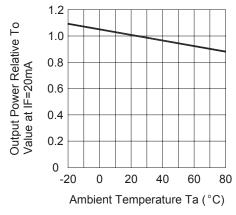


Figure 4. RELATIVE RADIANT INTENSITY VS. AMBIENT TEMPERATURE

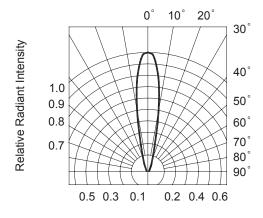


Figure 6. RADIATION DIAGRAM

For product information and a complete list of distributors, please go to our web site: **www.avagotech.com**

