



unit: mm



Description

• High current application

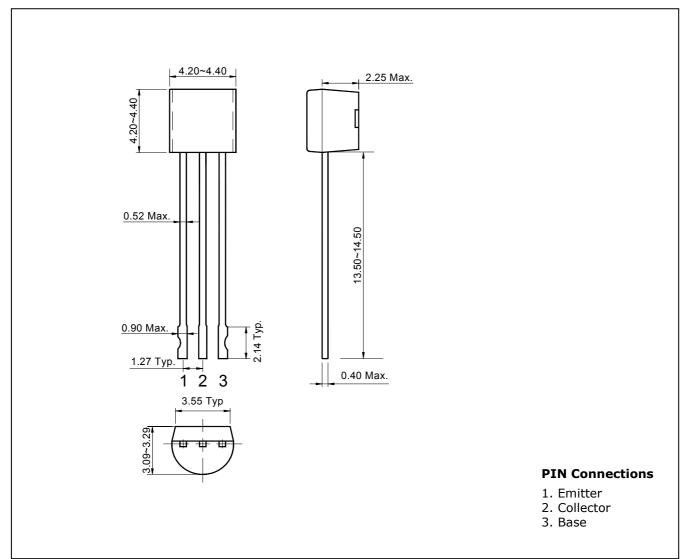
Features

- Extremely low collector saturation voltage: $V_{CE(sat)}=0.1V(Typ.)$ @ $I_C=500mA$, $I_B=50mA$
- Suitable for low voltage large current drivers
- High DC current gain and large current capability
- Low on resistance : $R_{ON}=0.6\Omega(Max.)$ @ $I_B=1mA$

Ordering Information

Type NO.	Marking	Package Code		
STC128N	STC128	TO-92N		

Outline Dimensions



KSD-T0C005-001

Absolute Maximum Ratings

Characteristic	Symbol	Rating	Unit
Collector-base voltage	V_{CBO}	20	V
Collector-emitter voltage	$V_{\sf CEO}$	15	V
Emitter-base voltage	V_{EBO}	6.5	V
Collector current	I_{C}	1	Α
Collector power dissipation	P _C	400	mW
Junction temperature	T ₁	150	°C
Storage temperature range	T_{stg}	-55~150	°C

Electrical Characteristics

Characteristic	Symbol	Test Condition	Min.	Typ.	Max.	Unit
Collector-emitter breakdown voltage	BV _{CEO}	$I_C=1$ mA, $I_B=0$	15	1	-	V
Collector cut-off current	I_{CBO}	V_{CB} =20V, I_E =0	-	ı	0.1	μΑ
Emitter cut-off current	I_{EBO}	V_{EB} =6.5V, I_{C} =0	-	ı	0.1	μΑ
DC current gain	h _{FE}	V_{CE} =1V, I_{C} =100mA	150	1	-	ı
Collector-emitter saturation voltage	$V_{\text{CE(sat)}}$	I _C =500mA, I _B =50mA	-	0.1	0.3	V
Base-emitter voltage	V_{BE}	V_{CE} =1V, I_{C} =100mA	-	0.75	1.0	٧
Transition frequency	f_T	V_{CE} =5V, I_{C} =50mA	-	260	-	MHz
Collector output capacitance	C _{ob}	V_{CB} =10V, I_E =0, f=1MHz	-	5	ı	pF
On resistance	R _{ON}	$f=1KHz$, $I_B=1mA$, $V_{IN}=0.3V$	-	0.6	-	Ω

KSD-T0C005-001 2

Electrical Characteristic Curves

Fig. 1 Pc - Ta

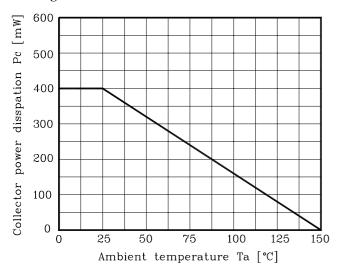


Fig. 3 h_{FE} - I_{C}

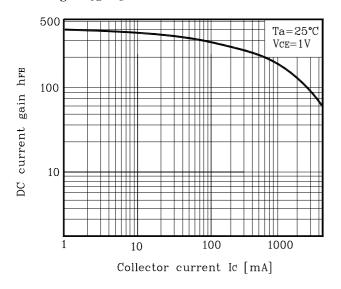


Fig. 5 $V_{\text{CE(sat)}}$ - I_{C}

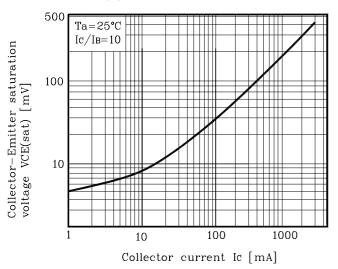


Fig. 2 C_{Ob} - V_{CB}

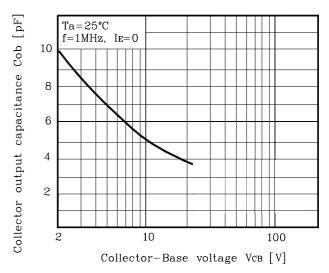
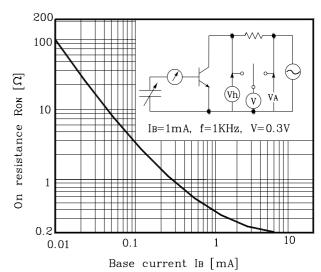


Fig. 4 R_{ON} - I_B



KSD-T0C005-001 3

The AUK Corp. products are intended for the use as components in general electronic equipment (Office and communication equipment, measuring equipment, home appliance, etc.).

Please make sure that you consult with us before you use these AUK Corp. products in equipments which require high quality and / or reliability, and in equipments which could have major impact to the welfare of human life(atomic energy control, airplane, spaceship, transportation, combustion control, all types of safety device, etc.). AUK Corp. cannot accept liability to any damage which may occur in case these AUK Corp. products were used in the mentioned equipments without prior consultation with AUK Corp..

Specifications mentioned in this publication are subject to change without notice.

KSD-T0C005-001 4