\*Customer:

# **SPECIFICATION**

ITEM	CHIP LED DEVICE
MODEL	SSC-YG104-IC1
Revision NO.	Rev0.1 (060328)

## [Contents]

- 1. Features
- 2. Absolute maximum ratings
- 3. Electro-optical characteristics
- 4. Characteristic diagram
- 5. Soldering profile
- 6. Outline dimension
- 7. Packing
- 8. Reel packing structure
- 9. Precaution for use

Drawn by	Checked by	Approved by

SSC-QP-0401-06(REV.0)



#### 1. Features

- $\square$  Package : 1.6×0.8×0.4 mm
- □ Untinted, Diffused flat mold
- □ Wavelength : 572 nm

#### 2. Absolute Maximum Ratings

(Ta=25°C)

Parameter	Symbol	Value	Unit
Falainetei	Symbol	value	Ullit
Power Dissipation	P <sub>d</sub>	69	mW
Forward Current	$I_F$	30	mA
Peak Forward Current <sup>*1</sup>	$I_{FM}$	50	mA
Reverse Voltage	V <sub>R</sub>	5	V
Operating Temperature	T <sub>opr</sub>	$-30 \sim 85$	C
Storage Temperature	T <sub>stg</sub>	-40 ~ 100	Ĵ

\*1  $~~I_{FM}$  conditions: Pulse width  $Tw{\leq}\,0.1ms$  and Duty ratio  ${\leq}\,1/10$ 

#### 3. Electro-Optical Characteristics

#### (Ta=25°C)

Parameter	Symbol	Condition	Min	Тур	Max	Unit
Forward Voltage	$\mathbf{V}_{\mathrm{F}}$	$I_F\!\!=\!\!20\text{mA}$	1.90	2.10	2.30	V
Reverse Current	I <sub>R</sub>	V <sub>R</sub> =5V	-	-	10	μA
Luminous Intensity <sup>*2</sup>	I <sub>V</sub>	$I_F = 20 \text{ mA}$	25	40	70	mcd
Wavelength	λ <sub>D</sub>	$I_F\!\!=\!\!20\text{mA}$	567	572	577	nm
Spectral Bandwidth	Δλ	$I_F = 20  \text{mA}$	-	20	-	nm
Viewing angle <sup>*3</sup>	20 <sub>1/2</sub>	$I_F = 5  \text{mA}$	-	120	-	o

\*2 The luminous intensity Iv is measured at the peak of the spatial pattern which may not be aligned with the mechanical axis of the LED package.

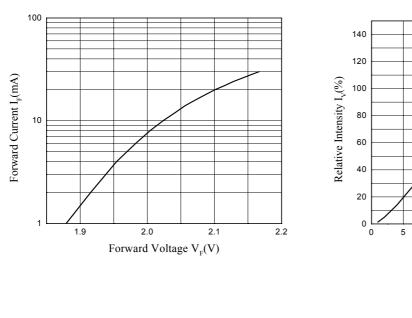
\*3  $\, \Theta_{\, 1/2} \,$  is the off-axis where the luminous intensity is 1/2 the peak intensity.

[Note] All products confirm to the listed minimum and maximum specifications for electric and optical characteristics, when operated at 20mA within the maximum ratings shown above. All measurements were made under the standardized environment of SSC. (Tolerance : Iv  $\pm 10 \ \%, \lambda_D \pm 2 \ \text{nm}, VF \pm 0.1 \ V$ )

SSC-QP-0401-06(REV.0)

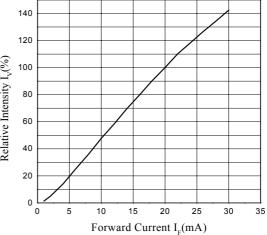
SEOUL SEMICONDUCTOR CO., LTD. 148-29 Kasan-Dong, Keumchun-Gu, Seoul, Korea TEL: 82-2-3281-6269 FAX: 82-2-858-5537 - 2/7 -

#### 4. Characteristic Diagrams



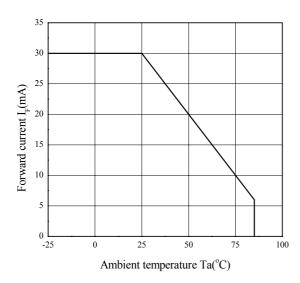
Forward Current vs Forward Voltage

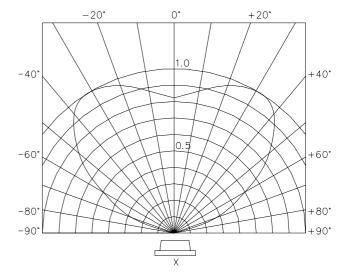
#### Luminous Intensity vs Forward Current



Forward Current Derating Curve







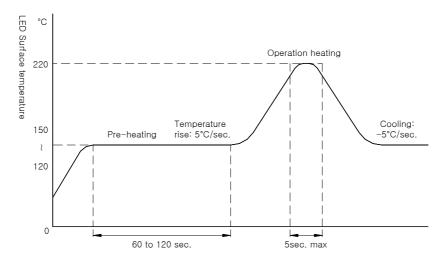
SSC-QP-0401-06(REV.0)

SEOUL SEMICONDUCTOR CO., LTD. 148-29 Kasan-Dong, Keumchun-Gu, Seoul, Korea TEL: 82-2-3281-6269 FAX: 82-2-858-5537 - 3/7 -

#### 5. Soldering Profile

(1) Reflow Soldering Conditions / Profile

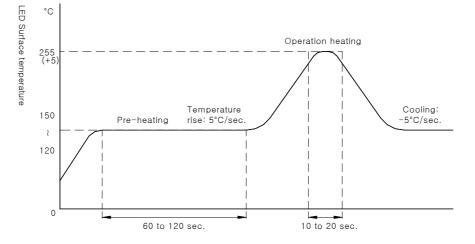
Preliminary heating to be at 150 °C max. for 2 minutes max. Soldering heat to be at 220 °C max. for 5 seconds max.



### (2) Reflow Soldering Conditions /Lead-Free Solder

Preliminary heating to be at 150 °C max. for 2 minutes max.

Soldering heat to be at 255  $^{\circ}C(+5/-0)$   $^{\circ}C$  max. for 5 seconds max.

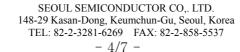


(3) Hand Soldering conditions

SSC-QP-0401-06(REV.0)

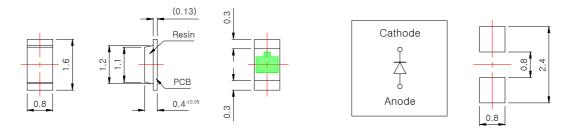
Not more than 3 seconds @MAX280°C, under Soldering iron.

[Note] In case the soldered products are reused in soldering process, we don't guarantee the products.



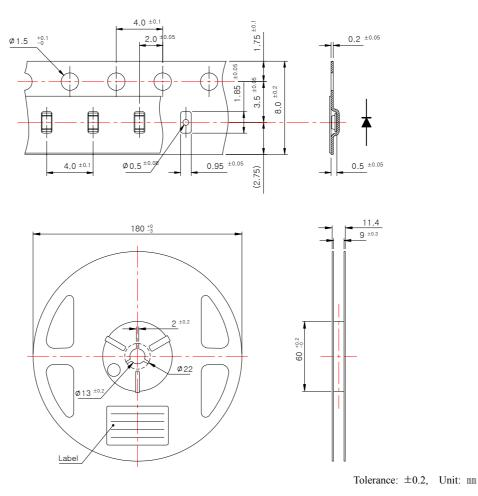
#### 6. Outline Dimension

#### Tolerance: ±0.1, Unit: mm



# 7. Packing

[Recommended Solder Pattern]



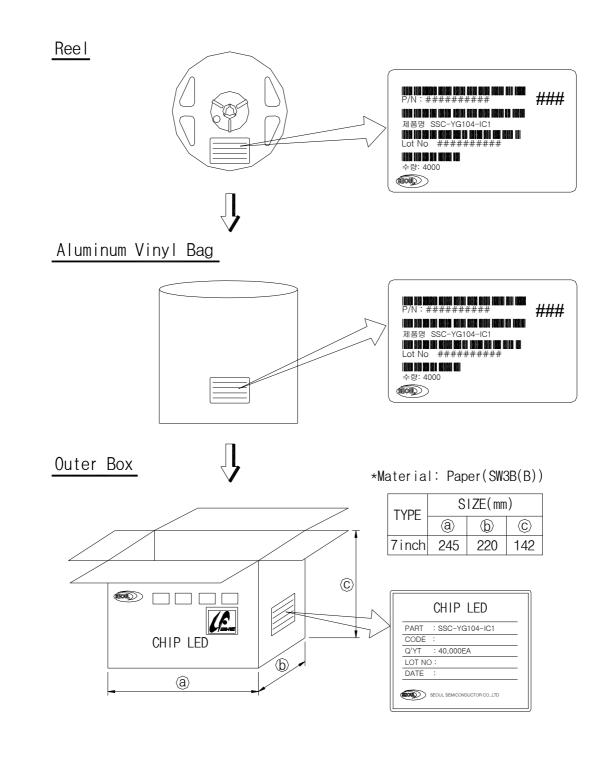
(1) Quantity : 4,000pcs/Reel

SSC-QP-0401-06(REV.0)

- (2) Cumulative Tolerance : Cumulative Tolerance/10 pitches to be  $\pm 0.2$ mm
- (3) Adhesion Strength of Cover Tape : Adhesion strength to be 0.1-0.7N when the cover tape is turned off from the carrier tape at 10° angle to be the carrier tape.
- (4) Package : P/N, Manufacturing data Code No. and quantity to be indicated on a damp proof Package.

SEOUL SEMICONDUCTOR CO., LTD.
148-29 Kasan-Dong, Keumchun-Gu, Seoul, Korea
TEL: 82-2-3281-6269 FAX: 82-2-858-5537
- 5/7 -

#### 8. Reel Packing Structure



SSC-QP-0401-06(REV.0)

#### 9. Precaution for use

#### (1) Storage

In order to avoid the absorption of moisture, it is recommended to store in the dry box (or desiccator) with a desiccant. Otherwise, to store them in the following environment is recommended.

Temperature :  $5^{\circ}C \sim 30^{\circ}C$  Humidity : 60%HR max.

(2) Attention after opened

However LED is corresponded SMD, when LED be soldered dip, interfacial separation may affect the light transmission efficiency, causing the light intensity to drop. Attention in followed.

a. After opened and mounted, the soldering shall be quickly.

b. Keeping of a fraction

Temperature :  $5 \sim 40 \,^{\circ}{\rm C}$  Humidity : less than 30%

- (3) In case of more than 1 week passed after opening or change color of indicator on desiccant components shall be dried 10-12hr. at  $60\pm5$  °C.
- (4) In case of supposed the components is humid, shall be dried dip-solder just before.
  100Hr at 80±5℃ or 12Hr at 100±5℃.
- (5) Any mechanical force or any excess vibration shall not be accepted to apply during cooling process to normal temp. after soldering.
- (6) Quick cooling shall be avoid.
- (7) Components shall not be mounted on warped direction of PCB.
- (8) Anti radioactive ray design is not considered for the products listed here in.
- (9) Gallium arsenide is used in some of the products listed in this publication. These products are dangerous if they are burned or smashed in the process of disposal. It is also dangerous to drink the liquid or inhale the gas generated by such products when chemically disposed.
- (10) This device should not be used in any type of fluid such as water, oil, organic solvent and etc. When washing is required, IPA should be used.
- (11) When the LEDs are illuminating, operating current should be decided after considering the ambient maximum temperature.
- (12) LEDs must be stored to maintain a clean atmosphere. If the LEDs are stored for 3 months or more after being shipped from SSC, a sealed container with a nitrogen atmosphere should be used for storage.
- (13) The LEDs must be soldered within seven days after opening the moisture-proof packing.
- (14) Repack unused products with anti-moisture packing, fold to close any opening and then store in a dry place.
- (15) The appearance and specifications of the product may be modified for improvement without notice.