Low Current Type (IF≦10mA) Back-fire chip LEDs(Reverse package)

SML-811 Series

	Yellow	Orange	Red		
Package Size (mm)		AlGaInP on GaAs			
	590nm	611nm	630nm		
3412 (1305) 3.4×1.24 t=1.1	SML-811WT	SML-811DT	SML-811UT		

■ Absolute Maximum Ratings (Ta=25°C)

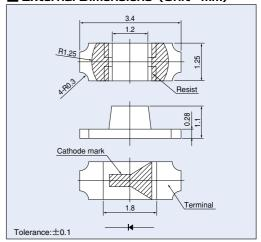
Part No.	Emitting color	Power dissipation Po (mW)	Forward current IF (mA)	Peak forward current * IFP (mA)	Reverse voltage V _R (V)	Operating temperature Topr	Stotage temperature T _{stg} (°C)
SML-811WT	Yellow						
SML-811DT	Orange	62	25	100	5	-40 to +85	-40 to +100
SML-811UT	Red						

^{*} IFP measured under duty \leq 1/ 10,pulse width \leq 0.1 ms.

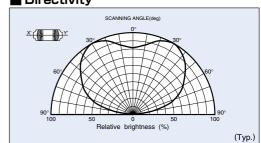
■ Electrical Optical Characteristics (Ta=25°C)

Part No.	Resin Color	Forward voltage V _F		cur	Reverse current In		Light wavelength Peak Half-wave λρ Δλ			Brightness Iv		
		Typ. (V)	lF (mA)	Max. (μA)	VR (V)	Typ. (nm)	Typ. (nm)	lF (mA)	Min. (mcd)	Typ. (mcd)	lF (mA)	
SML-811WT	Transparent Clear					590	15		9	18		
SML-811DT		1.95	10	100	5	611	16	10	11.2	22.4	10	
SML-811UT						630	18		11.2	22.4		

■ External Dimensions (Unit: mm)



Directivity

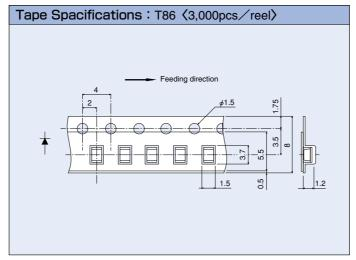


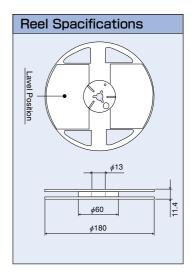
■ Recommemded Pad Layout

1.25 (Unit : mm)

The recommended thickness of the screen mask for soldering is between 100 and $200\,\mu m$. The hole size of the screen mask should be same as the recommended land pattern or smaller.

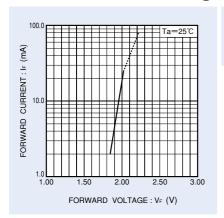
■ Packaging Spacifications (Unit:mm)





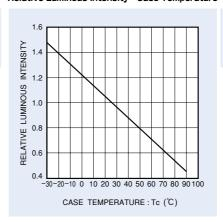
■ Electrical Characteristic Curves

Forward Current - Forward Voltage



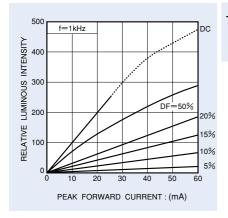
SML-811WT
SML-811DT
SML-811UT

Relative Luminous Intensity - Case Temperature



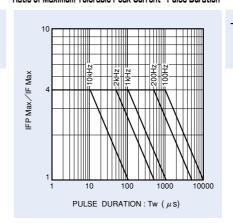
SML-811WT
SML-811DT
SML-811UT

Relative Luminous Intensity - Forward Current



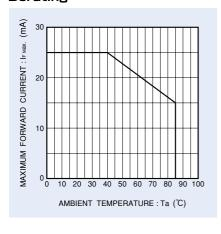
SML-811WT
SML-811DT
SML-811UT

Ratio of Maximum Tolerable Peak Current - Pulse Duration



SML-811WT
SML-811DT
SML-811UT

Derating



SML-811WT
SML-811DT
SML-811UT

Notes

- No technical content pages of this document may be reproduced in any form or transmitted by any
 means without prior permission of ROHM CO.,LTD.
- The contents described herein are subject to change without notice. The specifications for the
 product described in this document are for reference only. Upon actual use, therefore, please request
 that specifications to be separately delivered.
- Application circuit diagrams and circuit constants contained herein are shown as examples of standard use and operation. Please pay careful attention to the peripheral conditions when designing circuits and deciding upon circuit constants in the set.
- Any data, including, but not limited to application circuit diagrams information, described herein are intended only as illustrations of such devices and not as the specifications for such devices. ROHM CO.,LTD. disclaims any warranty that any use of such devices shall be free from infringement of any third party's intellectual property rights or other proprietary rights, and further, assumes no liability of whatsoever nature in the event of any such infringement, or arising from or connected with or related to the use of such devices.
- Upon the sale of any such devices, other than for buyer's right to use such devices itself, resell or
 otherwise dispose of the same, no express or implied right or license to practice or commercially
 exploit any intellectual property rights or other proprietary rights owned or controlled by
- ROHM CO., LTD. is granted to any such buyer.
- Products listed in this document are no antiradiation design.

The products listed in this document are designed to be used with ordinary electronic equipment or devices (such as audio visual equipment, office-automation equipment, communications devices, electrical appliances and electronic toys).

Should you intend to use these products with equipment or devices which require an extremely high level of reliability and the malfunction of with would directly endanger human life (such as medical instruments, transportation equipment, aerospace machinery, nuclear-reactor controllers, fuel controllers and other safety devices), please be sure to consult with our sales representative in advance.

About Export Control Order in Japan

Products described herein are the objects of controlled goods in Annex 1 (Item 16) of Export Trade Control Order in Japan.

In case of export from Japan, please confirm if it applies to "objective" criteria or an "informed" (by MITI clause) on the basis of "catch all controls for Non-Proliferation of Weapons of Mass Destruction.

