

SAW Components

SAW IF filter Satellite radio

Series/type: Ordering code:

B1717 B39121B1717H310

Date: Version: August 07, 2006 1.1

© EPCOS AG 2006. Reproduction, publication and dissemination of this data sheet, enclosures hereto and the information contained therein without EPCOS' prior express consent is prohibited.



SAW Components		B1717
SAW IF filter		115.18 MHz
Data sheet	SMD	

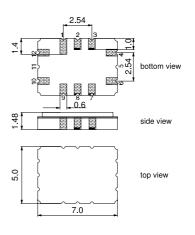
Application

- IF filter for digital radio
- Low insertion attenuation
- Constant group delay
- Balanced to balanced operation



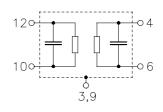
Features

- Package size 7.0 x 5.0 x 1.48 mm³
- Maximum height of 1.63 mm
- Package code QCC12C
- RoHS compatible
- Approximate weight 0.250 g
- Ceramic package for Surface Mount Technology (SMT)
- Ni, gold-plated terminals
- Electrostatic Sensitive Device (ESD)



Pin configuration

- 10 Input
- 12 Input
- 4 Output
- 6 Output
- 3,9 Case ground
- 1,2,7,8 To be grounded



Please read *cautions and warnings and important notes* at the end of this document.

August 07, 2006

2



SAW Components					B1717
SAW IF filter				11	15.18 MHz
Data sheet	=M				
Characteristics					
Operating temperature range:	т =	–40 °C to	→ +85 °C		
Terminating source impedance:	Z _S =	200Ω ar	nd matching	network	
Terminating load impedance:	Z _L =	200Ω ar	nd matching	network	
		min.	typ. @ 25 °C	max.	
Nominal frequency	f _N		115.18	_	MHz
Minimum insertion attenuation ¹⁾	$lpha_{min}$	—	14.2	15.7	dB
Amplitude ripple (p-p)	Δα				
108.9300 110.7875 MHz		_	0.3	1.3	dB
110.7875 112.6450 MHz		_	0.2	1.2	dB
112.6450 115.1550 MHz			0.3	1.2	dB
115.2050 117.7150 MHz			0.2	1.2	dB
117.7150 119.5725 MHz			0.2	1.2	dB
119.5725 121.4300 MHz		—	0.5	1.3	dB
Pass bandwidth					
$\alpha_{rel} \le 1.5 \text{ dB}$	B _{1.5dB}	—	13.3	_	MHz
$\alpha_{rel} \leq 3 \text{ dB}$	B _{3dB}	—	14.0	_	MHz
Attenuation (relative to α_{min}) Lower sidelobe	$lpha_{ m rel}$				
90.000 98.680 MHz		48.0	55.0		dB
98.680 104.680 MHz		40.0 38.0	42.0	_	dB
Upper sidelobe		00.0	12.0		
124.180 131.180 MHz		30.0	35.0	_	dB
131.180 140.000 MHz		42.0	48.0	—	dB
Group delay ripple (p-p)	Δτ				
108.9300 110.7875 MHz		_	20		ns
110.7875 112.6450 MHz			20		ns
112.6450 115.1550 MHz		_	20		ns
115.2050 117.7150 MHz		_	30	_	ns
117.7150 119.5725 MHz			30	_	ns
119.5725 121.4300 MHz		_	55	_	ns
Temperature coefficient of frequency	TC _f		-18		ppm/K

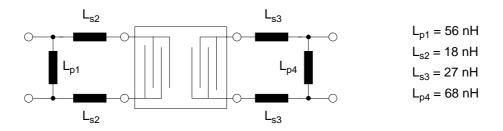
 Including losses in the matching network Inductor type TOKO LL1005FHL



SAW Components		B1717
SAW IF filter		115.18 MHz
Data sheet	SMD	

Data sheet

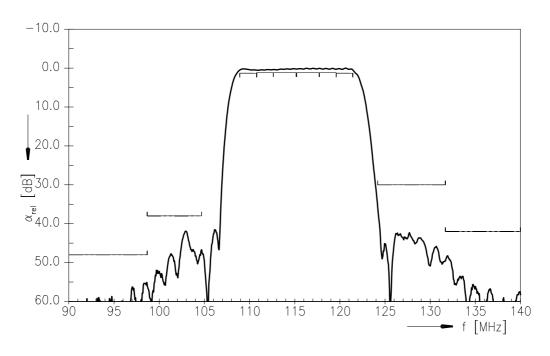
Matching network to 200 Ω (element values depend on PCB layout)



Maximum ratings

Operable temperature range	Т	-40/+85	°C
Storage temperature range	T _{stg}	-40/+85	°C
DC voltage	V _{DC}	0	V
Source power	Ps	10	dBm

Transfer function



4

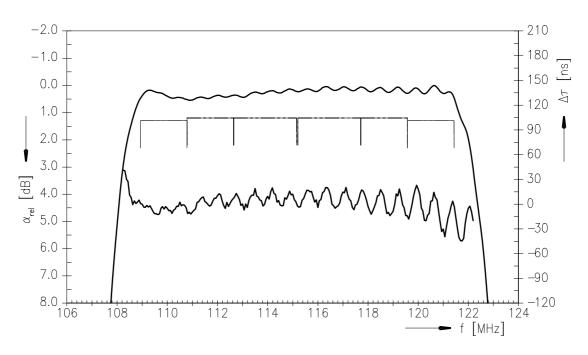
Please read *cautions and warnings and important notes* at the end of this document.

August 07, 2006

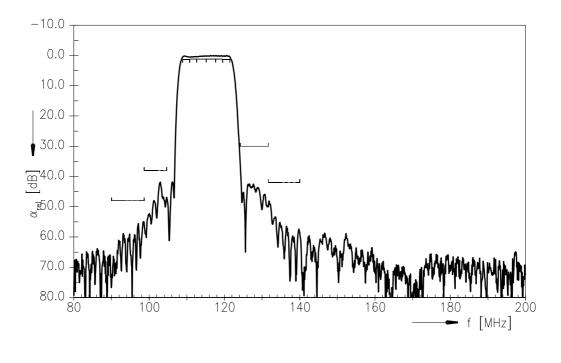




Transfer function (pass band)



Transfer function (wide band)



5

Please read *cautions and warnings and important notes* at the end of this document.

August 07, 2006



Data sheet

SAW IF filter

SMD

References

Туре	B1717
Ordering code	B39121B1717H310
Marking and package	C61157-A7-A95
Packaging	F61074-V8170-Z000
Date codes	L_1126
S-parameters	B1717_NB_UN.s4p B1717_WB_UN.s4p
Soldering profile	S_6001
RoHS compatible	defined as compatible with the following documents: "DIRECTIVE 2002/95/EC OF THE EUROPEAN PARLIAMENT AND OF THE COUNCIL of 27 January 2003 on the restriction of the use of certain hazardous substances in electrical and electronic equipment. 2005/618/EC from April 18th, 2005, amending Directive 2002/95/EC of the European Parliament and of the Council for the purposes of establishing the maxi- mum concentration values for certain hazardous substances in electrical and electronic equipment."

For further information please contact your local EPCOS sales office or visit our webpage at www.epcos.com .

Published by EPCOS AG

Surface Acoustic Wave Components Division P.O. Box 80 17 09, 81617 Munich, GERMANY

© EPCOS AG 2006. This brochure replaces the previous edition.

For questions on technology, prices and delivery please contact the Sales Offices of EPCOS AG or the international Representatives.

Due to technical requirements components may contain dangerous substances. For information on the type in question please also contact one of our Sales Offices.

6

Please read *cautions and warnings and important notes* at the end of this document.

August 07, 2006



The following applies to all products named in this publication:

- 1. Some parts of this publication contain statements about the suitability of our products for certain areas of application. These statements are based on our knowledge of typical requirements that are often placed on our products in the areas of application concerned. We nevertheless expressly point out that such statements cannot be regarded as binding statements about the suitability of our products for a particular customer application. As a rule, EPCOS is either unfamiliar with individual customer applications or less familiar with them than the customers themselves. For these reasons, it is always ultimately incumbent on the customer to check and decide whether an EPCOS product with the properties described in the product specification is suitable for use in a particular customer application.
- 2. We also point out that in individual cases, a malfunction of passive electronic components or failure before the end of their usual service life cannot be completely ruled out in the current state of the art, even if they are operated as specified. In customer applications requiring a very high level of operational safety and especially in customer applications in which the malfunction or failure of a passive electronic component could endanger human life or health (e.g. in accident prevention or life-saving systems), it must therefore be ensured by means of suitable design of the customer application or other action taken by the customer (e.g. installation of protective circuitry or redundancy) that no injury or damage is sustained by third parties in the event of malfunction or failure of a passive electronic component.
- 3. The warnings, cautions and product-specific notes must be observed.
- 4. In order to satisfy certain technical requirements, some of the products described in this publication may contain substances subject to restrictions in certain jurisdictions (e.g. because they are classed as "hazardous"). Useful information on this will be found in our Material Data Sheets on the Internet (www.epcos.com/material). Should you have any more detailed questions, please contact our sales offices.
- 5. We constantly strive to improve our products. Consequently, the products described in this publication may change from time to time. The same is true of the corresponding product specifications. Please check therefore to what extent product descriptions and specifications contained in this publication are still applicable before or when you place an order. We also reserve the right to discontinue production and delivery of products. Consequently, we cannot guarantee that all products named in this publication will always be available.
- 6. Unless otherwise agreed in individual contracts, all orders are subject to the current version of the "General Terms of Delivery for Products and Services in the Electrical Industry" published by the German Electrical and Electronics Industry Association (ZVEI).
- 7. The trade names EPCOS, CeraDiode, CSSP, PhaseCap, PhaseMod, SIFI, SIKOREL, Silver-Cap, SIMID, SIOV, SIP5D, SIP5K, TOPcap, UltraCap, WindCap are **trademarks registered or pending** in Europe and in other countries. Further information will be found on the Internet at www.epcos.com/trademarks.