

Data Sheet B3605





SAW Components B3605
Low-Loss Filter 70,00 MHz

Data Sheet

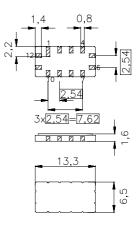
Ceramic package QCC12

Features

- High performance IF bandpass filter
- Constant group delay
- Hermetically sealed ceramic package
- Filter surface passivated

Terminals

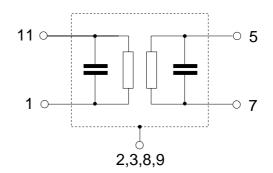
Gold plated



Dimensions in mm, approx. weight 0,4 g

Pin configuration

11	Input
1	Input - ground
5	Output
7	Output - ground
2, 3, 8, 9	Case - ground
4, 6, 10, 12	Ground



Туре	Ordering code	Marking and Package according to	Packing according to
B3605	B39700-B3605-Z510	C61157-A7-A55	F61074-V8163-Z000

Electrostatic Sensitive Device (ESD)

Maximum ratings

Operable temperature range	T	- 40/ + 85	°C	
Storage temperature range	$T_{\rm stg}$	- 40/+ 85	°C	
DC voltage	$V_{\rm DC}$	0	V	
Source power	P_{s}	10	dBm	source impedance 50 Ω



Low-Loss Filter 70,00 MHz

Data Sheet

Characteristics

Operating temperature: $T = -40 \, ^{\circ}\text{C...} \, 85 \, ^{\circ}\text{C}$

Terminating source impedance: $Z_{\rm S} = 50~\Omega$ and matching circuit(Unbalanced) Terminating load impedance: $Z_{\rm L} = 50~\Omega$ and matching circuit(Unbalanced)

Group delay aperture 80 kHz

					min.	typ.	max.	
Center frequency				$f_{\mathbb{C}}$	69,50	70,00	70,50	MHz
(Center between 6dB pc	oints)							
Insertion attenuation at f _C			α_{C}		9,6	10,8	dB	
Amplitude ripple (p-p)				Δα				
	67,00	73,00	MHz		_	0,6	1,0	dB
Phase ripple (p-p)				Δφ				
	65,50	74,50	MHz		_	15,0	18,0	۰
Pass bandwidth								
	$\alpha_{\text{rel}} \leq$	1 dB		B_{1dB}	8,1	8,3	_	MHz
	$\alpha_{\text{rel}} \leq$	3 dB		B_{3dB}	9,1	9,3	_	MHz
	$\alpha_{rel} \leq 3$	30 dB		B_{30dB}	_	12,8	13,2	MHz
Relative attenuation (re	elative to α_{C})		α_{rel}				
	50,00	62,50	MHz		43	47	_	dB
	62,50	63,00	MHz		34	38	_	dB
	77,00	77,50	MHz		28	36	_	dB
	77,50	90,00	MHz		35	41	_	dB
Group delay at $f_{\mathbb{C}}$				τ_{C}	_	1,1	_	μs
Group delay ripple (p-p)		Δτ						
	65,50	74,50	MHz		_	80	200	ns
Temperature coefficient of frequency				TC _f	_	– 87	_	ppm/K



Low-Loss Filter 70,00 MHz

Data Sheet

Characteristics

Operating temperature: $T = -40 \, ^{\circ}C.... \, 85 \, ^{\circ}C$

Terminating source impedance: $Z_{\rm S} = 50~\Omega$ and matching circuit(Balanced) Terminating load impedance: $Z_{\rm L} = 50~\Omega$ and matching circuit(Balanced)

Group delay aperture 80 kHz

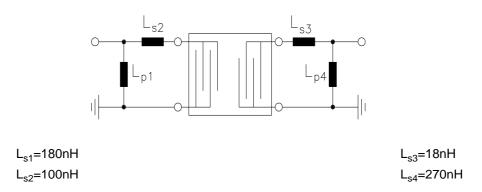
					min.	typ.	max.	
Center frequency				$f_{\mathbb{C}}$	69,50	70,00	70,50	MHz
(Center between 6dB po	oints)							
Insertion attenuation at f _C			α_{C}	_	9,8	10,8	dB	
Amplitude ripple (p-p)		Δα						
	67,00	73,00	MHz		_	0,6	1,0	dB
Phase ripple (p-p)				$\Delta \phi$				
	65,50	74,50	MHz		_	17,0	20,0	۰
Pass bandwidth								
	$\alpha_{\text{rel}} \leq$			B_{1dB}	8,1	8,3	_	MHz
	$\alpha_{rel} \leq$	3 dB		B_{3dB}	9,1	9,3	<u> </u>	MHz
	$\alpha_{rel} \leq 3$	30 dB		B _{30dB}	_	12,8	13,2	MHz
Relative attenuation (re	elative to $\alpha_{\rm C}$)		α_{rel}				
	50,00	62,50	MHz		43	45	<u> </u>	dB
	62,50	63,00	MHz		34	38	<u> </u>	dB
	77,00	77,50	MHz		26	35	<u> </u>	dB
	77,50	90,00	MHz		35	38	_	dB
Group delay at $f_{\mathbb{C}}$				τ_{C}	_	1,1	_	μs
Group delay ripple (p-p)		Δau						
	65,50	74,50	MHz			80	200	ns
Temperature coefficient of frequency			TC_{f}		– 87	_	ppm/K	



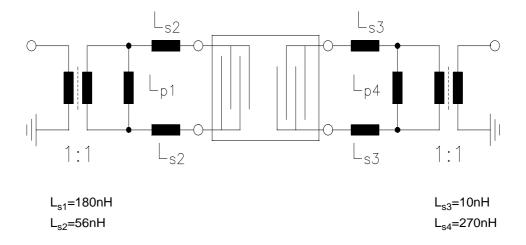
Low-Loss Filter 70,00 MHz

Data Sheet

Matching circuit: unbalanced - unbalanced



Matching circuit: balanced - balanced



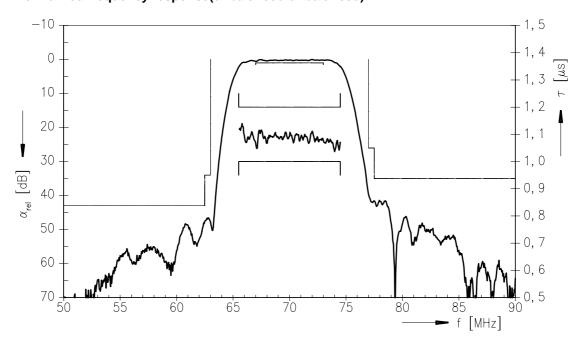
Note: Component values depend on PCB layout.



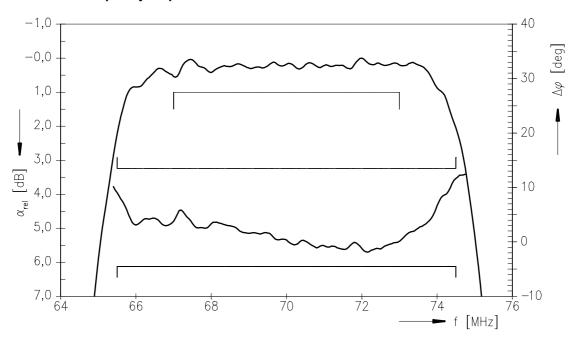
SAW Components B3605
Low-Loss Filter 70,00 MHz

Data Sheet

Normalized frequency response(unbalanced-unbalanced)



Normalized frequency response

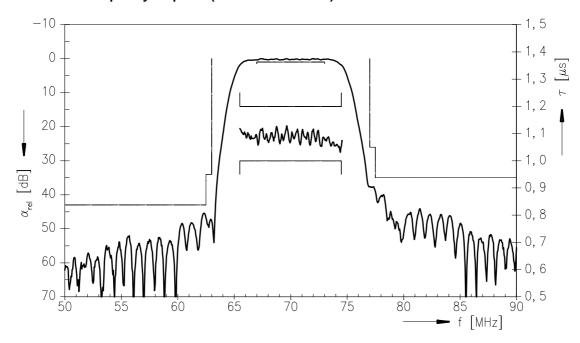




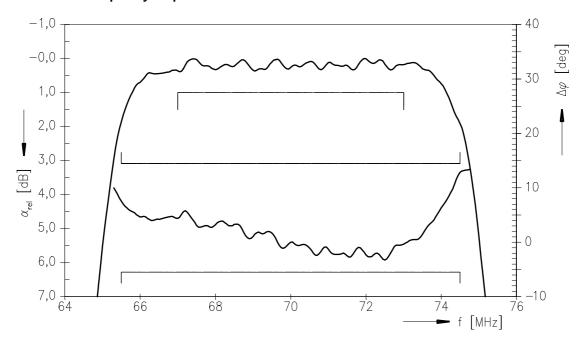
SAW Components B3605
Low-Loss Filter 70,00 MHz

Data Sheet

Normalized frequency response(balanced-balanced)



Normalized frequency response





Low-Loss Filter 70,00 MHz

Data Sheet

Attachment

- 1) For a duration < 50 ms source power may be raised to 20 dBm.
- 2) Pyroelectric pulse amplitude < 50 mV.
- 3) If external impedances are the same, input port and output port may be reversed without any changes of the performance.

Published by EPCOS AG Surface Acoustic Wave Components Division, SAW MC IS P.O. Box 80 17 09, 81617 Munich, GERMANY

© EPCOS AG 2003. Reproduction, publication and dissemination of this brochure and the information contained therein without EPCOS' prior express consent is prohibited.

Purchase orders are subject to the General Conditions for the Supply of Products and Services of the Electrical and Electronics Industry recommended by the ZVEI (German Electrical and Electronic Manufacturers' Association), unless otherwise agreed.

This brochure replaces the previous edition.

For questions on technology, prices and delivery please contact the Sales Offices of EPCOS AG or the international Representatives.

Due to technical requirements components may contain dangerous substances. For information on the type in question please also contact one of our Sales Offices.