

SVC342

Diffused Junction Type Sillicon Diode
Varactor Diode
for AM Receiver Electronic Tuning Use

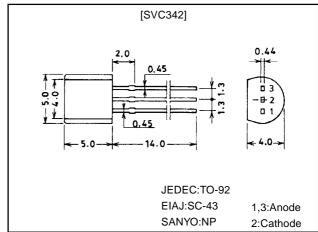
Features

- · Twin type varactor diode for low-voltage AM electronic tuning use.
- · High capacitance ratio.
- · Excellent linearity of C-V characteristic.
- · High Q.

Package Dimensions

unit:mm

1074B



Specifications

Absolute Maximum Ratings at Ta = 25°C

Parameter	Symbol	Conditions	Ratings	Unit
Reverse Voltage	٧ _R		16	V
Junction Temperature	Tj		100	°C
Storage Temperature	Tstg		-55 to +100	°C

Electrical Characteristics at Ta = 25°C

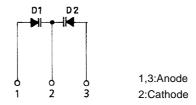
Parameter	Symbol	Conditions	Ratings			Unit
	Symbol		min	typ	max	Offic
Breakdown Voltage	V _(BR) R	I _R =10µA	16			V
Reverse Current	I _R	V _R =9V			100	nA
Interterminal Capacitance*	C _{1V}	V _R =1V, f=1MHz	423.0		503.0	pF
	C _{6V}	V _R =6V, f=1MHz	46.0		61.0	pF
	C _{9V}	V _R =9V, f=1MHz	17.5		23.5	pF
Quality Factor	Q	V _R =1V, f=1MHz	200			
Capacitance Ratio	CR	C _{1V} /C _{9V}	19.5			
Matching Tolerance	ΔC _m	(C _{max} -C _{min})/C _{min} , (Between D1 to D2) V _R =1V to 9V			0.02	

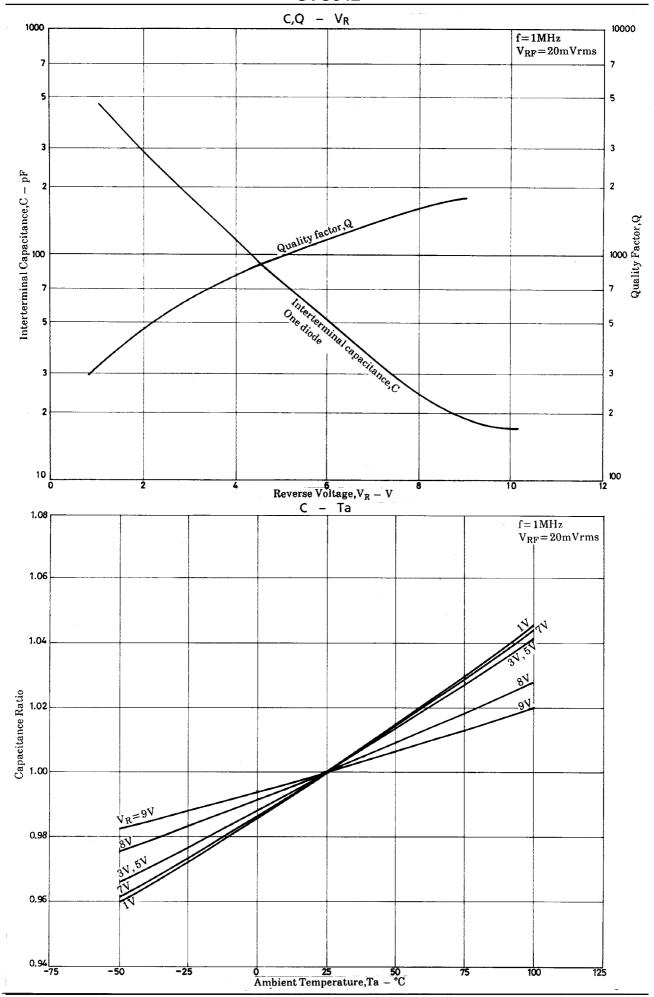
Note)*:The value of interterminal capacitance represent the average of measurements for tow elements.

Note)*:The SVC342 is classified by $C_{\mbox{\scriptsize 1V}}$ as follows:

Rank	C _{1V} (pF)
K	423.0 to 455.0
L	445.0 to 478.0
M	468.0 to 503.0

Electrical Connection





- No products described or contained herein are intended for use in surgical implants, life-support systems, aerospace equipment, nuclear power control systems, vehicles, disaster/crime-prevention equipment and the like, the failure of which may directly or indirectly cause injury, death or property loss.
- Anyone purchasing any products described or contained herein for an above-mentioned use shall:
 - ① Accept full responsibility and indemnify and defend SANYO ELECTRIC CO., LTD., its affiliates, subsidiaries and distributors and all their officers and employees, jointly and severally, against any and all claims and litigation and all damages, cost and expenses associated with such use:
 - ② Not impose any responsibilty for any fault or negligence which may be cited in any such claim or litigation on SANYO ELECTRIC CO., LTD., its affiliates, subsidiaries and distributors or any of their officers and employees jointly or severally.
- Information (including circuit diagrams and circuit parameters) herein is for example only; it is not guaranteed for volume production. SANYO believes information herein is accurate and reliable, but no guarantees are made or implied regarding its use or any infringements of intellectual property rights or other rights of third parties.

This catalog provides information as of March, 1998. Specifications and information herein are subject to change without notice.